

# **First Steps**

Admission to primary school: A guide for parents

20212022

Application Deadline

15 January 2021

Apply online at www.cambridgeshire.gov.uk/admissions

Published September 2020

# **Foreword**



Thank you for showing your interest in joining one of our Cambridgeshire primary schools.

We are lucky to have fantastic schools across our county. I know personally how hard our school and academy leaders work every day to ensure they are offering the best opportunities for development and growth.

As the Local Authority we benefit from having close relationships with our schools, and our collaborative approach ensures we are always working together to help achieve the best outcomes for our children and young people, and helping them reach their potential.

I'm pleased to be able to share this guide with you, and I hope you find it useful.

All the information you need to know about the admissions process is available in here, but you can also <u>find admissions</u> information at <u>www.cambridgeshire.gov.uk/admissions</u> on our website.

In addition to this guide, each school produces its own prospectus and provides opportunities for parents to visit and find out more about the facilities and services provided.

I wish you the best for the future.

plera Dyle-Gl.

Wendi Ogle-Welbourn

Executive Director: People and Communities for both Cambridgeshire and Peterborough Councils

# Contents

Foreword	2
Who Can Apply?	
Specific circumstances	
Children with a Statement of Special Educational Needs or Education, Health and Care	
Children in public care	5
UK service and military personnel	ַ
Before You Apply	
Which schools can I apply for?	6
Your child's home address?	6
Shared parental responsibility	7
Moving house	8
Fraudulent applications	8
Important Dates	
How to Apply	
Applications Open from 10 September 2020	10
National Closing Date – 15 January 2021	10
Choosing Your Preferences	11
Supplementary Information Forms (SIF)	11
Changing Preferences	11
Applying offline	12
Allocations of school places	
Published Admission Number (PAN)	13
Oversubscription criteria	13
How places are allocated	13
National Offer Date – 16 April 2021	
When will I know which school my child has been offered?	15
Accepting a school offer	15
Declining a school offer	15
Offer after refusal	16
If a place cannot be offered at any of my preferred schools	16
What is a Waiting list?	16
Appealing a School Place Offer	
Home to school travel assistance	
Glossary of terms	
Useful contact information	
Where can I get further information?	
Neighbouring Local Authorities	
Cambridge City Primary Schools	
Oversubscription Criteria for Community and Voluntary Controlled schools	24
East Cambridgeshire Primary Schools	
Oversubscription Criteria for Community and Voluntary Controlled schools	42
Fenland Primary Schools	
Oversubscription Criteria for Community and Voluntary Controlled schools	57
Huntingdonshire Primary Schools	
South Cambridgeshire Primary Schools	
Oversubscription Criteria for Community and Voluntary Controlled schools  Alternative formats	113 <b>13</b> 6
AILEFFIALIVE FORMALS	

# Who Can Apply?

Parents and carers of children living in Cambridgeshire applying for a Reception place at a primary/infant school, Year 3 of a junior school or a Year 5 place at a middle school for September 2021.

We co-ordinate the admissions to all maintained (state) schools and academies in the county and aim to make the process fair and transparent for all.

- It is our policy to admit children to the year group appropriate to their date of birth. In exceptional circumstances, your child may be able to start school a year earlier or later than would normally be the case. For further information please contact the Admissions Team.
- If your child lives outside Cambridgeshire, please contact their home local authority for details on how to apply. <u>Check your home local authority at https://www.gov.uk/find-local-council can help identify home local authorities</u>
- Cambridgeshire residents who wish to apply for schools outside Cambridgeshire must still make
  their application through the Cambridgeshire admissions process. We will work with the other
  Local Authority to ensure that your application is considered alongside those who live within
  that authority.
- A child coming from an educational system abroad, or who does not speak English as their
  first language, will not normally be considered as an exceptional circumstance. Support is
  available in all our schools within the correct year group for these children.

If you are moving from overseas and will be resident in Cambridgeshire for 6 teaching weeks or longer your child may be eligible for a primary school place.

If you are in any doubt, please email <a href="mailto:admissions@cambridgeshire.gov.uk">admissions@cambridgeshire.gov.uk</a> before submitting your application

# **Specific circumstances**

# Children with a Statement of Special Educational Needs or Education, Health and Care Plan

If your child has a Statement of Special Educational Needs or an Education, Health and Care Plan, you should not make your application directly to the Admissions Team.

You will receive information from your child's SEN Casework Officer regarding the specific application process for your child. If you have any queries, please contact the Statutory Assessment Team (S.A.T) who will be able to advise you further.

#### Statutory Assessment Team (S.A.T)

Telephone: 01480 372600 @ start@cambridgeshire.gov.uk

## Children in public care

If you are the foster carer of a child who is currently in public care, also known as Children in Care (CiC) the application should be completed in cooperation with, and countersigned by, the child's assigned social worker. Applications made on behalf of children in public care that are not signed by a social worker will not be processed until such time as a social worker's signature is received.

If you are applying for a child who was previously in care and has since been adopted or is now under a special guardianship or residency order (now known as a child arrangement order) they will be given higher priority within every Cambridgeshire school's criteria. Ideally you should provide the contact details of the social worker who was assigned to your child's case.

However, it is your responsibility to provide evidence to support this request in the form of:

- Adoption certificates / orders that reference section 12 of the Adoption Act;
- Adoption certificates / orders that reference Section 46 of the Children's Act;
- Any Child Arrangement Order;
- An Special Guardianship Order that mentions Section 14A;
- Any residence order issued prior to 22 April 2014;
- Written confirmation from an involved council employee (ideally the assigned Social Worker);

You will need to make specific mention of this on your application, as Cambridgeshire County Council Admissions Team do not have access to public care records.

#### **UK service and military personnel**

If you currently serve or have served in the UK Armed forces of the Crown we will accept your application together with a letter or equivalent from the MOD or a Posting Order as proof of address for your child's application, and will comply with the provisions of paragraph 2.18 of the School Admissions Code. If you do not have evidence of a residential address before the closing date of the 15 January 2021 we will use the base address. If you then receive notification or confirmation of your actual residential address please forward this to us <a href="mailto:admissionsapplications@cambridgeshire.gov.uk">admissionsapplications@cambridgeshire.gov.uk</a>.

Please clearly indicate on your application that you are serving personnel.

# **Before You Apply**

## Which schools can I apply for?

You can apply for a place at any maintained or academy (i.e. non-fee paying) mainstream school on your home authority's online system or paper application form, as long you are applying for the school's natural year of entry.

If you live near the county boundary, you may wish to consider applying for schools in neighbouring authority areas. You will still need to make your application through Cambridgeshire County Council.

If you are submitting preferences for schools outside of the area covered by Cambridgeshire County Council, it is essential that you also contact the Local Authority who maintains the school you are applying for, to check their closing date, supplementary information form and identification document requirements.

If you submit invalid preferences, such as an independent school or a school where the year group you are applying for is not the natural year of entry, these preferences will be discarded and you may not be offered the opportunity to name other schools in their place.

A list of Cambridgeshire schools is provided in the directory section of this guide. Find out more about finding and choosing the right school and <a href="https://www.cambridgeshire.gov.uk/residents/children-and-families/schools-learning/apply-for-a-school-place/catchment-areas">https://www.cambridgeshire.gov.uk/residents/children-and-families/schools-learning/apply-for-a-school-place/catchment-areas</a>

It is strongly recommended that you use all three preferences, and that you name your catchment school as one of these. Your catchment school is the most likely to be able to offer your child a place. Most people who are not offered a place at one of their preferences, did not put their catchment school.

#### Your child's home address?

It is very important that the address you give on your child's application will be your child's permanent or main residence at the time school places are allocated on **16 April 2021**. Unless you are applying based on a future house move that you have made the Admissions Team aware of, and for which you have provided sufficient supporting evidence, this should also be the address where your child will be residing when they start school in September 2021.

We will verify your child's home address by checking the information held by your child's current (Cambridgeshire maintained) school or request that you provide proof of your home address. We recommend you contact your school prior to submitting your application to ensure they have the correct address for your child. If the information they hold is out of date your application may be considered from the wrong address, potentially damaging your chances of being offered a place at your preferred school.

If your child does not currently attend a Cambridgeshire Early Years Setting, academy, foundation or voluntary aided school it is your responsibility to provide sufficient proof of your address in Cambridgeshire.

Proof of address provided **must** be in the name of the person making the application. This proof may be requested at any point during the admissions process, including after your application has been submitted, and may include one or more of the following documents:

• A copy of your Council tax bill for the current year

Documents below must be dated within 3 calendar months of your application being received:

- A copy of a rental agreement for a minimum of six school weeks signed and dated by <u>both</u> the tenant and the landlord
- A letter from your solicitor confirming exchange of contracts on your new property you are purchasing stating a full postal address. Preferably with a completion date
- If you are moving in with a friend or relative we will need a letter from the friend/relative confirming that you are coming to stay with them (mentioning you all by full name) and we will also need to see a recent utility bill for the friend/relative dated within the last three months
- A copy of the notice to quit (if returning to a property you own, that is currently tenanted).

It is important that you provide this proof as quickly as possible. If it is not received <u>before</u> **31 January 2021**, your child's application will **not** be considered until the second round of allocations, offers for which will be made on **18 May 2021**. If we do not receive proof of your address your child's application will <u>not</u> be processed and no school offer will be made.

It is also important to note that while Cambridgeshire County Council accepts additional information documents such as proof of a new address that are received before 31 January 2021, we cannot guarantee that other Local Authorities will honour this deadline. The date for all Local Authorities to exchange data on residents who have ranked out of county schools as a preference is set for 15 February 2021. Therefore, all applicants who name a school in another Local Authority as one of their preferences must have all requested additional documents submitted to the Admissions Team before 31 January 2021.

## **Shared parental responsibility**

Where more than one adult shares parental responsibility, and live at different addresses, it is important that agreement be reached, prior to making the application, on which schools to apply for.

If different applications are received, or the Admissions Team is made aware of a dispute between two parents, all applications will be placed on hold and will **not** be processed until such time that:

- one joint application is made, signed by all parties; or
- written agreement is provided from both parents; or
- a court order is obtained confirming which parents' application carries precedence;

If your child lives at more than one address:

- their main residence will be where they spend the majority of their school nights (Sunday to Thursday)
- if they divide their time equally between two addresses further evidence will be required to identify the child's home

Please ensure that only one joint application is submitted by 15 January 2021. If multiple applications are received you risk your child not being considered for a school place or an offered place being withdrawn.

## **Moving house**

If you move address at any point during the admissions process, either within Cambridgeshire or into Cambridgeshire, it is **your** responsibility to immediately inform the Admission Team, in writing, of this change and provide proof of your new address. Failure to do this may invalidate your child's application.

If you wish for the school offer to be based on a future house move (to take place by September 2021), you will need to submit your application form by 15 January 2021, noting the move on your form, and provide proof of the new address before **31 January 2021** in order for it to be considered.

If your proof of address is not / cannot be provided before **31 January 2021**, your child's school allocation will be based on the address currently held on record, if your child currently attends a Cambridgeshire academy, foundation or voluntary aided school.

If you are moving from overseas or your child does not currently attend a Cambridgeshire academy, foundation or voluntary aided school, and you do not provide your proof of address before **31 January 2021**, your application will <u>not</u> be processed until the satisfactory proof is received, which means that you will not receive an offer of a school place on 16 April 2021.

#### Fraudulent applications

Regrettably, on occasion some parents have given false information about their home address to get a place at a particular school. This practice is not acceptable and can deny a place to a child with a more genuine claim. Cambridgeshire County Council expects all applications to be made in good faith, giving correct information. All claims of fraudulent applications are taken seriously, and investigated until resolved to the satisfaction of the Admissions Team. Any school place obtained by the use of incorrect or fraudulent details will be withdrawn.

# **Important Dates**

## 10 September 2020

Apply online from this date

# 16 April 2021

#### NATIONAL OFFER DATE

Letters posted 2<sup>nd</sup> class to parents / carers

Those who applied online will be able to log in to the Citizen Portal to view their offer. They will also receive email notifications if they did not opt-out.

## April 2021

Places declined by parents are reallocated to children currently waiting on school waiting lists

Re-allocations will be made as and when notifications are received, up until 2 May 2021

#### 18 May 2021 Onwards

Applications received after 2 May 2021 will not be considered until the second round of allocations have been issued. These will be dealt with in order of the date they are received.

## 15 January 2021

#### NATIONAL CLOSING DATE

Applications must be received by this date.

Applications received after 15
January 2021 will not be considered until the second round of allocations.

## 14 May 2021

#### **Appeal Request Deadline**

Parents submit appeal forms to ensure appeal is heard by 16 July 2021

## 16 January to 2 May 2021

Applications to be received in order to be processed in the second round of allocations

## 18 May 2021

Second round offer date
Letters are posted 2<sup>nd</sup> class to
parents / carers whose
applications were received
between 16 January and 2 May
2021

#### June 2021 Onwards

Primary school appeals take place

# **How to Apply**

#### **Applications Open from 10 September 2020**

It is quickest to apply online through our website www.cambridgeshire.gov.uk/admissions.

- List the schools of your choice in order of preference.
- If you have more than one child going through the process at the same time, you must make a separate application for each child. Please ensure that you make reference to each child on all application forms. We will try to ensure that these children are offered places together.
- o You will receive an email confirmation that your application has been received.
- Available 24 hours a day, 7 days a week until the national closing date
- You can log in and view your child's school offer on 16 April 2021. This will also be sent by email, on the day, to those who request it when applying online.
- o You can change the details on your application up until midnight on the closing date.
- o The system has a series of security procedures which keeps the information provided safe.
- There is no risk that your application will get lost in the post.
- Please ensure that you have read the Terms and Conditions before submitting your application.

In 2020 we received over 577 late Primary school applications.

As a result, many of these applicants missed out on a place at their preferred school(s).

## National Closing Date – 15 January 2021

All applications must be received by this date. Applications received after the 15 January 2021 will not be considered until the second round of allocations (late applications).

- All online applications must be submitted before midnight on 15 January 2021. Any applications begun but left un-submitted will <u>not</u> be considered.
- If you re-visit your application at any time you <u>must</u> ensure that it is re-submitted, otherwise the application cannot be processed. It is your responsibility to ensure your application status is "submitted" before midnight on 15 January 2021.

If you do **not** complete an application form, or your application is received after the 15 January 2021 your child will **not** receive a school offer on **16 April 2021**.

If you realise that you have forgotten to make an application, it is important you complete one as soon as possible. After 15 January 2021 you will need to complete a printed form, as the online application facility on the Citizen Portal will no longer be available.

Late applications will not be processed until the second round of allocations. Many of the more popular schools may be full, and you are much less likely to be offered a place at your preferred school.

You can make your application for a primary school place via our website; <a href="https://www.cambridgeshire.gov.uk/admissions">www.cambridgeshire.gov.uk/admissions</a>

## **Choosing Your Preferences**

In Cambridgeshire, you can **apply for three schools** in order of preference. If you only apply to one school, you will only be considered for that school. You may then be allocated a school that is not one of your preferences, that is further from your home address and to which you would not be entitled to travel assistance should your preference be unsuccessful.

- Schools do not know the order in which you have ranked them on your application form, or which
  other schools you have applied for. That information is confidential prior to the allocation of
  places. You should place the schools in the order you would like your child to attend.
- You are allowed only three active preferences at any one time, even if you are applying for schools within another Local Authority that allows you to express more than three preferences.

Naming a single school will not increase your chances of being offered a place there.

## **Supplementary Information Forms (SIF)**

Some schools require the completion of a **Supplementary Information Form (SIF)**. This is used to help the Governing Body / Trust to consider your application fully, in accordance with the school's oversubscription criteria.

If you wish your child to be considered under the school's religious criteria, you **must** complete a SIF, (available either on our website or from the school) and return it to the **school** directly before the closing date of **15 January 2021.** 

If you do not complete and return the required SIF by the closing date, your child will not be considered under the schools' religious criteria.

#### **Changing Preferences**

You may change your preference(s), prior to the closing date, either by editing and re-submitting your online application, or by completing a new paper application form.

In all cases these changes must be made by the closing date of 15 January 2021.

You cannot amend your preferences after the closing date unless there are genuine reasons for doing so, e.g. a recent house move. You will be required to provide evidence of the change in circumstances when submitting the request and they will only be considered where a complete application has been received by the national closing date of 15 January 2021.

Any requests to change already submitted preferences received from **1 February 2021** onwards, regardless of the circumstances, will not be considered until the second round of school place allocations on 18 May 2021.

Any request to change the oversubscription criterion your child's application qualifies or received from **16 January 2021** will not be actioned until after the national offer date 16 April 2021.

Only one application will be processed per child at any given time. This means that any new application received will replace your previous application and cancel any previous offer made.

This means that you must include any schools from your latest application above your new preferences on your second or subsequent application if you would like them to remain as active preferences. When you make a new application, you will be agreeing to the following:

- That you will no longer have the right to appeal against a refusal for a school that is not included on your most recent application.
- That your child's name will be removed from any waiting list for a school that is not named on your latest application.

## **Applying offline**

You can also apply on paper, and return this to your child's current school, or admissions team. Please call us on 0345 045 1370 for a form.

You will not be able to receive your offer by email and you will have to wait until your offer is received in the post. If we need to contact you, this will be done by post. This may slow down your application.

We recommend that all paper application forms are posted by "signed-for" recorded delivery, and that you retain your proof of postage. We accept no responsibility, and will make no exceptions, for applications that do not reach us and are not posted by this method.

- You can include a stamped, self-addressed envelope with your application form, so we can post you a confirmation slip when it has been received.
- You can also hand the application in to your child's current school, for them to scan and email to us. If you do, please request a confirmation receipt.

If you have already made an online application for your child, you **must not** submit a paper form as well. If we do receive both a paper and an online application, the application with the most recent date (i.e. the latest) will be the application accepted.

You can get free wifi, and access to computers at Cambridgeshire libraries.

# Allocations of school places

## **Published Admission Number (PAN)**

Each school has what is called a **Published Admission Number (PAN)**. This is the maximum number of pupils that can be admitted to each year, based on the accommodation available at a school. The number is based on a national formula for deciding how many children can go to a school without causing overcrowding.

Many schools receive more applications than their PAN can accommodate. To decide which children to offer places to, specific admission criteria are used. These are known as the school's oversubscription criteria.

#### Oversubscription criteria

These are the criteria by which all applications are considered when more applications are received than there are places available. Different schools have different criteria, so it is important that you check the admission arrangements for all the schools you wish to apply for.

## How places are allocated

Local authorities use a computerised system to exchange details of applications with each other, and co-ordinate offers of places to ensure each child is only offered only one school place.

Where a school receives more applications than it has places available, it is referred to as being oversubscribed. The published over-subscription criteria will be used to decide the order in which applicants will be offered places.

All Preferences are treated equally. This means we will look to see if a place is available at each of your preferences and offer you a place at your highest preference school that has a place available.

#### Step 1

If we can meet your first preference, we will offer your child a place at that school. You will not be considered for any lower preference schools and will not be placed on their waiting lists and there is no right to appeal for lower preference schools you are not considered for.

#### Step 2

If we cannot meet your first preference but can meet your second preference, we will offer your child a place at that school. Your child's name will then be added to the waiting list of your first preference school, and you will be offered your right of appeal.

#### Step 3

If we cannot meet your second preference, but can meet your third preference, we will offer your child a place at that school. Your child's name will be added to the waiting lists for your first and second preference schools, and you will be offered your right of appeal.

#### Step 4

If we cannot meet any of your preferences, we will offer your child a place at your catchment school if;

you have not already expressed it as a preference; and following the allocation of all preferences, there remain places available

Where a place is not available at your catchment school, a place will be offered at the nearest alternative\* school where a place is available.

Your child's name will be added to the waiting list for all of your preferred schools and you will be offered your right of appeal.

#### \* Alternative School

If you do not express a preference for your catchment school, your child will not receive travel assistance to any alternative school offered as a part of the admissions process.

#### Allocation Example

Amanda lives in Cambridge and applies for the following three schools;

St Albans RC Primary School Arbury Primary School Mayfield Primary School

Mayfield Primary School is Amanda's catchment school. However, she currently has a sibling attending Arbury Primary School.

Amanda's first preference is St Alban's. The school is oversubscribed and when the over subscription criteria were applied, places could only be offered to children as far as their religious criteria. Amanda only met the lowest criterion for St Alban's and was not offered a place. Her name was then placed on the school's waiting list.

Amanda met the sibling criterion for Arbury, her second preference. After the oversubscription criteria were applied the school were able to offer places to all children within this criterion and a place was offered.

Amanda would also have qualified for a place at her catchment school, Mayfield. However, because her higher preference school could be offered, it was not necessary to offer her that place and it was offered to the next ranked child.

# National Offer Date – 16 April 2021

## When will I know which school my child has been offered?

If you applied online, you can log into Citizen Portal to see your offer, and we will email you as well. If you applied on paper your offer letter will be posted out by second class post.

In April 2020 the following percentage of Cambridgeshire families were offered one of the schools listed on their application form:

- 93.7% were offered a place at their first preference school;
- **98.6**% were offered a place at one of their three preferred schools;
- 1.4% were not offered a place at any of their preferred schools.

## Accepting a school offer

It is important that you accept your child's place. If you do not, we reserve the right to withdraw that place in order to offer it to another child. If you submitted your application online you can accept your place via the Citizen Portal between 16 April 2021 and 30 April 2021. If you did not make your application online or are accepting your place after 30 April 2021 you will need to contact the school offered directly.

Accepting a place at the school offered will not lessen your chances of being offered a place at your preferred school either through the school's waiting list or through the appeals process.

## **Declining a school offer**

If you do not wish to accept the school place offered, for example if you have moved out of Cambridgeshire, or have decided to educate your child privately, you <u>must</u> ensure you inform the Local Authority. This can be done by completing the refusal slip attached to the offer letter and returning it to the Admissions Team. Parents who submitted their application online can also decline the offer via the Citizen Portal between 16 April 2021 and 30 April 2021.

When considering declining the offer of a place that has been made to you, please consider the following:

- If you are appealing a decision not to offer your child a place at a higher preference school, you must wait until your case has been heard and upheld before you can decline the place currently offered to you;
- If you have submitted a new application with different preferences, or are planning to do so, you must wait until your application has been processed and a new offer issued by the Admissions Team before you can decline your original offer;
- If you are hoping to gain a place at a preferred school through that school's waiting list, your current offer cannot be withdrawn until you are offered a place at your preferred school by the Admissions Team.
- If you are moving out of Cambridgeshire, we will not remove an allocation until we have been advised of an alternative provision that has been secured.

By completing the refusal slip you accept that you are withdrawing your current application and by doing so invalidating any offer of a place that has been made to you.

#### Offer after refusal

In some cases, the Admissions Team will initially be unable to offer a place at your preferred school, but a place may become available that we can offer to you at a later date. When this occurs we will inform you in writing, by posting a letter to the contact address we hold on file for you and by emailing a copy of the letter to the contact address where one was given on your application. You will then need to decide if you wish to take up the newly offered higher preference school or retain the originally offered place. You <a href="mailto:must">must</a> inform us of your decision, <a href="mailto:in writing">in writing</a>, within ten working days of the offer being made; you can confirm by letter or by emailing <a href="mailto:admissions@cambridgeshire.gov.uk">admissions@cambridgeshire.gov.uk</a>

If you do not respond within ten working days, a reminder will be sent by post and email; if you do not respond within five working days of the reminder, we will assume you wish to retain your original offer, the new offer will be withdrawn and you child's name will be removed from the school's waiting list. Please note, exceptions cannot be made for letters you do not receive due to providing insufficient details for written communication.

We also suggest adding the addresses to your safe-senders list, as deadlines cannot be extended for emails that have been filtered in to junk or spam folders:

<u>admissions@cambridgeshire.gov.uk</u> <u>spos.admissions@cambridgeshire.gov.uk</u>. AdmissionsApplications@cambridgeshire.gov.uk

## If a place cannot be offered at any of my preferred schools

If you are a Cambridgeshire resident, you will be allocated a place at either your catchment school, if there are places remaining, or the nearest alternative school to your home address with a place available.

Your child's name will be placed on the waiting list for every school where they are refused a place.

#### What is a Waiting list?

Children are placed on the list according to the schools over-subscription criteria rather than by the date the application was made. Your child will remain on a waiting list until **31 December 2021**, unless one of the following occurs:

- you are offered a place at by an independent appeal panel;
- a place becomes available;
- you are offered a place at a school you have ranked as a higher preference but were previously refused due to oversubscription; or
- you submit a new application that does not name the school as a preference or ranks it as a lower preference than a school we are able to offer you a place at.

# **Appealing a School Place Offer**

Information on appealing a school place will be included with your offer of a school place. You can also find out all about the appeals process on our appeals page

https://www.cambridgeshire.gov.uk/residents/children-and-families/schools-learning/apply-for-a-school-place/admission-appeals

# Home to school travel assistance

#### Will my child be entitled to home to school travel assistance?

In most cases, as a parent you are responsible for your child's journey to and from school. However, in some circumstances your child may be eligible for free travel assistance.

In order to qualify for free travel assistance your child must;

- live within Cambridgeshire and
- be attending their designated / nearest suitable school and
- that school is more than 2 miles from their home, by shortest available walking route.

#### What is my child's designated / Nearest Suitable School?

Your child's designated / nearest suitable school is;

- their nearest school; or
- their catchment school (please note exceptions apply see individual school entries for further details); or
- their nearest school with a place available, only if a place has been applied for and refused at the nearest and catchment schools

#### Your child will not receive travel assistance if;

- you do you not apply for your designated/nearest suitable school; or
- they are attending your preferred school, and that school is not your designated/nearest suitable school: or
- they are attending an alternative school designated to you by the Local Authority, but you have not applied for, and been refused places at your designated/nearest suitable school.

#### Extended travel assistance entitlement for low income families

Some secondary school children may qualify for help with transport costs. In order to qualify, your child must meet the following criteria:

- be entitled to <u>free school meals</u> or be from a family receiving the maximum level of Working Families Tax Credit (with no reduction due to income); **and**
- be attending secondary school at one of their 3 nearest schools between 2 and 6 miles from their home address or their nearest denominational school (on grounds of religion or belief) between 2 and 15 miles from their home address.

#### Where can I find further information about Home to School Travel assistance?

Further information is available at <a href="https://www.cambridgeshire.gov.uk/education/transport">www.cambridgeshire.gov.uk/education/transport</a>

# **Glossary of terms**

Term	Definition
Academies	Including Free Schools, University Technical Colleges, are state-funded independent schools.
Application form	Available either online or on paper for parents / carers to complete, stating which schools they would prefer their children to attend.
Catchment area	A defined geographical area surrounding a school from which it will usually take the majority of its pupils.
Child in Care (CIC)	A child in care is a child is a child who is (a) in the care of the local authority, or (b) being provided with accommodation by a local authority in the exercise of their social services function (see definition in Section 22(1) of the Children Act 1989) at the time of making an application to a school.
Child Previously in Care	Children who were previously in care (CIC)(as defined above) but ceased to be so by reason of adoption, a special guardianship order or resident order (now known as child arrangement order). Evidence must be provided to be considered under this criterion:  - Adoption Certificates/orders that reference Section 12 of the Adoption Act or Section 46 of the Children's Act;  - Any CAO (Child Arrangement Order);  - Any SGO (Special Guardian Order) that mentions Section 14A;  - Any Residence Order issued prior to 22.4.14;  Written confirmation from an involved Council employee (ideally the assigned Social Worker) stating they are currently looked after or were formerly in public care.
Community school	A school owned and run by the County Council.
Distance Between Home and School	Distance within Cambridgeshire is calculated by measuring a straight line from the reference point of the home, as determined by OS AddressBase Premium ™, to the reference point of the school.  For families who live outside of Cambridgeshire, straight line distances are determined using a combination of local maps and on-line resources. Distances for transport purposes are measured by the shortest available route.  In the event of (a) two or more children living at the same address point (e.g. children
	resident in a block of flats) or (b) two addresses measuring the same distance from the school, the ultimate tiebreaker will be random selection, witnessed by a Council officer, independent of the Admissions Team.
Foundation school	A school which is funded by the County Council but run by its governing body.
Foundation school with a Trust	A school which is funded by the County Council, but managed by its governing body, and has formed links with a charitable organisation (the Trust) formed by partners such as universities, businesses or voluntary organisations.
Home Address	Is considered to be a child's permanent or main residence at the time school places are allocated. This should also be the address where the child will be residing when they start school.  Where a child's time is divided between more than one address, their "main residence" will be taken from where they spend the majority of their school nights (Sunday to Thursday), and to where the child is registered with the GP.

Term	Definition
	An address used for before and after-school childcare arrangements will <b>not</b> be considered.
	Places cannot be allocated on the basis of intended future changes of address, unless the move has been confirmed and the relevant proof can be provided;
	<ul> <li>a letter from your solicitor confirming exchange of contracts and completion date,</li> <li>a copy of a rental agreement for at least 12 months signed by both the</li> </ul>
	tenant and the land
	If the move is a return to a property currently tenanted a copy of the notice to quit will be required
	Parents must inform the Admissions Team of any change of address between the time of application and when the child is due to start at the new school. Failure to do this may result in the offer of a place being withdrawn.
Independent Appeals Panel	The group of people who are called together to hear admission appeals. Panel members have no involvement with the school or the County Council.
LA	Local Authority
Maintained schools	All schools funded by the County Council (this includes community, foundation, voluntary controlled and voluntary aided schools).
Oversubscription criteria	The priority order by which school places are allocated when a school is oversubscribed, i.e. there are more applicants than places available.
Parent	A person who is either the child's birth or adoptive parent or who has parental responsibility for the child.
Published Admission Number (PAN)	The number of places available in the normal entry year.
	Children, usually brothers or sisters, aged between 4 and 16, who live together in the same family unit.
Siblings	Unless otherwise stated, children who are in attached nursery or sixth form provision are not included.
	Please note that siblings can only be considered where the child is actually attending the school by the relevant cutoff date.
Trust School	A school which is funded by the County Council, but run by its governing body, and has formed links with a charitable organisation (the Trust) formed by partners such as universities, businesses or voluntary organisations.
Voluntary aided school	A school set up and owned by a voluntary body, usually a church body, but largely financed by the County Council.
Voluntary controlled school	A school owned and funded by the County Council but with links to the voluntary body that originally set it up.

# **Useful contact information**

## **Cambridgeshire Admissions Team**

Postal address: OCT1221, The Octagon, Castle Hill, Cambridge, CB3 0AP Office hours: Monday to Thursday, 9:00 to 17:00hrs, Friday: 9:00 to 16:30hrs

Email: admissions@cambridgeshire.gov.uk

Website: http://www.cambridgeshire.gov.uk/admissions

Tel: 0345 045 1370 Fax: 01223 727941

## Children In Care (CiC)

Postal address: CPDC, Foster Road, Trumpington, Cambridge CB2 9NL

Email: virtualschool@cambridgeshire.gov.uk

Website: https://www.cambridgeshire.gov.uk/residents/children-and-families/children-s-social-

care/looked-after-children/

Tel: 01223 699883

#### **Education Welfare Benefits Service**

Postal address: Box OCT 1222, The Octagon, Shire Hall, Castle Hill, Cambridge, CB3 OAP

Email: ewb.fsm@cambridgeshire.gov.uk

Tel: 01223 703200

Website: https://www.cambridgeshire.gov.uk/residents/children-and-families/schools-

<u>learning/help-with-school-learning-costs/free-school-meals</u>

## **Parent Partnership Service**

Postal address: Box SH1212, Shire Hall, Castle Hill, Cambridge, CB3 0AP CALL (Confidential Advice Line Link) 01223 699194 – Countywide

Email: <a href="mailto:choosingaschool@cambridgeshire.gov.uk">choosingaschool@cambridgeshire.gov.uk</a>
Website: <a href="mailto:www.cambridgeshire.gov.uk">www.cambridgeshire.gov.uk</a>
pps

## **Special Education Needs**

Statutory Assessment and Resources (S.A.T) Team

Postal address: Box SCO2209, Scott House, Huntingdon, PE29 3AD

Email: start@cambridgeshire.gov.uk

Phone: 01480 372600

# Where can I get further information?

The Admissions Team are available to provide parents with factual information regarding the school admission and school admission appeals process. Their role is not, however, to advise parents on their applications or with the preparation / content of appeal cases.

From September 2014, all local authorities must publish a local offer. The local offer brings together information from education, health and social care about the provision that it is available for children and young people aged 0 - 25 with special educational needs and disabilities (SEND) and their families.

## Cambridgeshire's local offer is available on www.cambridgeshire.gov.uk/send

Mainstream schools and academies must also publish information about SEND in their school and an annual information report outlining how they support children with SEND.

This information will be published on individual school websites.

#### **Parents' School Preference Adviser**

Tel: 01223 699194

Email: choosingaschool@cambridgeshire.gov.uk

Cambridgeshire County Council does offer a Transition Information Advice service. This service is available to provide parents with independent advice regarding:

- The admission and transfer process
- Information about schools
- School admission policies and criteria
- Travel issues
- The appeals process



## **Advisory Centre for Education**

Tel: 0300 0115 142

Website: www.ace-ed.org.uk

Further independent information and advice is also available from the Advisory Centre for Education (ACE). ACE is a national charity that provides advice and information to parents and carers on a wide range of school-based issues including exclusion, admissions, special education needs, bullying and attendance.

# **Neighbouring Local Authorities**

## **Bedford Borough Council**

School Admissions Service, Borough Hall, Cauldwell Street, Bedford, MK42 9AP

Telephone: 01234 718120, Email: admissions@bedford.gov.uk, Website: www.bedford.gov.uk

#### **Central Bedfordshire**

School Admissions Service, Central Bedfordshire Council, Watling House, High Street North,

Dunstable, LU6 1LF

Telephone: 0300 300 8037, Email: admissions@centralbedfordshire.gov.uk

Website: www.centralbedfordshire.gov.uk/admissions

## **Essex County Council**

School Admissions, PO Box 4261, Chelmsford, CM1 1GS

Telephone: 0845 603 2200

Email: admissions@essex.gov.uk Website: www.essex.gov.uk/admissions

## **Hertfordshire County Council**

Admissions and Transport Team, Hertfordshire County Council, County Hall CHR102, Peggs Lane,

Hertford, SG13 8DF

Telephone: 0300 123 4043, Email: <a href="mailto:hertsdirect@hertscc.gov.uk">hertsdirect.org</a> Website: <a href="mailto:www.hertsdirect.org">www.hertsdirect.org</a>

#### **Lincolnshire County Council**

County Offices, Newland, Lincoln LN11YQ

Telephone: 01522 782030

Email: schooladmissions@lincolnshire.gov.uk

Website: www.lincolnshire.gov.uk/schooladmissions

#### **Norfolk County Council**

School Admissions, 8th Floor, County Hall, Martineau Lane, Norwich, NR1 2DL.

Tel: 0344 800 8020, Email: admissions@norfolk.gov.uk Website: www.norfolk.gov.uk

## **Peterborough City Council**

Admissions Team, Sand Martin House, Bittern Way, Fletton Quays, Peterborough, PE2 8TY

Telephone: 01733 864007,

Email: admissions@peterborough.gov.uk Website: www.peterborough.gov.uk

#### Suffolk County Council

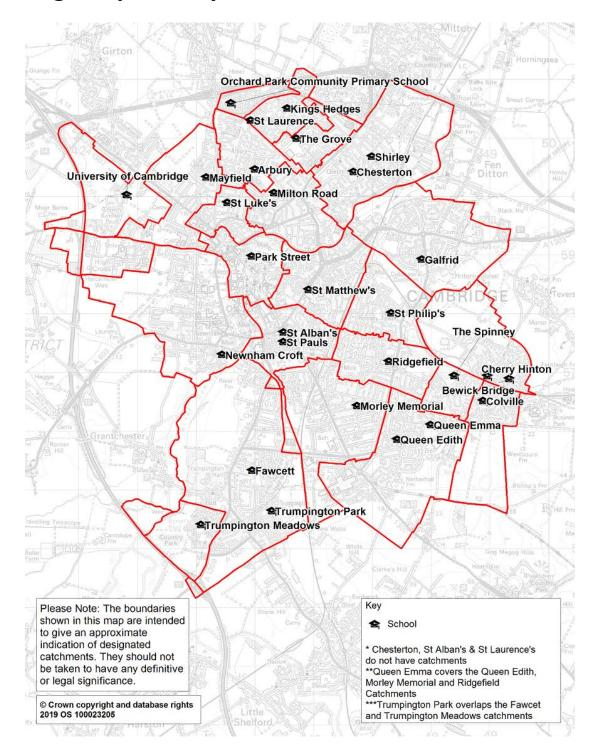
School Admissions Team, Health, Wellbeing and Children's Services, Suffolk County Council, Endeavour House, 8 Russell Road, Ipswich, IP1 2BX

Tel: 0345 600 0981

Email: admissions@suffolk.gov.uk

Website: www.suffolk.gov.uk/admissionstoschools

# **Cambridge City Primary Schools**



## **Oversubscription Criteria for Community and Voluntary Controlled schools**

Children who have a Statement of Special Educational Need (SEN) / Education Health and Care Plan (EHCP) that names the school will be admitted. NB. Those children with a statement of SEN / EHCP that does not name the school will be referred to the Statutory Assessment Team (SAT) to determine an appropriate place.

- 1. Children in Care (CIC) and Children who were previously in care (CIC) but ceased to be so by reason of adoption, a residence order (now known as a child arrangement order) or special guardianship order
- 2. Children who appear to have been in state care outside of England and ceases to be in state care as a result of being adopted.
- 3. Children living in the catchment area with a sibling at the school (or partner infant/junior school) at the time of admission;
- 4. Children living in the catchment area;
- 5. Children living outside the catchment area who have a sibling at the school (or partner infant/junior school) at the time of admission;
- 6. Children of members of staff, providing that they have been employed for a minimum of two years and/or are recruited to fill a vacant post for which there is a demonstrable skills shortage.
- 7. Children who live outside the catchment area, but nearest the school as measured by a straight line.

In cases of equal merit in each set of criteria, priority will go to children living nearest the school as measured by a straight line. Please refer to the Glossary of Terms on pages 18 - 19 for further information.

# **Arbury Primary School**

Telephone: 01223 359568

Address: Carlton Way, Cambridge, CB4 2DE

School code: 2118 Age range: 4 to 11 PAN for 2021: 60

School type: community

Catchment area: For information about your catchment school please visit www.cambridgeshire.gov.uk/admissions and check on My Cambridgeshire using the 'My House' tab.

Oversubscription Criteria: Please see page 24.

# **Bewick Bridge Primary School**

Telephone: 01223 508772

Fulbourn Old Drift, Cherry Hinton, Cambridge, CB1 9ND

School code: 2312 Age range: 4 to 11 PAN for 2021: 30

School type: community

Catchment area: For information about your catchment school please visit www.cambridgeshire.gov.uk/admissions and check on My Cambridgeshire using the 'My House' tab.

Oversubscription Criteria: Please see page 24.

<sup>\*</sup> An in year variation is underway to reduce the PAN from 60 to 30 for 2021-22 entry.

# The Cherry Hinton C of E Primary School

Telephone: 01223 568834

High Street, Cherry Hinton, Cambridge, CB1 9HH

School code: 3050 Age range: 3 to 11 PAN for 2021: 30

School type: Voluntary controlled

Catchment area: For information about your catchment school please visit

www.cambridgeshire.gov.uk/admissions and check on My Cambridgeshire using the 'My House' tab.

Oversubscription Criteria: Please see page 24.

# **Chesterton Primary School**

Telephone: 01223 728392

Green End Road, Cambridge, CB4 1RW

School code: 2013 Age range: 4 to 11 PAN for 2021: 30 School type: Academy

Catchment area: This school does not have a geographical catchment area.

#### **Oversubscription Criteria:**

Children who have a statement of special educational needs or an Education, Health and Care Plan (EHCP) that names Chesterton Primary School will be admitted. NB: Those children with a statement of special educations needs or EHCP that does not name the school will be referred to the LA SAT Team to determine an appropriate place.

Children who have a statement of special educational or an EHCP fall outside the ordinary admissions system and therefore do not feature within the oversubscription criteria.

In the event of a year group being oversubscribed, and after the admission of pupils with a Statement of Special Educational Needs or an EHCP where the school is named, priority for admission will be given to those children who meet the criteria set out below, in order:-

- A. A Child in Care (CIC) or child who was previously in care (CIC) but immediately after being in care became subject to an adoption, child arrangements, or special guardianship order. A looked after child is a child who is (a) in the care of a local authority, or (b) being provided with accommodation by a local authority in the exercise of its social services functions (see definition in section 22(1) of the Children Act 1989.
- B. Children with a sibling attending the school at the time of application who is reasonably expected to still be attending the school at the proposed time of admission
- C. Other children by distance from the school with priority for admission being given to those who live nearest to the school as measured by a straight line.

In cases of equal merit in each set of criteria, priority will go to children living nearest the school as measured by a straight line. Please refer to the Glossary of Terms on pages 18 - 19 for further information.

# **Colville Primary School**

Tel: 01223 576246

Colville Road, Cherry Hinton, Cambridge, CB1 9EJ

School code: 2119 Age range: 3 to 11 PAN for 2021: 30

School type: Community

Catchment area: For information about your catchment school please visit

www.cambridgeshire.gov.uk/admissions and check on My Cambridgeshire using the 'My House' tab.

Oversubscription Criteria: Please see page 24.

# Fawcett Primary School (The Trumpington Federation)

Telephone: 01223 840299

Alpha Terrace, Trumpington, Cambridge, CB2 9FS

School code: 2336 Age range: 3 to 11 PAN for 2021: 60

School type: Foundation

**Catchment area:** For information about your catchment school please visit www.cambridgeshire.gov.uk/admissions and check on My Cambridgeshire using the 'My House' tab.

#### **Oversubscription Criteria:**

Children who have a Statement of Special Educational Need (SEN) / Education Health and Care Plan (EHCP) that names the school will be admitted. NB. Those children with a statement of SEN / EHCP that does not name the school will be referred to the Statutory Assessment Team (SAT) to determine an appropriate place.

- 1. Children in Care (CIC) and Children who were previously in care (CIC) but ceased to be so by reason of adoption, a residence order (now known as a child arrangement order) or special guardianship order;
- 2. Children living in the catchment area with a sibling at the school at the time of admission;
- 3. Children living in the catchment area;
- 4. Children living outside the catchment area who have a sibling at the school at the time of admission;
- 5. Children living outside the catchment area who have applied and been unable to gain a place at their Cambridgeshire catchment area school because of oversubscription;
- 6. Children who live outside the catchment area, but nearest the school as measured by a straight line.

In cases of equal merit in each set of criteria, priority will go to children living nearest the school as measured by a straight line. Please refer to the Glossary of Terms on pages 18 - 19 for further information.

## The Galfrid School

Tel: 01223 603787

Galfrid Road, Cambridge, CB5 8ND

School code: 2085 Age range: 4 to 11 PAN for 2021: 60 School type: Academy

**Catchment area:** For information about your catchment school please visit www.cambridgeshire.gov.uk/admissions and check on My Cambridgeshire using the 'My House' tab.

#### **Oversubscription Criteria:**

Children who have a Statement of Special Educational Need (SEN) / Education Health and Care Plan (EHCP) that names the school will be admitted. NB. Those children with a statement of SEN / EHCP that does not name the school will be referred to the Statutory Assessment Team (SAT) to determine an appropriate place.

- 1. Children in Care (CIC) and children who were previously in care (CIC) but ceased to be so by reason of adoption, a residence order (now known as a child arrangement order) or special guardianship order;
- 2. Children living in the catchment area with a sibling at the school at the time of admission;
- 3. Children living in the catchment area;
- 4. Children living outside the catchment area who have a sibling at the school at the time of admission;
- 5. Children living outside the catchment area who have applied and been unable to gain a place at their Cambridgeshire catchment area school because of oversubscription;
- Children who live outside the catchment area, but nearest the school as measured by a straight line.

In cases of equal merit in each set of criteria, priority will go to children living nearest the school as measured by a straight line. Please refer to the Glossary of Terms on pages 18 - 19 for further information.

# The Grove Primary School

Tel: 01223 577017

Campkin Road, Cambridge, CB4 2NB

School code: 2123 Age range: 4 to 11

PAN for 2021: 30 (The PAN for 2020-21 was 60)

School type: Community

Catchment area: For information about your catchment school please visit www.cambridgeshire.gov.uk/admissions and check on My Cambridgeshire using the 'My House' tab.

Oversubscription Criteria: Please see page 24.

# King's Hedges Primary School

Telephone: 01223 518330

King's Hedges Educational Federation Northfield Avenue, Cambridge, CB4 2HU

School code: 2446 Age range: 4 to 11 PAN for 2021: 60

School type: Community

Catchment area: For information about your catchment school please visit www.cambridgeshire.gov.uk/admissions and check on My Cambridgeshire using the 'My House' tab.

Oversubscription Criteria: Please see page 24.

# **Mayfield Primary School**

Telephone: 01223 712127

Warwick Road, Cambridge, CB4 3HN

School code: 2121 Age range: 4 to 11 PAN for 2021: 60 School type: Community

Catchment area: For information about your catchment school please visit

www.cambridgeshire.gov.uk/admissions and check on My Cambridgeshire using the 'My House' tab.

Oversubscription Criteria: Please see page 24.

# **Milton Road Primary School**

Tel: 01223 712333

Ascham Road, Cambridge, CB4 2BD

School code: 3386 Age range: 4 to 11 PAN for 2021: 60

School type: Community

Catchment area: For information about your catchment school please visit

www.cambridgeshire.gov.uk/admissions and check on My Cambridgeshire using the 'My House' tab.

Oversubscription Criteria: Please see page 24.

# **Morley Memorial Primary School**

Tel: 01223 508786

91 Blinco Grove, Cambridge, CB1 7TX

School code: 2107 Age range: 4 to 11 PAN for 2021: 60

School type: Community

Catchment area: For information about your catchment school please visit

www.cambridgeshire.gov.uk/admissions and check on My Cambridgeshire using the 'My House' tab. This

school's catchment area is also served by Queen Emma Primary School

Oversubscription Criteria: Please see page 24.

# **Newnham Croft Primary School**

Tel: 01223 508737

Chedworth Street, Cambridge, CB3 9JF

School code: 2109 Age range: 4 to 11 PAN for 2021: 34

School type: Community

Catchment area: For information about your catchment school please visit

www.cambridgeshire.gov.uk/admissions and check on My Cambridgeshire using the 'My House' tab.

Oversubscription Criteria: Please see page 24.

# **Orchard Park Primary School**

Telephone: 01223 438200

Ring Fort Road, Orchard Park, Cambridge, CB4 2GR

School code: 3390 Age range: 3 to 11 PAN for 2021: 30 School type: Community

**Catchment area:** For information about your catchment school please visit www.cambridgeshire.gov.uk/admissions and check on My Cambridgeshire using the 'My House' tab.

Oversubscription Criteria: Please see page 24.

# Park Street C of E Primary School

Telephone: 01223 576922

Lower Park Street, Cambridge, CB5 8AR

School code: 3350 Age range: 4 to 11

PAN for 2021: 20 (The PAN for 2019-20 was 18.)

School type: Voluntary Aided

**Catchment area:** For information about your catchment school please visit

www.cambridgeshire.gov.uk/admissions and check on My Cambridgeshire using the 'My House' tab.

#### **Oversubscription Criteria:**

Children who have a Statement of Special Educational Need (SEN) / Education Health and Care Plan (EHCP) that names the school will be admitted. NB. Those children with a statement of SEN / EHCP that does not name the school will be referred to the Statutory Assessment Team (SAT) to determine an appropriate place.

- a) firstly, Children in Care (CIC) and children who were previously in care (CIC) but ceased to be so by reason of adoption, a residence order (now known as a child arrangement order) or special guardianship order;
- b) secondly, children whose home address<sub>1</sub> is in catchment or whose parent is a qualifying member of staff employed at the school<sub>2</sub>;
- c) finally, all other children.

Within each category, places are offered in the order of the following sub-categories:

- i. children who currently have siblings<sub>3</sub> at Park Street;
- ii. children whose catchment school is not another Church of England school but whose parents/carers wish them to attend a Church of England school because of their own religious practice and because Park Street is their nearest Church of England school. Such parents/carers must forward to the school a letter; from their minister of religion, who should normally be the minister in charge of their parish, confirming that they are practising members of a Christian denomination within one week of submitting their application to the local authority;
- iii. all other children in the category.

In cases of equal merit in each set of criteria, priority will go to children living nearest the school as measured by a straight line. Please refer to the Glossary of Terms on pages 18 - 19 for further information.

- 1 The home address is defined as the address of the adult with parental responsibility and with whom the child normally lives and which applies at the time of application. A future address will be accepted only if the move to it is intended to take place within six teaching weeks of the application and upon confirmation of tenancy or exchange of contracts. For further details, please see the full definition in the Authority's guide for parents.
- 2 A qualifying member of staff must have been employed at the school for two or more years at the time at which the application for admission to the school is made, or recruited to fill a vacant post for which there is a demonstrable skill shortage.
- 3 A sibling is defined as another child of compulsory school age living in the same family home.

# **Queen Edith Primary School**

Tel: 01223 712200

Godwin Way, Cambridge, CB1 8QP

School code: 2333 Age range: 3 to 11 PAN for 2021: 60

School type: Foundation federation with Queen Emma Primary School

**Catchment area:** For information about your catchment school please visit www.cambridgeshire.gov.uk/admissions and check on My Cambridgeshire using the 'My House' tab. This school's catchment area is also served by Queen Emma Primary School.

#### **Oversubscription Criteria:**

Children who have a Statement of Special Educational Need (SEN) / Education Health and Care Plan (EHCP) that names the school will be admitted. NB. Those children with a statement of SEN / EHCP that does not name the school will be referred to the Statutory Assessment Team (SAT) to determine an appropriate place.

- 1. Children in Care (CIC) and Children who were previously in care (CIC) but ceased to be so by reason of adoption, a residence order (now known as a child arrangement order) or special guardianship order.
- 2. Children living in the catchment area with a sibling at the school at the time of admission;
- 3. Children living in the catchment area;
- 4. Children living outside the catchment area who have a sibling at the school at the time of admission;
- 5. Children living outside the catchment area who have applied and been unable to gain a place at their Cambridgeshire catchment area school because of oversubscription;
- 6. Children who live outside the catchment area, but nearest the school as measured by a straight line.

In cases of equal merit in each set of criteria, priority will go to children living nearest the school as measured by a straight line. Please refer to the Glossary of Terms on pages 18 - 19 for further information.

# **Queen Emma Primary School**

Telephone: 01223 714300

Gunhild Way, Cambridge, CB1 8QY

School code: 3946 Age range: 2 to 11 PAN for 2021: 60

School type: Foundation, in federation with Queen Edith Primary School

**Catchment area:** This school's catchment area encompasses the catchment areas of Morley Memorial, Queen Edith and Ridgefield Primary Schools. For information about your catchment school please visit www.cambridgeshire.gov.uk/admissions and check on My Cambridgeshire using the 'My House' tab. for further information.

#### **Oversubscription Criteria:**

Children who have a Statement of Special Educational Need (SEN) / Education Health and Care Plan (EHCP) that names the school will be admitted. NB. Those children with a statement of SEN / EHCP that does not name the school will be referred to the Statutory Assessment Team (SAT) to determine an appropriate place.

- 1. Children in Care (CIC) and Children who were previously in care (CIC) but ceased to be so by reason of adoption, a residence order (now known as a child arrangement order) or special guardianship order.
- 2. Children living in the catchment area with a sibling at the school at the time of admission;

- 3. Children living in the catchment area;
- 4. Children living outside the catchment area who have a sibling at the school at the time of admission;
- 5. Children living outside the catchment area who have applied and been unable to gain a place at their Cambridgeshire catchment area school because of oversubscription;
- Children who live outside the catchment area, but nearest the school as measured by a straight line.

In cases of equal merit in each set of criteria, priority will go to children living nearest the school as measured by a straight line. Please refer to the Glossary of Terms on pages 18 - 19 for further information.

# **Ridgefield Primary School**

Telephone: 01223 712418

Radegund Road, Cambridge, CB1 3RJ

School code: 2453 Age range: 3 to 11 PAN for 2021: 30

School type: Foundation with Trust

**Catchment area:** For information about your catchment school please visit www.cambridgeshire.gov.uk/admissions and check on My Cambridgeshire using the 'My House' tab. This school's catchment area is also served by Queen Emma Primary School

#### **Oversubscription Criteria:**

Children who have a Statement of Special Educational Need (SEN) / Education Health and Care Plan (EHCP) that names the school will be admitted. NB. Those children with a statement of SEN / EHCP that does not name the school will be referred to the Statutory Assessment Team (SAT) to determine an appropriate place.

- 1. Children in Care (CIC) and Children who were previously in care (CIC) but ceased to be so by reason of adoption, a residence order (now known as a child arrangement order) or special guardianship order.
- 2. Children with a sibling at the school at the time of admission and who live in the catchment area;
- 3. Children living in the catchment area;
- 4. Children living outside the catchment area who have a sibling at the school at the time of admission;
- 5. Children living outside the catchment area who have applied and been unable to gain a place at their Cambridgeshire catchment area school because of oversubscription;
- 6. Children living outside the catchment area, but nearest the school as measured by a straight line.

In cases of equal merit in each set of criteria, priority will go to children living nearest the school as measured by a straight line. Please refer to the Glossary of Terms on pages 18 - 19 for further information.

# **Shirley Community Primary School**

Telephone: 01223 712252

Nuffield Road, Chesterton, CB4 1TF

School code: 2115 Age range: 4 to 11 PAN for 2021: 60

School type: Community

**Catchment area:** For information about your catchment school please visit www.cambridgeshire.gov.uk/admissions and check on My Cambridgeshire using the 'My House' tab.

Oversubscription Criteria: Please see page 24.

# **The Spinney Primary School**

Telephone: 01223 568836

Hayster Drive, Cherry Hinton, Cambridge, CB1 9PB

School code: 2335 Age range: 4 to 11 PAN for 2021: 30

School type: Community

Catchment area: For information about your catchment school please visit

www.cambridgeshire.gov.uk/admissions and check on My Cambridgeshire using the 'My House' tab.

Oversubscription Criteria: Please see page 24.

# St Alban's RC Primary School

Tel: 01223 712148

Lensfield Road, Cambridge, CB2 1EN

School code: 3360 Age range: 4 to 11 PAN for 2021: 30

School type: Voluntary Aided

Catchment area: This school does not have a geographical catchment area.

NB. All religious applicants must also complete a Supplementary Information Form and provide evidence of baptism, such as a certificate of baptism, which must both be returned to the school.

#### **Oversubscription Criteria:**

Children who have a Statement of Special Educational Need (SEN) / Education Health and Care Plan (EHCP) that names the school will be admitted. NB. Those children with a statement of SEN / EHCP that does not name the school will be referred to the Statutory Assessment Team (SAT) to determine an appropriate place.

- 1. Baptised Catholic children in care (CIC) and previously in care (CIC) children.
- 2. Baptised Catholic Children, (at the time of application), with siblings in attendance at the time of admission.
- 3. Baptised Catholic children who are resident in the parishes of OLEM, St Philip Howard, and, St John Fisher and Our Lady of Lourdes Sawston
- 4. Other Baptised Catholic children.
- 5. Other children in care (CIC) and previously in care (CIC) children.
- 6. Catechumen's and members of an Eastern Christian Church.
- 7. Children of other Christian denominations whose membership is evidenced by a minister of religion.
- 8. Children of other faiths whose membership is evidenced by a religious leader.
- 9. Any other children.

Within each of the categories listed above, the following provisions will be applied in the following order.

- (i) The attendance of a sibling at the school at the time of enrolment will increase the priority of an application within each category so that the application will be placed at the top of the category in which the application is made
- (ii) After children in (i) above, priority will be given within each category to children living closest to the school. Distances are measured on a straight line "crow fly" basis, using Ordnance Survey data. In the event of distances being the same for two or more children where this would determine the last place to be allocated, random allocation will be carried out and supervised by a person independent of the school.

Under random allocation, all the names will be entered into a 'hat' and the required number of names will be drawn out.

In cases of equal merit in each set of criteria, priority will go to children living nearest the school as measured by a straight line. Please refer to the Glossary of Terms on pages 18 - 19 for further information.

**'Child in care'** has the same meaning as in section 22 of the Children Act 1989 and means any child in the care of a local authority or provided with accommodation by them (e.g. children with foster parents)

**'Child previously in care** is a child who was in care, but ceased to be so because he or she was adopted, or became subject to a child arrangements order or special guardianship order immediately following having been looked after.

**'Catholic'** means a member of a Church in full communion with the See of Rome. This includes the Eastern Catholic Churches. This will normally be evidenced by a certificate of baptism in a Catholic Church or a certificate of reception into the full communion of the Catholic Church. For the purposes of this policy, it includes a looked after child who is part of a Catholic family where a letter from a priest demonstrates that the child would have been baptised or received if it were not for their status as a looked after child (e.g. a looked after child in the process of adoption by a Catholic family).

For a child to be treated as Catholic, evidence of Catholic baptism or reception into the Church will be required. Those who have difficulty obtaining written evidence of baptism should contact their Parish Priest who, after consulting with the Diocese, will decide how the question of baptism is to be resolved and how written evidence is to be produced in accordance with the law of the Church.

**'Eastern Christian Church'** includes Orthodox Churches, and is normally evidenced by a certificate of baptism or reception from the authorities of that Church.

'Children of other Christian denominations' means children who belong to other churches and ecclesial communities which, acknowledge God's revelation in Christ, confess the Lord Jesus Christ as God and Saviour according to the Scriptures, and, in obedience to God's will and in the power of the Holy Spirit commit themselves:

'Children of other faiths' means children who are members of a religious community that does not fall within the definition of 'other Christian denominations' at 6 above and which falls within the definition of a religion for the purposes of charity law. The Charities Act 2011 defines religion to include:

2 A religion which involves belief in more than one God, and

A religion which does not involve belief in a God.

Case law has identified certain characteristics which describe the meaning of religion for the purposes of charity law, which are characterised by a belief in a supreme being and an expression of belief in that supreme

being through worship.

'Sibling' means a child living in the same home

**'Home address'** this is defined as the address of the adult with parental responsibility with whom the child normally lives and which applies at the time of application. Future addresses will only be accepted if the move is intended to take place within 6 weeks of the application and on confirmation of tenancy or exchange of contracts with confirmation of completion date. Further details can be obtained from the Local Authority's Admissions booklet for parents.

# **St Laurence RC Primary School**

Tel: 01223 712227

Arbury Road, Cambridge, CB4 2JX

School code: 3366 Age range: 4 to 11 PAN for 2021: 45 School type: Academy

**Catchment area:** This school does not have a geographical catchment area.

#### **Oversubscription Criteria:**

The admission of pupils with a Statement of Educational Needs or an Education, Health and Care Plan is dealt with by a completely separate procedure. Children with a Statement of Special Educational Needs or Education, Health and Care Plan that names the school must be admitted. Where this takes place before the allocation of places under these arrangements this will reduce the number of places available to other children.

Where there are more applications for places than the number of places available, places will be offered according to the following order of priority.

- 1. Baptised Catholic children in care (CIC) and previously in care (CIC) children (see notes 2 and 3);
- 2. Baptised Catholic children who are resident in the parish(es) of St Laurence's, Cambridge (see notes 3 and 10)
- 3. Other Baptised Catholic children. (see note 3)
- 4. Other children in care (CIC) and previously in care (CIC) children. (see note 2)
- 5. Catechumens and members of an Eastern Christian Church. (see notes 4&5)
- 6. Children of other Christian denominations whose membership is evidenced by a minister of religion. (see note 6)
- 7. Children of other faiths whose membership is evidenced by a religious leader. (see note 7)
- 8. Children who have a parent or guardian who is a member of staff at the school and the member of staff has either been employed for a minimum of two years or has been recruited to fill a vacant post for which there was a demonstrable skill shortage.
- 9. Any other children.

Within each of the categories listed above, the following provisions will be applied in the following order.

- (i) The attendance of a brother or sister at the school at the time of enrolment will increase the priority of an application within each category so that the application will be placed at the top of the category in which the application is made (see note 8).
- (ii) After children in (i) above, priority will be given within each category to children living closest to the school. Distances are measured on a straight line "crow fly" basis, using Ordnance Survey data. In the event of distances being the same for two or more children where this would determine the last place to be allocated, random allocation will be carried out and supervised by a person independent of the school. Under random allocation, all the names will be entered into a 'hat' and the required number of names will be drawn out.

When oversubscription exists, the above categories will be taken into consideration to prioritise a waiting list. In cases of equal merit, after the above categories are considered, priority will go to children living nearest the school. Please refer to the Glossary of Terms on pages 18 - 19 for further information.

- 2. A child in care has the same meaning as in section 22(1) of the Children Act 1989, and means any child who is (a) in the care of a local authority or (b) being provided with accommodation by them in the exercise of their social services functions (e.g. children with foster parents) at the time of making application to the school.
  - A 'child previously in care' is a child who was looked after, but ceased to be so because he or she was adopted, or became subject to a child arrangements order or special guardianship order.

- 3. 'Catholic' means a member of a Church in full communion with the See of Rome. This includes the Eastern Catholic Churches. This will normally be evidenced by a certificate of baptism in a Catholic Church or a certificate of reception into the full communion of the Catholic Church. For the purposes of this policy, it includes a looked after child who is part of a Catholic family where a letter from a priest demonstrates that the child would have been baptised or received if it were not for their status as a looked after child (e.g. a looked after child in the process of adoption by a Catholic family). For a child to be treated as Catholic, evidence of Catholic baptism or reception into the Church will be required. Those who have difficulty obtaining written evidence of baptism should contact their Parish Priest who, after consulting with the Diocese will decide how the question of baptism is to be resolved and how written evidence is to be produced in accordance with the law of the Church.
- 4. 'Catechumen' means a member of the catechumenate of a Catholic Church. This will normally be evidenced by a certificate of reception into the order of catechumens.
- 5. 'Eastern Christian Church' includes Orthodox Churches, and is normally evidenced by a certificate of baptism or reception from the authorities of that Church.
- 6. "children of other Christian denominations" means children who belong to other churches and ecclesial communities which, acknowledge God's revelation in Christ, confess the Lord Jesus Christ as God and Saviour according to the Scriptures, and, in obedience to God's will and in the power of the Holy Spirit commit themselves: to seek a deepening of their communion with Christ and with one another in the Church, which is his body; and to fulfil their mission to proclaim the Gospel by common witness and service in the world to the glory of the one God, Father, Son and Holy Spirit. An ecclesial community which on principle has no creedal statements in its tradition, is included if it manifests faith in Christ as witnessed to in the Scriptures and is committed to working in the spirit of the above. All members of Churches Together in England and CYTÛN are deemed to be included in the above definition, as are all other churches and ecclesial communities that are in membership of any local Churches Together Group (by whatever title) on the above basis.
- 7. "children of other faiths" means children who are members of a religious community that does not fall within the definition of 'other Christian denominations' at 6 above and which falls within the definition of a religion for the purposes of charity law. The Charities Act 2011 defines religion to include:
  - A religion which involves belief in more than one God, and
  - A religion which does not involve belief in a God.

Case law has identified certain characteristics which describe the meaning of religion for the purposes of charity law, which are characterised by a belief in a Supreme Being and an expression of belief in that Supreme Being through worship.

- 8. 'brother or sister' includes:
- (i) all natural brothers or sisters, half brothers or sisters, adopted brothers or sisters, stepbrothers or sisters, foster brothers or sisters, whether or not they are living at the same address; and
- (ii) the child of a parent's partner where that child lives for at least part of the week in the same family unit at the same address as the applicant.
- 10. For the purposes of this policy, parish boundaries are as shown on the map held by the school and will be applied to the admission arrangements for 2019-20

# St Luke's C of E Primary School

Tel: 01223 566879

French's Road, Cambridge, CB4 3JZ

School code: 2086 Age range: 4 to 11 PAN for 2021: 30 School type: Academy

**Catchment area:** For information about your catchment school please visit www.cambridgeshire.gov.uk/admissions and check on My Cambridgeshire using the 'My House' tab.

NB. All parents wishing to apply under the school's religious criteria must also provide a letter from their parish priest, minister or religious leader confirming the family is known and involved in the life of the church or worshipping community.

#### **Oversubscription Criteria:**

Children who have a Statement of Special Educational Need (SEN) / Education Health and Care Plan (EHCP) that names the school will be admitted. NB. Those children with a statement of SEN / EHCP that does not name the school will be referred to the Statutory Assessment Team (SAT) to determine an appropriate place.

- 1. Children in Care (CIC) and Children who were previously in care (CIC) but ceased to be so by reason of adoption, a residence order (now known as a child arrangement order) or special guardianship order.
- 2. Children living in the catchment area with a sibling at the school at the time of admission;
- 3. Children living in the catchment area;
- 4. Children living outside the catchment area who have a sibling at the school at the time of admission;
- 5. Children who live in the ecclesiastical Parish of the Ascension, Cambridge;
- 6. Children of regular worshippers of a Christian church;
- 7. Children of regular worshippers of other World Faiths;
- 8. Children living outside the catchment area, but nearest the school according to the shortest safe walking route from their home to the school site.

In cases of equal merit in each set of criteria, priority will go to children living nearest the school as measured by a straight line. Please refer to the Glossary of Terms on pages 18 - 19 for further information.

# St Matthew's Primary School

Telephone: 01223 568838

19 Norfolk Street, Cambridge, CB1 2LD

School code: 2317 Age range: 3 to 11 PAN for 2021: 90

School type: Community

Catchment area: For information about your catchment school please visit

www.cambridgeshire.gov.uk/admissions and check on My Cambridgeshire using the 'My House' tab.

Oversubscription Criteria: Please see page 24.

# St Paul's C of E Primary School

Telephone: 01223 568840

Coronation Street, Cambridge, CB2 1HJ

School code: 3356 Age range: 4 to 11 PAN for 2021: 30

School type: Voluntary Aided

**Catchment area:** For information about your catchment school please visit www.cambridgeshire.gov.uk/admissions and check on My Cambridgeshire using the 'My House' tab.

#### **Oversubscription Criteria:**

Children who have a Statement of Special Educational Need (SEN) / Education Health and Care Plan (EHCP) that names the school will be admitted. NB. Those children with a statement of SEN / EHCP that does not name the school will be referred to the Statutory Assessment Team (SAT) to determine an appropriate place.

- 1. Children in Care (CIC) and Children who were previously in care (CIC) but ceased to be so by reason of adoption, a residence order (now known as a child arrangement order) or special guardianship order.
- 2. Children normally living in the catchment area, who have a sibling attending St Paul's at the time of admission.

- 3. Children normally living in the catchment area. Places will be offered in this category until either a total of 27 places have been taken by children with statements of Special Educational Need or in accordance with criteria 1 to 3 or else all applicants in this category have received an offer.
- 4. Children applying for a Church place. (NB: A Supplementary Information Form must be submitted)

Up to three Church places will be offered to children of families who specifically wish their children to be educated at a Church of England school. Parents applying on religious grounds must also submit a St Paul's Supplementary Information Form. All Church place applications with a completed Supplementary Information Form (SIF) submitted by the National Closing Date in January will be given priority over those SIFs submitted later.

These places will be prioritised in following order:

- (i) at the heart of their church;
- (ii) attached to their church;
- (iii) known to their church.

Within each of these categories applicants will be prioritised as follows:

- (a) St Paul's Church; the Parish Church;
- (b) St Barnabas' Church; the daughter church of St Paul's and also within the school catchment area.
- (c) other Church of England Churches.
- (d) other Christian Churches.
  - 5. Other children normally living in the catchment area (and not included in 3)
  - 6. Children not living within the catchment area who already have a sibling at St Paul's at the time of admission.
  - 7. Children applying for a Church place (and not already offered a place in 4).
  - 8. Any remaining applicants.

Where there is a need to prioritise within a category, children living nearest to the school, by the shortest straight line distance will be given priority. Please refer to the Glossary of Terms on pages 18 - 19 for further information.

# St Philip's C of E Primary School

Telephone: 01223 508707

2 Vinery Way, Cambridge, CB1 3DR

School code: 3358 Age range: 3 to 11 PAN for 2021: 45

School type: Voluntary Aided

**Catchment area:** For information about your catchment school please visit www.cambridgeshire.gov.uk/admissions and check on My Cambridgeshire using the 'My House' tab.

### **Oversubscription Criteria:**

Children who have a Statement of Special Educational Need (SEN) / Education Health and Care Plan (EHCP) that names the school will be admitted. NB. Those children with a statement of SEN / EHCP that does not name the school will be referred to the Statutory Assessment Team (SAT) to determine an appropriate place.

- 1. Children in Care (CIC) and Children who were previously in care (CIC) but ceased to be so by reason of adoption, a residence order (now known as a child arrangement order) or special guardianship order.
- 2. Children normally living in the catchment area who have siblings attending St Philip's at the time of admission.
- 3. Children normally living in the catchment area. Places will be offered in this category until a total of 41 places have been taken by children with Statements of SEN, or in accordance with criteria 1-3, or when all applicants in this category have received an offer.

4. Children applying for a Church place.

### (NB: A Supplementary Information Form must be submitted)

Up to four Church places will be offered to children of families who specifically wish their children to be educated at a Church of England school. **Parents applying on religious grounds must also submit a St Philip's Supplementary Information Form** which is available from the school.

These places will be prioritised in the following order:

- (a) Families at the heart of their church.
- (b) Families attached to their church.
- (c) Families known to their church.

Within each of these categories applicants will be prioritised as follows:

- (i) Families linked to St Philip's Church; the Parish Church.
- (ii) Families linked to other Church of England Churches.
- (iii) Families linked to other Christian Churches.
- 5. Other children normally living in the catchment area (and not included in 3).
- 6. Children not living in the catchment area who have a sibling at the school at the time of admission.
- 7. Children applying for a Church place (who were not offered a place under criterion 4).
- 8. Any remaining applicants.

Where there is a need to prioritise within a category, children living nearest to the school, by the shortest straight line distance will be given priority. Please refer to the Glossary of Terms on pages 18 - 19 for further information.

### **Trumpington Meadows Primary School**

**Telephone: 01223 840299 The Trumpington Federation** 

Kestrel Rise, Trumpington, Cambridge, CB2 9AY

School code: 2000 Age range: 4 to 11 PAN for 2021: 30

School type: Foundation, in federation with Fawcett Primary School

**Catchment area:** A new school to serve the new developments in, and around, Trumpington. For information about your catchment school please visit www.cambridgeshire.gov.uk/admissions and check on My Cambridgeshire using the 'My House' tab.

#### **Oversubscription Criteria:**

Children who have a Statement of Special Educational Need (SEN) / Education Health and Care Plan (EHCP) that names the school will be admitted. NB. Those children with a statement of SEN / EHCP that does not name the school will be referred to the Statutory Assessment Team (SAT) to determine an appropriate place.

- 1. Children in Care (CIC) and Children who were previously in care (CIC) but ceased to be so by reason of adoption, a residence order (now known as a child arrangement order) or special guardianship order.
- 2. Children living in the catchment area with a sibling at the school at the time of admission;
- 3. Children living in the catchment area;
- 4. Children living outside the catchment area who have a sibling at the school at the time of admission;
- 5. Children living outside the catchment area who have applied and been unable to gain a place at their Cambridgeshire catchment area school because of oversubscription;
- 6. Children who live outside the catchment area, but nearest the school as measured by a straight line.

In cases of equal merit in each set of criteria, priority will go to children living nearest the school as measured by a straight line. Please refer to the Glossary of Terms on pages 18 - 19 for further information.

### **Trumpington Park Primary School**

Telephone: 01223 491660

Hobson Avenue, Trumpington, Cambridge, CB2 9EG

School code: 2051 Age range: 4 to 11 PAN for 2021: 60 School type: Academy

The school has been built as a 3FE but has opened initially as a 2FE school with a PAN of 60.

**Catchment area:** This is a new school, which serves the community of Trumpington. For the purposes of the school catchment area this is defined as the area bounded to the west by the River Cam and M11, to the north and east by Vicar's Brook running to Long Road and then by the Cambridge to London Railway line and to the south by the Administrative Boundary of Cambridge City.

### **Oversubscription Criteria:**

If the school is oversubscribed, after the admissions of pupils with an Education, Health & Care place or Statement of Special Educational Needs naming the school, priority for admissions will be given to those children who meet the criteria set out below, in priority order:

- 1. Children in care, also looked after children (LAC), and children who were in care (CIC) but ceased to be so by reason of adoption, a child arrangement order (resident order) or special guardianship order.
- 2. Children with a sibling at the school at the time of admission and who live in the catchment area;
- 3. Children living in the catchment area;
- 4. Children living outside the catchment area who have a sibling at the school at the time of admission;
- 5. Children living outside the catchment area who have applied and been unable to gain a place at their Cambridgeshire catchment area school because of oversubscription;
- 6. Children who live out of catchment

In cases of merit in each set of criteria, priority will go to children living nearest the school as measured by a straight line. Please refer to the Glossary of Terms on pages 18 - 19 for further information.

# The University of Cambridge Primary School

Telephone: 01223 792440

**Eddington Avenue, Cambridge CB3 0QZ** 

School code: 2034 Age range: 4 to 11 PAN for 2021: 90 School type: Academy

### Oversubscription criteria

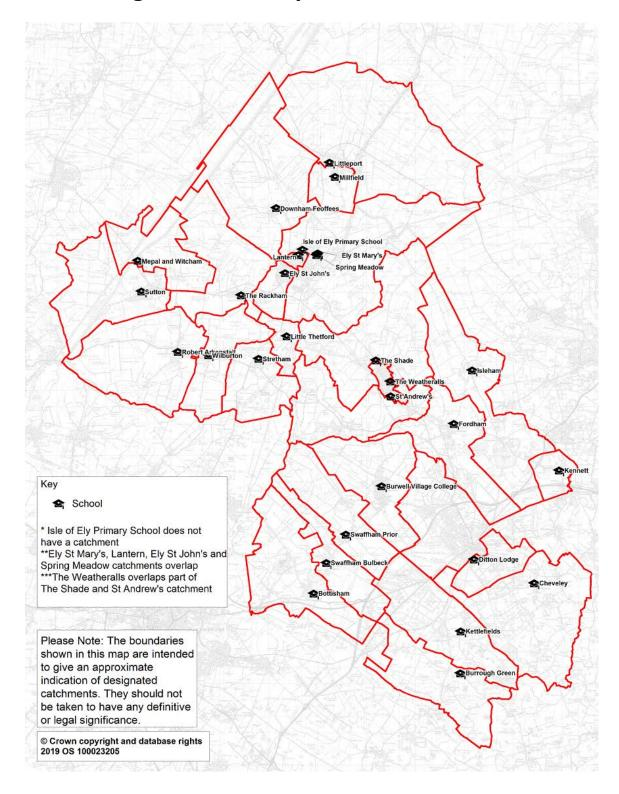
When the school is oversubscribed, after the admission of pupils with an Education, Health & Care plan or statement of special educational needs naming the school, priority for admission will be given to those children who meet the criteria set out below, in priority order:

- Children in care (CIC) and Children who were previously in care (CIC) but ceased to be so by reason of adoption; residence order (now known as Child Arrangements Order) or Special Guardianship Order. (A looked after child is a child who is (a) in the care of the local authority, or (b) being provided with accommodation by a local authority in the exercise of its social services functions (see the definition in Section 22 (1) of the Children Act 1989.)
- 2. Children eligible for the Pupil Premium. Children given priority under this criterion fall into the following category- children currently registered as eligible for free school means and children who have been registered as eligible for free school means at any point in the last 6 years. Parents who are applying and wish their applications to be considered under this criterion must complete a Supplementary Information Form. This form can be found on the school's website

<u>www.universityprimaryschool.org.uk</u> or may be requested from the school office and must be returned to the school by the national closing date 15 January 2021.

- 3. Children with siblings who are already on roll in the school and will still be on the roll when the child is admitted;
- 4. Children of school staff where:
- i) the member of staff has been employed at the school for two or more years at the time at which the application for admission to the school is made; or
- ii) the member of staff is recruited to fill a vacant post for which there is a demonstrable skill shortage
- 5. Children living in the catchment area;
- 6. Other children living outside the catchment area.

# **East Cambridgeshire Primary Schools**



### **Oversubscription Criteria for Community and Voluntary Controlled schools**

Children who have a Statement of Special Educational Need (SEN) / Education Health and Care Plan (EHCP) that names the school will be admitted. NB. Those children with a statement of SEN / EHCP that does not name the school will be referred to the Statutory Assessment Team (SAT) to determine an appropriate place.

- 1. Children in Care (CIC) and Children who were previously in care (CIC) but ceased to be so by reason of adoption, a residence order (now known as a child arrangement order) or special guardianship order;
- 2. Children who appear to have been in state care outside of England and ceases to be in state care as a result of being adopted.
- 3. Children living in the catchment area with a sibling at the school (or partner infant/junior school) at the time of admission;
- 4. Children living in the catchment area;
- 5. Children living outside the catchment area who have a sibling at the school (or partner infant/junior school) at the time of admission;
- 6. Children of members of staff, providing that they have been employed for a minimum of two years and/or are recruited to fill a vacant post for which there is a demonstrable skills shortage.
- 7. Children who live outside the catchment area, but nearest the school as measured by a straight line.

In cases of equal merit in each set of criteria, priority will go to children living nearest the school as measured by a straight line. Please refer to the Glossary of Terms on page pages 18 - 19 for further information.

# **Bottisham Primary School**

Telephone: 01223 811235

Beechwood Avenue, Bottisham, Cambridgeshire, CB25 9BE

School code: 2200 Age range: 3 to 11 PAN for 2021: 45 School type: Academy

Catchment Area: Bottisham, Lode and Stow-cum-Quy

### **Oversubscription Criteria:**

Children who have a Statement of Special Educational Need (SEN) / Education Health and Care Plan (EHCP) that names the school will be admitted. NB. Those children with a statement of SEN / EHCP that does not name the school will be referred to the Statutory Assessment Team (SAT) to determine an appropriate place.

- 1. Children in Care (CIC) and children who were previously in care (CIC) but ceased to be so by reason of adoption, a residence order (now known as a child arrangement order) or special guardianship order.;
- 2. Children living in the catchment area with a sibling at the school at the time of admission;
- 3. Children living in the catchment area;
- 4. Children living outside the catchment area who have a sibling at the school at the time of admission;
- 5. Children living outside the catchment area who have applied and been unable to gain a place at their Cambridgeshire catchment area school because of oversubscription;
- 6. Children who live outside the catchment area, but nearest the school as measured by a straight line.

In cases of equal merit in each set of criteria, priority will go to children living nearest the school as measured by a straight line. Please refer to the Glossary of Terms on pages 18 - 19 for further information.

# **Burrough Green C of E Primary School**

Telephone: 01638 507236

Bradley Road, Burrough Green, CB8 9NH

School code: 3004 Age range: 4 to 11 PAN for 2021: 15

School type: Voluntary controlled

Catchment Area: Burrough Green, Brinkley, Carlton and Westley Waterless.

Oversubscription Criteria: Please see page 42.

### **Burwell Village College (Primary)**

Telephone: 01638 613103

The Causeway, Burwell, Cambridgeshire, CB25 0DU

School code: 2327 Age range: 4 to 11 PAN for 2021: 90

School type: Community

Catchment Area: Burwell

Oversubscription Criteria: Please see page 42.

# **Cheveley C of E Primary School**

Tel: **01638 730273** 

1 Park Road, Cheveley, Newmarket, Suffolk, CB8 9DF

School code: 3009 Age range: 4 to 11 PAN for 2021: 20

School type: Voluntary controlled

Catchment Area: Cheveley, Ashley, Wood Ditton, Kirtling, Saxon Street, Broad Green, Upend

Oversubscription Criteria: Please see page 42.

# **Ditton Lodge Primary School**

Telephone: 01638 613001

St John's Avenue, Newmarket, Suffolk, CB8 8BL

School code: 2057 Age range: 4 to 11 PAN for 2021: 30 School type: Academy

**Catchment Area:** Crockfords Park, New Cheveley Road (odd numbers up to 99, even numbers up to 100), Ashley Road (residential area), Centre Drive and Duchess Drive.

#### **Oversubscription Criteria:**

Children who have a Statement of Special Educational Need (SEN) / Education Health and Care Plan (EHCP) that names the school will be admitted. NB. Those children with a statement of SEN / EHCP that does not name the school will be referred to the Statutory Assessment Team (SAT) to determine an appropriate place.

- 1. Children in Care (CIC) and Children who were previously in care (CIC) but ceased to be so by reason of adoption, a residence order (now known as a child arrangement order) or special guardianship order.
- 2. Children living in the catchment area with a sibling at the school at the time of admission;
- 3. Children living in the catchment area;
- 4. Children living outside the catchment area who have a sibling at the school at the time of admission;
- 5. Children living outside the catchment area who have applied and been unable to gain a place at their Cambridgeshire catchment area school because of oversubscription;
- 6. Children who live outside the catchment area, but nearest the school as measured by a straight line.

In cases of equal merit in each set of criteria, priority will go to children living nearest the school as measured by a straight line. Please refer to the Glossary of Terms on pages 18 - 19 for further information.

# **Downham Feoffees Primary Academy**

Telephone: 01353 699325

Main Street, Little Downham, CB6 2ST

School code: 2052 Age range: 4 to 11 PAN for 2021: 30 School type: Academy

Catchment Area: Little Downham and Pymoor

### **Oversubscription Criteria:**

Children who have a statement of special educational needs or an Education, Health and Care plan (EHCP) which names Downham Feoffees Primary Academy as the school will be admitted.

In the event of the number of applications received exceeding the Published Admission Number (PAN), priority for places will be allocated strictly against the following criteria in the order listed:

- (i) Children in Care, also known as Looked after Children (CIC, LAC, CLA) and children who were in care (CIC) but ceased to be so by reason of adoption, a child arrangement order (residence order) or a special guardianship order;
- (ii) Children whose home address is in the catchment area for the Academy with a sibling on role;
- (iii) Children whose home address is in the catchment area for the Academy;
- (iv) Children with an older brother or sister continuing at the school at the time of admission of the younger child;
- (v) Other children.

In cases of equal merit in each set of criteria, priority will go to children living nearest the school as measured by a straight line. Please refer to the Glossary of Terms on pages 18 - 19 for further information.

# **Ely St John's Community Primary School**

Telephone: 01353 612780 St John's Road, Ely, CB6 3BW

School code: 2444 Age range: 4 to 11 PAN for 2021: 60

School type: Community

**Catchment Area:** that part of Ely bounded by the south side of West Fen Road (odd numbers) to the junction with Downham Road, the south west side of Downham Road to the junction with St Mary's Street, the south side of St Mary's Street to the junction with Cambridge Road, the west side of Cambridge Rd (even numbers).

Oversubscription Criteria: Please see page 42.

# Ely St Mary's C of E Junior School

Telephone: **01353 662163 High Barns, Ely, CB7 4RB** 

School code: 3362 Age range: 7 to 11 PAN for 2021: 120 School type: Academy

**Catchment Area:** This comprises the ecclesiastical parishes of Ely, Chettisham and Stuntney (excluding the areas served by Ely St John's and the Lantern School).

### **Oversubscription Criteria:**

Children who have an Educational Health Care Plan (EHCP) that names the school will be admitted. NB Those children with an EHCP that does not name the school will be referred to Student Assessment to determine an appropriate place.

- 1. Children who are in care (CIC): children who were children in care (CIC) but ceased to be so because they were adopted (or became subject to a child arrangement order (resident order) or special guardianship order);
- 2. Children who appear to the admission authority of the school to have been in state care outside of England and ceased to be in state care as a result of being adopted\*.
- 3. Children who live in the catchment area who have a sibling at this school at the time of admission.
- 4. Children who live in the catchment area.
- 5. Children with a sibling in attendance at this school or Spring Meadow Infant and Nursery School at the time of admission, and who have been in attendance for at least a term prior to application but who live out of catchment.
- 6. Children who are in attendance at Spring Meadow Infant and Nursery School at the time of application and who have been in attendance for at least a term prior to application but who live out of catchment.
- 7. Children who live nearest to school by the shortest straight line distance.

In the case of equal merit priority will go to children living nearest to the school according to the shortest straight line distance. Please refer to the Glossary of Terms on pages 18 - 19 for further information.

The criteria above are not the same as for 2018-19 entry.

\*A child is regarded as having been in state care in a place outside of England if they were accommodated by a public authority, a religious organisation or any other provider of care whose sole purpose is to benefit society.

### **Fordham C of E Primary School**

Telephone: 01638 720296

Isleham Road, Fordham, Ely, CB7 5NL

School code: 3014 Age range: 4 to 11 PAN for 2021: 60

School type: Voluntary Controlled

Catchment Area: Fordham and Snailwell

Oversubscription Criteria: Please see page 42.

### **Isleham C of E Primary School**

Telephone: 01638 780336

Malting Lane, Isleham, Ely, CB7 5RZ

School code: 3022 Age range: 4 to 11 PAN for 2021: 30

School type: Voluntary controlled

Catchment Area: Isleham and Chippenham

Oversubscription Criteria: Please see page 42.

### Isle of Ely Primary School

Telephone: 01353 612818 School Road, Ely, CB6 2FG

School code: 2024 Age range: 3 to 11 PAN for 2021: 60 School type: Academy

Catchment Area: This school does not have a geographical catchment area.

### Oversubscription Criteria:

Children who have a statement of special educational needs or an Education, Health and Care Plan (EHCP) that names Isle of Ely Primary School will be admitted. NB: Those children with a statement of special educations needs or EHCP that does not name the school will be referred to the LA SEN Team to determine an appropriate place.

Children who have a statement of special educational or an EHCP fall outside the ordinary admissions system and therefore do not feature within the oversubscription criteria.

In the event of a year group being oversubscribed, and after the admission of pupils with a Statement of Special Educational Needs or an EHCP where the school is named, priority for admission will be given to those children who meet the criteria set out below, in order:-

- A: A Child in Care (CIC) or child who was previously in care (CIC) but immediately after being in care became subject to an adoption, child arrangements, or special guardianship order. A looked after child is a child who is (a) in the care of a local authority, or (b) being provided with accommodation by a local authority in the exercise of its social services functions (see definition in section 22(1) of the Children Act 1989.
- B: Children with a sibling attending the school at the time of application who is reasonably expected to still be attending the school at the proposed time of admission

C: Other children by distance from the school with priority for admission being given to those who live nearest to the school as measured by a straight line.

In cases of equal merit in each set of criteria, priority will go to children living nearest the school as measured by a straight line. Please refer to the Glossary of Terms on pages19 - 20 for further information.

### **Kennett Community Primary School**

Telephone: 01638 750386

98 Station Road, Kennett, CB8 7QQ

School code: 2021 Age range: 4 to 11 PAN for 2021: 15 School type: Academy

Catchment Area: Kennett

### **Oversubscription Criteria:**

All children whose statement of Special Educational Needs (SEN) or Education, Health and Care (EHC) plan names the school will be admitted before any other places are allocated.

If the school is not oversubscribed, all applicants will be offered a place.

In the event that the school receives more applications than the number of places it has available, places will be given to those children who meet any of the criteria set out below, in order until all places are filled.

- 1. Highest priority will be given to children in care (CIC) and all children previously in care who apply for a place at the school.
- 2. Priority will next be given to children living in the catchment area with siblings at the school. Siblings include step siblings, foster siblings, adopted siblings and other children living permanently at the same address. Priority will not be given to children with siblings who are former pupils of the school.
- 3. Children living in the catchment area.
- 4. Children living outside the catchment area with siblings at the school. Siblings include step siblings, foster siblings, adopted siblings and other children living permanently at the same address. Priority will not be given to children with siblings who are former pupils of the school.
- 5. Priority will next be given to children of staff at the school, in either of the following circumstances:
- a) The member of staff has been employed at the school for two or more years at the time at which the application for admission to the school is made, or
- b) The member of staff is recruited to fill a vacant post for which there is a demonstrable skill shortage.
- 6. Children living outside of the catchment area of the school.

In cases of equal merit, priority will go to the child closest to the school by the shortest straight line distance from the reference point of the home to the reference point of the school both as determined by the National Land and Property Gazetteer (NLPG). Please refer to the Glossary of Terms on pages19 - 20 for further information.

\* These criteria are not the same as for 2020-21.

### **Kettlefields Primary School**

Telephone: 01638 508360

Stetchworth Road, Dullingham, CB8 9UH

School code: 2442 Age range: 4 to 11 PAN for 2021: 20

School type: Community

Catchment Area: Dullingham, Stetchworth and Dullingham Ley National Stud

Oversubscription Criteria: Please see page 42.

### The Lantern Primary School

Telephone: 01353 664174 Nene Road, Ely, CB6 2WJ

Email: office@lanternprimary.org

School code: 3387 Age range: 4 to 11 PAN for 2021: 60 School type: Academy

**Catchment Area:** that part of Ely city which is bounded on the west by West Fen Road, on the south by the borders of Downham Road and Egremont Street, and on the east by Lynn Road, but excluding the cul de sacs which have their only roadway exit onto Lynn Road.

### **Oversubscription Criteria:**

Children who have a Statement of Special Educational Need (SEN) / Education Health and Care Plan (EHCP) that names the school will be admitted. NB. Those children with a statement of SEN / EHCP that does not name the school will be referred to the Statutory Assessment Team (SAT) to determine an appropriate place.

- 1. Children in Care (CIC) and children who were previously a child in care (CIC) but ceased to be so by reason of adoption, a residence order (now known as a child arrangement order) or special guardianship order.
- 2. Children living in the catchment area with a sibling at the school at the time of admission.
- 3. Children living in the catchment area.
- 4. Children living outside the catchment area who have a sibling at the school at the time of admission.
- 5. Children living outside the catchment area who have applied and been unable to gain a place at their Cambridgeshire catchment area school because of oversubscription;
- 6. Children who live outside the catchment area, but nearest the school as measured by a straight line.

In cases of equal merit in each set of criteria, priority will go to children living nearest the school as measured by a straight line.

# **Little Thetford C of E Primary School**

Telephone: 01353 649260

Green Hill, Little Thetford, Ely, CB6 3HD

School code: 3053 Age range: 4 to 11 PAN for 2021: 15

School type: Voluntary controlled

Catchment Area: Little Thetford

Oversubscription Criteria: Please see page 42.

### **Littleport Community Primary School**

Telephone: 01353 860235

Parsons Lane, Littleport, Ely, CB6 1JT

School code: 2074 Age range: 4 to 11 PAN for 2021: 60

School type: Community

Catchment Area: North and North West part of Littleport, Black Horse Drove, Hale Fen, Little Ouse,

Redmere, Shippea Hill and Burnt Fen

Oversubscription Criteria: Please see page 42.

# Mepal and Witcham C of E Primary School

Telephone: 01353 778300

Brangehill Lane, Mepal, Ely, CB6 2AL

School code: 2030 Age range: 4 to 11 PAN for 2021: 15 School type: Academy

Catchment Area: Mepal and Witcham

### **Oversubscription Criteria:**

Children who have a Statement of Special Educational Need (SEN) / Education Health and Care Plan (EHCP) that names the school will be admitted. NB. Those children with a statement of SEN / EHCP that does not name the school will be referred to the Statutory Assessment Team (SAT) to determine an appropriate place.

- 1. Children in Care (CIC) and Children who were previously in care (CIC) but ceased to be so by reason of adoption, a residence order (now known as a child arrangement order) or special guardianship order.
- 2. Children living in the catchment area with a sibling at the school at the time of admission.
- 3. Children living in the catchment area.
- 4. Children living outside the catchment area who have a sibling at the school at the time of admission.
- 5. Children living outside the catchment area who have applied and been unable to gain a place at their Cambridgeshire catchment area school because of oversubscription;
- 6. Children who live outside the catchment area, but nearest the school as measured by a straight line.

In cases of equal merit in each set of criteria, priority will go to children living nearest the school as measured by a straight line. Please refer to the Glossary of Terms on pages19 - 20 for further information.

# **Millfield Primary School**

Telephone: 01353 861612

Grange Lane, Littleport, Ely, CB6 1HW

School code: 2447 Age range: 4 to 11 PAN for 2021: 60 School type: Academy

**Catchment Area:** South and South East part of Littleport.

#### **Oversubscription Criteria:**

When the Academy is oversubscribed, after the admission of Children with Statements of Special Educational Needs (SEN) / Education, Health and Care plan (EHCP) where the Academy is named, priority for admission will be given to those children who meet the criteria set out below:

- a) A Child in Care (CIC) or child who was previously in care (CIC) but immediately after being in care became subject to an adoption, child arrangements, or special guardianship order. A looked after child is a child who is (a) in the care of a local authority, or (b) being provided with accommodation by a local authority in the exercise of its social services functions (see definition in section 22(1) of the Children Act 1989. Details of eligibility must be supplied by the allocated social worker or foster carer.
- b) Children for whom it is essential to be admitted to the Academy because of special circumstances to do with significant medical or social needs, which relate to the child or an immediate member of the child's family. Applications must be supported by medical evidence from a GP or hospital consultant, social worker or similar professional.
  - The supporting evidence should set out the particular reason why the Academy is the most suitable and the difficulties that would be caused if the child had to attend another school. This evidence must be sent to the Academy by the application closing date, for the applicant to be considered under this criterion.
- c) Children who, on the date of admission, will have a sibling (i.e. a natural brother or sister, or a half brother or sister, or a legally adopted brother or sister or half-brother or sister, or step brother or sister) who will be living with them at the same address and on roll of the Academy. Children will be considered under this criterion if they have a sibling who attends the Academy and who will continue to be on roll when the child joins the Academy.
- d) Children living nearest to the Academy within the catchment area of **South and South East part of Littleport**.
- e) Children living nearest to the Academy outside of the catchment area.

In cases of equal merit in each set of criteria, applicants will be considered under the tie-break process - see school admissions policy on their website for further details. Please refer to the Glossary of Terms on pages19 - 20 for further information.

# The Rackham C of E Primary School

Telephone: 01353 662436

Main Street, Witchford, Ely, CB6 2HQ

School code: 3058 Age range: 4 to 11 PAN for 2021: 45

School type: Voluntary controlled

Catchment Area: Coveney, Witchford, Wentworth, Wardy Hill, Wayhead

Oversubscription Criteria: Please see page 42.

# **Robert Arkenstall Primary School**

Telephone: 01353 740253

Camping Close, Haddenham, Ely, CB6 3UA

School code: 2070 Age range: 4 to 11 PAN for 2021: 40

School type: Community

Catchment Area: Aldreth and Haddenham and west to the Hundred Foot Drain

Oversubscription Criteria: Please see page 42.

### The Shade Primary School

Telephone: 01353 612948
The Shade, Soham, CB7 5DE

School code: 2008 Age range: 3 to 11 PAN for 2021: 30 School type: Academy

**Catchment Area:** The Shade Primary School serves the villages of Barway and Barcham and Soham town.

#### **Oversubscription Criteria:**

All children whose statement of Special Educational Needs (SEN) or Education, Health and Care (EHC) plan names the school will be admitted before any other places are allocated.

If the school is not oversubscribed, all applicants will be offered a place.

In the event that the school receives more applications than the number of places it has available, places will be given to those children who meet any of the criteria set out below, in order until all places are filled.

- 1. Highest priority will be given to children in care (CIC) and all children previously in care (CIC) who apply for a place at the school.
- 2. Priority will next be given to children with siblings at the school. Siblings include step siblings, foster siblings, adopted siblings and other children living permanently at the same address. Priority will not be given to children with siblings who are former pupils of the school.
- 3. Children living in the villages of Barway and Barcham.
- 4. Children living in Soham.
- 5. Priority will next be given to children of staff at the school, in either of the following circumstances: a) The member of staff has been employed at the school for two or more years at the time at which the application for admission to the school is made, or
- b) The member of staff is recruited to fill a vacant post for which there is a demonstrable skill shortage.
- 6. Children living outside of the catchment area of the school.

In cases of equal merit, priority will go to the child closest to the school by the shortest straight line distance from the reference point of the home to the reference point of the school both as determined by the National Land and Property Gazetteer (NLPG). **Please refer to the Glossary of Terms on pages19 - 20 for further information.** 

\* These criteria are not the same as for 2020-21.

### **Spring Meadow Infant School**

Telephone: 01353 664742 High Barns, Ely, CB7 4RB

School code: 2329 Age range: 3 to 7 PAN for 2021: 120 School type: Community

Catchment Area: Ely (excluding the area served by Ely St John's School and the Lantern School) including

Stuntney, Prickwillow, Chettisham and Queen Adelaide.

Oversubscription Criteria: Please see page 42.

### St Andrew's C of E Primary School

Telephone: 01353 720345

Sand Street, Soham, Ely, CB7 5AA

School code: 3083 Age range: 3 to 11 PAN for 2021: 60 School type: Academy

Catchment Area: St Andrew's C of E Primary School services the villages of Wicken, Upware and Padney and

Soham town.

#### **Oversubscription Criteria:**

Children who have a Statement of Special Educational Need (SEN) / Education Health and Care Plan (EHCP) that names the school will be admitted. NB. Those children with a statement of SEN / EHCP that does not name the school will be referred to the Statutory Assessment Team (SAT) to determine an appropriate place.

- 1. Children in Care (CIC) and children who were in care (CIC) but ceased to be so by reason of adoption, a child arrangement order (resident order) or special guardianship order.
- 2. Children who have a sibling at St Andrew's C of E Primary School at the time of admission;
- 3. Children living in the villages of Wicken, Upware and Padney and in the area to the south of Soham, known as Downfields. (The Downfields area of Soham is defined as Fordham Road to the south of the mini roundabout where Fordham Road meets Orchard Row, Orchard Row, Centre Road, Mistral Close, Windmill Close, Cornmills Road and Military Road.);
- Children living in Soham;
- 5. Children living outside of the catchment area of the school.

In cases of equal merit in each set of criteria, priority will go to children living nearest the school as measured by a straight line. Please refer to the Glossary of Terms on pages19 - 20 for further information.

# Stretham Primary School

Telephone: 01353 649271

Wood Lane, Stretham, Ely, CB6 3JN

School code: 2084 Age range: 4 to 11 PAN for 2021: 30

School type: Community

Catchment Area: Stretham

Oversubscription Criteria: Please see page 42.

### **Sutton C of E Primary School**

Telephone: **01353 778351 The Brook, Sutton, Ely, CB6 2PU** 

School code: 3052 Age range: 4 to 11 PAN for 2021: 45

School type: Voluntary controlled

Catchment Area: Sutton

Oversubscription Criteria: Please see page 42.

### Swaffham Bulbeck C of E Primary School

Telephone: 01223 811595

84 High Street, Swaffham Bulbeck, Cambridgeshire, CB25 OLX

School code: 3037 Age range: 3 to 11 PAN for 2021: 14 School type: Academy

**Catchment Area:** Swaffham Bulbeck but we warmly welcome students from our surrounding villages and the wider area where spaces are available. Please contact the school for further information.

### **Oversubscription Criteria:**

Children who have a Statement of Special Educational Need (SEN) / Education Health and Care Plan (EHCP) that names the school will be admitted. NB. Those children with a statement of SEN / EHCP that does not name the school will be referred to the Statutory Assessment Team (SAT) to determine an appropriate place.

- 1. Children in Care (CIC) and children who were in care (CIC) after but ceased to be so by reason of adoption, a residence order (now known as a child arrangement order) or special guardianship order;
- 2. Children living in the catchment area with a sibling at the school at the time of admission;
- 3. Children living in the catchment area;
- 4. Children living outside the catchment area who have a sibling at the school at the time of admission;
- 5. Children living outside the catchment area who have applied and been unable to gain a place at their Cambridgeshire catchment area school because of oversubscription;
- 6. Children who live outside the catchment area, but nearest the school as measured by a straight line.

In cases of equal merit in each set of criteria, priority will go to children living nearest the school as measured by a straight line. Please refer to the Glossary of Terms on pages 18 - 19 for further information.

# Swaffham Prior C of E Primary School

Telephone: 01638 741529

Station Road, Swaffham Prior, Cambridgeshire, CB25 OLG

School code: 2081 Age range: 4 to 11 PAN for 2021: 17 School type: Academy

Catchment Area: Swaffham Prior, Reach, part of Upware Fen

#### **Oversubscription Criteria:**

Children who have a Statement of Special Educational Need (SEN) / Education Health and Care Plan (EHCP) that names the school will be admitted. NB. Those children with a statement of SEN / EHCP that does not name the school will be referred to the Statutory Assessment Team (SAT) to determine an appropriate place.

- Children in Care (CIC) and children who were in care (CIC) but ceased to be so by reason of adoption, a residence order (now known as a child arrangement order) or special guardianship order;
- 2. Children living in the catchment area with a sibling at the school at the time of admission;
- 3. Children living in the catchment area;
- 4. Children living outside the catchment area who have a sibling at the school at the time of admission;
- Children living outside the catchment area who have applied and been unable to gain a place at their Cambridgeshire catchment area school because of oversubscription;
- 6. Children who live outside the catchment area, but nearest the school as measured by a straight line.

In cases of equal merit in each set of criteria, priority will go to children living nearest the school as measured by a straight line. Please refer to the Glossary of Terms on pages 18 - 19 for further information.

### The Weatheralls Primary School

Telephone: 01353 720456

Pratt Street, Soham, Ely, CB7 5BH

School code: 2049 Age range: 3 to 11 PAN for 2021: 90 School type: Academy

Catchment Area: The Weatheralls Primary School serves Soham town.

### **Oversubscription Criteria:**

All children whose statement of Special Educational Needs (SEN) or Education, Health and Care (EHC) plan names the school will be admitted before any other places are allocated.

If the school is not oversubscribed, all applicants will be offered a place.

In the event that the school receives more applications than the number of places it has available, places will be given to those children who meet any of the criteria set out below, in order until all places are filled.

- 1. Highest priority will be given to children in care (CIC) and all children previously in care (CIC) who apply for a place at the school.
- 2. Priority will next be given to children with siblings at the school. Siblings include step siblings, foster siblings, adopted siblings and other children living permanently at the same address. Priority will not be given to children with siblings who are former pupils of the school.
- 3. Children living in Soham.
- 4. Priority will next be given to children of staff at the school, in either of the following circumstances: a) The member of staff has been employed at the school for two or more years at the time at which the application for admission to the school is made, or
- b) The member of staff is recruited to fill a vacant post for which there is a demonstrable skill shortage
- 5. Children living outside of the catchment area of the school.

In cases of equal merit, priority will go to the child closest to the school by the shortest straight line distance from the reference point of the home to the reference point of the school both as determined by the National Land and Property Gazetteer (NLPG). Please refer to the Glossary of Terms on pages 18 - 19 for further information.

# Wilburton C of E Primary School

Telephone: 01353 740269

Carpond Lane, Wilburton, Ely, CB6 3RJ

School code: 3054 Age range: 4 to 11 PAN for 2021: 20

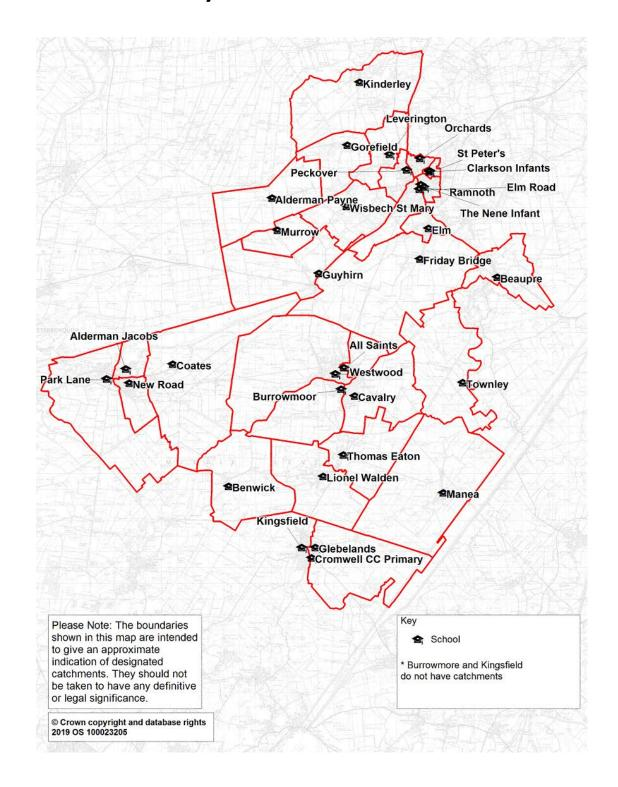
School type: Voluntary controlled

Catchment Area: Wilburton

Oversubscription Criteria: Please see page 42.

<sup>\*</sup> These criteria are not the same as for 2020-21.

# **Fenland Primary Schools**



### **Oversubscription Criteria for Community and Voluntary Controlled schools**

Children who have a Statement of Special Educational Need (SEN) / Education Health and Care Plan (EHCP) that names the school will be admitted. NB. Those children with a statement of SEN / EHCP that does not name the school will be referred to the Statutory Assessment Team (SAT) to determine an appropriate place.

- 1. Children in Care (CIC) and Children who were previously in care (CIC) but ceased to be so by reason of adoption, a residence order (now known as a child arrangement order) or special guardianship order;
- 2. Children who appear to have been in state care outside of England and ceases to be in state care as a result of being adopted.
- 3. Children living in the catchment area with a sibling at the school (or partner infant/junior school) at the time of admission;
- 4. Children living in the catchment area;
- 5. Children living outside the catchment area who have a sibling at the school (or partner infant/junior school) at the time of admission;
- 6. Children of members of staff, providing that they have been employed for a minimum of two years and/or are recruited to fill a vacant post for which there is a demonstrable skills shortage.
- 7. Children who live outside the catchment area, but nearest the school as measured by a straight line.

In cases of equal merit in each set of criteria, priority will go to children living nearest the school as measured by a straight line. Please refer to the Glossary of Terms on pages 18 - 19 for further information.

### **Alderman Jacobs School**

Telephone: 01733 202403

Drybread Road, Whittlesey, PE7 1XJ

School code: 2087 Age range: 3 to 11 PAN for 2021: 90 School type: Academy

**Catchment Area:** Alderman Jacobs Primary School serves the catchment area of Whittlesey: Kings Dyke, as far west as Horsey Toll, Pondersbridge as far south and including Oilmills Road, Whittlesey town and the area of the parish as far east and including 311 Eastrea Road and Lattersley Hill Farm but also welcomes applicants from a wider area if spaces are available. .

### **Oversubscription Criteria:**

Children who have a statement of special educational needs, or education, health and care plan that names the school. (Those children with a statement of special educational needs that does not name the school will be referred to Student Assessment to determine an appropriate place)

- 1. Children in Care (CIC) and children who were in care (CIC) but ceased to be so by reason of adoption, a residence, or care arrangements order or special guardianship order)
- Children with a serious or life-threatening medical condition; or children where there are sensitive and/or serious individual and /or family circumstances; which in any case makes attendance at this school essential
- 3. Children of staff employed by the Academy Trust of Alderman Jacobs School, subject to the conditions in note 2.
- 4. Children who reside in the Whittlesey catchment area and who have a sibling attending the school at the time of admission.
- 5. Children who reside in the Whittlesey catchment area but do not have a sibling attending the school at the time of admission.
- 6. Children who reside outside the Whittlesey catchment area with a sibling already attending Alderman Jacobs School.
- 7. Children who reside outside the Whittlesey catchment area but do not have a sibling attending the school at the time of admission.

In cases of equal merit in each set of criteria, priority will go to children living nearest the school as measured by a straight line. Please refer to the Glossary of Terms on pages 18 - 19 for further information.

#### Note 1.

- 1. If an application is made on medical or other grounds as specified in criterion 2 of the admissions policy:
  - If, at the time of application, a child has a serious or life-threatening medical condition which the
    parent considers makes attendance at this school essential, this must be stated on the application
    form and will only
    - be considered if substantive medical evidence is attached. Please note: a letter from a GP will not normally be deemed as sufficient medical evidence. The Directors reserve the right to consult with their own or
    - Local Authority medical advisors.
  - If there are sensitive and/or serious individual and/or family circumstances which the parent considers makes attendance at this school essential, these must be stated on the application form.

Substantive evidence will need to be provided at the time of application, such as a report from a support service.

#### Note 2

There are two possible conditions.

- The member of staff must have been employed on a continuous basis at the school for two or more years. For normal round admissions the date that will be used to assess the length of time that a member of staff has
  - been employed will be the closing date for applications.
- A member of staff is recruited to fill a vacant post for which, in the opinion of the Directors, there is a
  demonstrable skill shortage. Applicants who wish to apply for a place under this criterion must
  complete a Supplementary Information Form relating to this criterion, obtainable from the
  Admissions Officer.

# **Alderman Payne Primary School**

Telephone: 01945 700275

Main Road, Parson Drove, Wisbech, PE13 4JA

School code: 2083 Age range: 4 to 11 PAN for 2021: 15

School type: Community

**Catchment Area:** Parson Drove village and surrounding area bounded by the Fenland District boundary (Gold Dyke) in the west; the Lincolnshire border up to and including Marshall Bank in the north; Sealey Lane and Highfield Corner in the east; and the parish boundary including Silvers Lane north of the crossroads in the south.

Oversubscription Criteria: Please see page 57.

# All Saints Inter Church (RC/CofE) Primary School

Telephone: 01354 659000 County Road, March, PE15 8ND

School code: 3383 Age range: 4 to 11 PAN for 2021: 30 School type: Academy **Catchment Area:** The area of March bounded by the north side of Creek Rd to its junction with St. John's Rd, north side of St. John's Rd, east side of Station Rd, north side of County Rd, east side of Robin Goodfellow's Lane to Lime Grove to Norwood Rd from the rail crossing to Elm Rd, east side of Elm Rd.

# NB: A Supplementary Information Form must be completed for all those wishing to apply under the school's religious criteria

#### **Oversubscription Criteria:**

Children who have a Statement of Special Educational Need (SEN) / Education Health and Care Plan (EHCP) that names the school will be admitted. NB. Those children with a statement of SEN / EHCP that does not name the school will be referred to the Statutory Assessment Team (SAT) to determine an appropriate place.

# A <u>maximum</u> of 15 of the 30 places will be allocated in order of priority under categories 1-6 and the remainder in order of priority under categories 7-10.

Priority in all categories will be given to

- (i) Children in care (CIC) and children who were in care (CIC) but ceased to be so by reason of adoption, resident order or special guardianship order;
- (ii) children with a sibling\* attending the school at the time of admission (the highest number of siblings will take priority).

A sibling is a brother, sister, step-brother, step-sister, adopted or foster child living in the same household. In a tie-break situation, the highest number of siblings at All Saints will determine priority.

In church criteria 1 and 2, priority in a tie-break will go first to:

- Parent(s)/guardian(s) attending church weekly
- Child attending church weekly
- Parent(s)/guardian(s) attending church monthly
- Child attending church monthly
- Grandparents attending church weekly (this category can only be used if parents do not attend)
- Irregular attenders, e.g. Easter and Christmas.

### CHURCH CRITERIA (maximum 15 places) - see notes A & B

- 1. Baptised children of practicing members of the CofE/RC Church with a sibling in the school;
- 2. Baptised children of practicing members of the CofE/RC Church;
- 3. Children of practicing members of Christian denominations whose Church is a member of Churches Together in England (list available on application) with a sibling in the school;
- 4. Children of practicing members of Christian denominations whose Church is a member of Churches Together in England (list available on application);
- 5. Children whose parents are practicing members of other faiths, who wish their children to participate in the ethos and practices of our school with a sibling in the school;
- 6. Children whose parents are practicing members of other faiths, who wish their children to participate in the ethos and practices of our school.

### CATCHMENT CRITERIA (minimum 15 places) - see note C

### The remainder of available places will be allocated as follows:

- 7. Children living within the catchment area with a sibling in the school;
- 8. Children outside the catchment area with a sibling in the school;
- 9. Children living within the catchment area;
- 10. Children outside the catchment area.

If applying for admission for a child who has a sibling attending the school, you should be aware that for admission in criteria 1 to 6, current church/faith attendance is necessary.

In criteria 7, 8, 9 10, priority in a tie-break will go to children living nearest the school by the shortest straight line distance. Please refer to the Glossary of Terms on pages 18 - 19 for further information.

#### Note A:

A confidential reference from the priest, minister or leader of the religious community to confirm frequency of attendance, will be required for consideration under church criteria 1-4. Where relevant, the child's baptism certificate should accompany the application.

#### Note B:

Practicing membership under church criteria 1-4 will be determined by frequency of attendance by the person(s), confirmed by a letter from the priest/minister or leader, as defined in the tie-break, firstly weekly, secondly monthly and thirdly for major religious festivals, such as Easter and Christmas. For criteria 5 and 6, such practice must be in accordance with the usual discipline of that faith.

#### Note C:

The school may lawfully withdraw an offer of a place where a fraudulent or intentionally misleading claim of residency in the catchment area is made and effectively denies a place to a child with a stronger claim. Where a child lives with parents with shared responsibility, each for part of the week, the home address for admission purposes is where the child lives most from Monday to Friday.

### **Beaupre Community Primary School**

Telephone: 01945 772439

Church Drove, Outwell, Wisbech, PE14 8RH

School code: 2082 Age range: 4 to 11 PAN for 2021: 30

School type: Community

Catchment Area: Outwell

Oversubscription Criteria: Please see page 57.

# **Benwick Primary School**

Telephone: 01354 677266

High Street, Benwick, March PE15 0XA

School code: 2060 Age range: 4 to 11 PAN for 2021: 20

School type: Community

Catchment Area: Benwick Village and surrounding area including Floods Ferry south of Floods Drain, Parson

Land Drove, New World Drove and Dykemoor Drove

Oversubscription Criteria: Please see page 57.

# **Burrowmoor Primary School**

Telephone: 01354 652330

**Burrowmoor Road, March PE15 9RP** 

School code: 2076 Age range: 2 to 11 PAN for 2021: 60 School type: Academy **Catchment Area:** This school does not have a geographical catchment area.

#### **Oversubscription Criteria:**

Children who have a statement of special educational needs or an Education, Health and Care Plan (EHCP) that names Burrowmoor Primary School will be admitted. NB: Those children with a statement of special educations needs or EHCP that does not name the school will be referred to the LA SEN Team to determine an appropriate place.

Children who have a statement of special educational or an EHCP fall outside the ordinary admissions system and therefore do not feature within the oversubscription criteria

In the event of a year group being oversubscribed, and after the admission of pupils with a Statement of Special Educational Needs or an EHCP where the school is named, priority for admission will be given to those children who meet the criteria set out below, in order:-

- A: A Child in Care (CIC) or child who was previously in care (CIC) but immediately after being in care became subject to an adoption, child arrangements, or special guardianship order. A looked after child is a child who is (a) in the care of a local authority, or (b) being provided with accommodation by a local authority in the exercise of its social services functions (see definition in section 22(1) of the Children Act 1989.
- B: Children with a sibling attending the school at the time of application who is reasonably expected to still be attending the school at the proposed time of admission
- C: Other children by distance from the school with priority for admission being given to those who live nearest to the school as measured by a straight line.

In cases of equal merit in each set of criteria, priority will go to children living nearest the school as measured by a straight line. Please refer to the Glossary of Terms on pages 18 - 19 for further information.

# **Cavalry Primary School**

Telephone: 01354 652814 Cavalry Drive, March PE15 9EQ

School code: 2206 Age range: 4 to 11 PAN for 2021: 60 School type: Academy

**Catchment Area:** The area of March south of River Nene, east of B1101 including Coleseed Road, Rodhams Road, Bedlam Road and Hook Road but not including Hook.

### **Oversubscription Criteria:**

When the Academy is oversubscribed, after the admission of Children with Statements of Special Educational Needs (SEN) / Education, Health and Care plan (EHCP) where the Academy is named, priority for admission will be given to those children who meet the criteria set out below:.

- a) A Child in Care (CIC) or child who was previously in care (CIC) but immediately after being in care became subject to an adoption, child arrangements, or special guardianship order. A looked after child is a child who is (a) in the care of a local authority, or (b) being provided with accommodation by a local authority in the exercise of its social services functions (see definition in section 22(1) of the Children Act 1989. *Details of eligibility must be supplied by the allocated social worker or foster carer.*
- b) Children for whom it is essential to be admitted to the Academy because of special circumstances to do with significant medical or social needs, which relate to the child or an immediate member of the child's family. Applications must be supported by medical evidence from a GP or hospital consultant, social worker or similar professional.
- i i The supporting evidence should set out the particular reason why the Academy is the most

suitable and the difficulties that would be caused if the child had to attend another school. This evidence must be sent to the Academy by the application closing date, for the applicant to be considered under this criterion.

- c) Children who, on the date of admission, will have a sibling (i.e. a natural brother or sister, or a half brother or sister, or a legally adopted brother or sister or half-brother or sister, or step brother or sister) who will be living with them at the same address and on roll of the Academy. Children will be considered under this criterion if they have a sibling who attends the Academy and who will continue to be on roll when the child joins the Academy.
- d) Children of staff, where the member of staff has been employed by the Academy for 2 or more years at the time of application, or the member of staff was recruited to fill a vacant post for which there is a demonstrable skill shortage.
- e) Children living nearest the Academy within the catchment area of March south of River Nene, east of B1101 including Coleseed Road, Rodhams Road, Bedlam Road and Hook Road but not including Hook.
- f) Children living nearest the Academy outside of the catchment area.

In cases of equal merit in each set of criteria, priority will go to children living nearest the school as measured by a straight line. Please refer to the Glossary of Terms on pages 18 - 19 for further information.

### **Clarkson Infant School**

Telephone: 01945 584867

Trafford Road, Wisbech, PE13 2ES

School code: 2091 Age range: 2 to 7 PAN for 2021: 60

School type: Community

**Catchment Area:** That area of Wisbech enclosed by but not including Clarkson Avenue in the south; Lynn Rd even numbers from 100 upwards to the Norfolk border in the west and north; and by the Norfolk border to and including Chapnall Rd and roads leading off; Stow Rd numbers 1-80; and roads north of Staithe Rd but not including Staithe Rd.

Oversubscription Criteria: Please see page 57.

# **Coates Primary School**

Telephone: 01733 840527

The Fold, Coates, Whittlesey, PE7 2BP

School code: 2065 Age range: 4 to 11 PAN for 2021: 30

School type: Community

**Catchment Area:** Coates and Eastrea villages and the surrounding area, east to Goosetree Estate, north of the 20' river, south to the river Nene, and west to 384 Eastrea Road, Whittlesey. Turves village and the surrounding area including Plantation Farm (Benwick) Angle Bridge, Cock Bank, Burnt House Drove, Quakers Drove, Beggars Bridge Farm and Duncombes Road (south of the 20' river)

Oversubscription Criteria: Please see page 57.

# **Cromwell Community College-Primary**

Telephone: 01354 692193

Wenny Road, Chatteris, Cambridgeshire, PE16 6UU

www.cromwellcc.org.uk

School code: 9910 Age range: 3 to 19 PAN for 2021: 30 School type: Academy

In September 2021 Cromwell Community College will be opening a new primary phase of education making this the first all-through school in the Cambridgeshire Local Authority area. This means that children joining the school in the primary phase will automatically transfer to the college in Year 7, secondary phase, without the need for further application.

Primary-aged children will be educated in a new purpose built school, separate to, but located within the grounds of the existing secondary school.

Admission to the school in the year of opening, September 2021, will be to Reception Year only.

Further information can be obtained from the school.

**Designated Catchment area for transport purposes only:** The school does not operate a catchment area for the purposes of school admissions. For further information about eligibility please check the Cambridgeshire Home to School Transport Policy.

#### **Oversubscription Criteria:**

Children who have a statement of special educational needs or an Education Health and Care Plan (EHCP) that names the school will be admitted.

NB. Those children with a statement of special educational needs or education health and care plan that does not name the school will be referred to the Statutory Assessment Team (S.A.T) to determine an appropriate place.

In the event of a year group being oversubscribed, and after the admission of pupils with a Statement of Special Educational Needs or an EHCP where the school is named, priority for admission will be given to those children who meet the criteria set out below, in order: -

- A. A Child in Care (CIC) or child who was previously in care (CIC) but immediately after being in care became subject to an adoption, child arrangements, or special guardianship order. A looked after child is a child who is (a) in the care of a local authority, or (b) being provided with accommodation by a local authority in the exercise of its social services functions (see definition in section 22(1) of the Children Act 1989.
- B. Children with a sibling attending the school at the time of application who is reasonably expected to still be attending the school at the proposed time of admission
- C. Other children by distance from the school with priority for admission being given to those who live nearest to the school as measured by a straight line.

In cases of equal merit priority will go to children living nearest the school by shortest straight line distance. Please refer to the Glossary of Terms on Page 18-19 of this guide for further information.

# **Elm C of E Primary School**

Telephone: 01945 860295

Main Road, Elm, Wisbech, PE14 0AG

School code: 3046 Age range: 4 to 11 PAN for 2021: 30 School type: Academy

**Catchment Area:** Elm village and surrounding area bounded by the county border in the east, the A47 Wisbech bypass in the north (excluding the New Bridge Lane Caravan site) to the rail crossing, the railway in the west, in the south of the Elm parish boundary including Begdale.

#### **Oversubscription Criteria:**

Children who have a Statement of Special Educational Need (SEN) / Education Health and Care Plan (EHCP) that names the school will be admitted. NB. Those children with a statement of SEN / EHCP that does not name the school will be referred to the Statutory Assessment Team (SAT) to determine an appropriate place.

- 1. Children in Care (CIC) and Children who were previously in care (CIC) but ceased to be so by reason of adoption, a residence order (now known as a child arrangement order) or special guardianship order.
- 2. Children living in the catchment area with a sibling at the school at the time of admission;
- 3. Children living in the catchment area;
- 4. Children living outside the catchment area who have a sibling at the school at the time of admission;
- 5. Children living outside the catchment area who have applied and been unable to gain a place at their Cambridgeshire catchment area school because of oversubscription;
- 6. Children who live outside the catchment area, but nearest the school as measured by a straight line.

In cases of equal merit in each set of criteria, priority will go to children living nearest the school as measured by a straight line. Please refer to the Glossary of Terms on pages 18 - 19 for further information.

# **Elm Road Primary School**

Telephone: 01945 584591 Elm Road, Wisbech, PE13 2TB

School code: 2092 Age range: 4 to 11 PAN for 2021: 30 School type: Academy

**Catchment Area:** The area of Wisbech east of the River Nene bounded to the north by Freedom Bridge and Churchill Road, to the east by the western side of Churchill Road and Elm High Road to the Norfolk border and including Elm Low Road to the junction of Low Road, Elm the north end of Halfpenny Lane, Newbridge Lane, Redmoor Lane (west end), Broad Drove, Crooked Bank, Chalk Lane and Nettle Bank.

### **Oversubscription Criteria:**

When the Academy is oversubscribed, after the admission of Children with Statements of Special Educational Needs (SEN) / Education, Health and Care plan (EHCP) where the Academy is named, priority for admission will be given to those children who meet the criteria set out below:

- a) A Child in Care (CIC) or child who was previously in care (CIC) but immediately after being in care became subject to an adoption, child arrangements, or special guardianship order. A looked after child is a child who is (a) in the care of a local authority, or (b) being provided with accommodation by a local authority in the exercise of its social services functions (see definition in section 22(1) of the Children Act 1989. Details of eligibility must be supplied by the allocated social worker or foster carer.
- b) Children for whom it is essential to be admitted to the Academy because of special circumstances do with significant medical or social needs, which relate to the child or an immediate member of the child's family. Applications must be supported by medical evidence from a GP or hospital consultant, social worker or similar professional.
  - The supporting evidence should set out the particular reason why the Academy is the most suitable and the difficulties that would be caused if the child had to attend another School.
     This evidence must be sent to the Academy by the application closing date, for the applicant to be considered under this criterion.
- c) Children who, on the date of application, have a sibling (i.e. a natural brother or sister, or a half brother or sister, or a legally adopted brother or sister or half-brother or sister, or step brother or sister) who is living with them at the same address and on roll of the Academy.
- d) Children of staff, where the member of staff has been employed by the Academy for 2 or more years at the time of application, or the member of staff was recruited to fill a vacant post for which there is a demonstrable skill shortage.
- e) Children living nearest the Academy within the catchment area of Wisbech east of the River Nene bounded to the north by Freedom Bridge and Churchill Road, to the east by the western side of Churchill Road and Elm High Road to the Norfolk border and including Elm Low Road to the junction of Low Road, Elm, the north end of Halfpenny Lane, Newbridge Lane, Redmoor Lane (west end), Broad Drove, Crooked Bank, Chalk Lane and Nettle Bank.
- f) Children living nearest the Academy outside of the catchment area.

Distance will be calculated using a straight line (as the crow flies) measurement from the reference point of the child's home address to the reference point of the Academy. Please refer to the Glossary of Terms on pages 18 - 19 for further information.

# **Friday Bridge Primary School**

Telephone: 01945 860220

Maltmas Drove, Friday Bridge, Wisbech, PE14 0HW

School code: 2068 Age range: 4 to 11 PAN for 2021: 17

School type: Community

**Catchment Area:** Friday Bridge village, and surrounding area including; Chain Bridge north of Gravel House; Coldham; Stags Holt; Laddus Drove; Needham Bank Jew House Cottages (Belt Drove); Long Drove; Waldersea and Fridaybridge Road North to Back Road.

Oversubscription Criteria: Please see page 57.

### **Glebelands Primary School**

Telephone: 01354 695915

Farriers Gate, Chatteris, PE16 6EZ

School code: 2448 Age range: 4 to 11 PAN for 2021: 60 School type: Academy

**Catchment Area:** The east side of Chatteris to include New Road and all distributor roads to its junction with High Street, east side of High Street south of New Road to the fork of Wood Street/Wenny Road, Wenny Road, Wenny Estate and Cricketers Way Estate.

#### **Oversubscription Criteria:**

Children who have a Statement of Special Educational Need (SEN) / Education Health and Care Plan (EHCP) that names the school will be admitted. NB. Those children with a statement of SEN / EHCP that does not name the school will be referred to the Statutory Assessment Team (SAT) to determine an appropriate place.

- 1. Children in Care (CIC) and Children who were previously in care (CIC) but ceased to be so by reason of adoption, a residence order (now known as a child arrangement order) or special guardianship order.
- 2. Children living in the catchment area with a sibling at the school at the time of admission;
- 3. Children living in the catchment area;
- 4. Children living outside the catchment area who have a sibling at the school at the time of admission;
- 5. Children living outside the catchment area who have applied and been unable to gain a place at their Cambridgeshire catchment area school because of oversubscription;
- 6. Children who live outside the catchment area, but nearest the school as measured by a straight line.

In cases of equal merit in each set of criteria, priority will go to children living nearest the school as measured by a straight line. Please refer to the Glossary of Terms on pages 18 - 19 for further information.

# **Gorefield Primary School**

Telephone: 01945 870321

69 High Road, Gorefield, Wisbech, PE13 4NB

School code: 2067 Age range: 4 to 11 PAN for 2021: 17 School type: Academy

**Catchment Area:** Gorefield village and surrounding area north to North Level Main Drain and Fitton End; west to include Harold Bridge and as far but not including Seeley's Lane; south to but not including Leverington Common; east to but not including Mays Lane.

### **Oversubscription Criteria:**

Children who have a Statement of Special Educational Need (SEN) / Education Health and Care Plan (EHCP) that names the school will be admitted. NB. Those children with a statement of SEN / EHCP that does not name the school will be referred to the Statutory Assessment Team (SAT) to determine an appropriate place.

- 1. Children in Care (CIC) and Children who were previously in care (CIC) but ceased to be so by reason of adoption, a residence order (now known as a child arrangement order) or special guardianship order.
- 2. Children who have been in state care outside of England and ceased to be in state care as a result of being adopted.
- 3. Children living in the catchment area with a sibling at the school at the time of admission;

- 4. Children living in the catchment area;
- 5. Children living outside the catchment area who have a sibling at the school at the time of admission;
- 6. Other children

In cases of equal merit in each set of criteria, priority will go to children living nearest the school as measured by a straight line. Please refer to the Glossary of Terms on pages 18 - 19 for further information.

### **Guyhirn C of E Primary School**

Telephone: 01945 450247

High Road, Guyhirn, Wisbech, PE13 4ED

School code: 3056 Age range: 4 to 11 PAN for 2021: 12 School type: Academy

**Catchment Area:** Guyhirn village and the surrounding area including Thorney Toll, Turf Fen Caravan Site, Bishops Lands Drove, Gull Drove, Plash Drove, Folly's Drove, Tholomas Drove, Mouth (Mouse) Land, North Brink to Cold Harbour Corner, Rings End, Black Drove and Nene Way up to but not including Cold Harbour Corner.

### **Oversubscription Criteria:**

Children who have a Statement of Special Educational Need (SEN) / Education Health and Care Plan (EHCP) that names the school will be admitted. NB. Those children with a statement of SEN / EHCP that does not name the school will be referred to the Statutory Assessment Team (SAT) to determine an appropriate place.

- 1. Children in Care (CIC) and Children who were previously in care (CIC) but ceased to be so by reason of adoption, a residence order (now known as a child arrangement order) or special guardianship order;
- 2. Children living in the catchment area with a sibling at the school at the time of admission;
- 3. Children living in the catchment area;
- 4. Children living outside the catchment area who have a sibling at the school at the time of admission;
- 5. Children living outside the catchment area who have applied and been unable to gain a place at their Cambridgeshire catchment area school because of oversubscription;
- 6. Children who live outside the catchment area, but nearest the school as measured by a straight line.

In cases of equal merit in each set of criteria, priority will go to children living nearest the school as measured by a straight line. Please refer to the Glossary of Terms on pages 18 - 19 for further information.

# **Kinderley Primary School**

Telephone: **01945 870374** 

Church Lane, Tydd St Giles, Wisbech, PE13 5LG

School code: 2331 Age range: 2 to 11 PAN for 2021: 13

School type: Community

**Catchment Area:** Tydd St Giles village and the surrounding area bounded by the Lincolnshire border to the west and north and by the North Level Main Drain to the south and east. Newton village and the surrounding area bounded in the west by Block Drove; in the north by the North Level Main Drain to the Lincolnshire and Norfolk borders; and in the south by, and including Ferry Lane, Sutton Road, to and including Littler Ramper and thereafter south to, but not including, Fitton End. The catchment area also includes Foul Anchor, Four Gotes and Fenland area of Tydd Gote.

Oversubscription Criteria: Please see page 57.

# **Kingsfield Primary School**

Telephone: **01354 692323** 

Burnsfield Street, Chatteris, PE16 6ET

School code: 2026 Age range: 2 to 11 PAN for 2021: 60 School type: Academy

**Catchment Area:** This school does not have a geographical catchment area.

### **Oversubscription Criteria:**

Children who have a statement of special educational needs or an Education, Health and Care Plan (EHCP) that names Kingsfield Primary School will be admitted. NB: Those children with a statement of special educations needs or EHCP that does not name the school will be referred to the LA SEN Team to determine an appropriate place.

Children who have a statement of special educational or an EHCP fall outside the ordinary admissions system and therefore do not feature within the oversubscription criteria.

In the event of a year group being oversubscribed, and after the admission of pupils with a Statement of Special Educational Needs or an EHCP where the school is named, priority for admission will be given to those children who meet the criteria set out below, in order:-

- A: A Child in Care (CIC) or child who was previously in care (CIC) but immediately after being in care became subject to an adoption, child arrangements, or special guardianship order. A looked after child is a child who is (a) in the care of a local authority, or (b) being provided with accommodation by a local authority in the exercise of its social services functions (see definition in section 22(1) of the Children Act 1989.
- B: Children with a sibling attending the school at the time of application who is reasonably expected to still be attending the school at the proposed time of admission
- C: Other children by distance from the school with priority for admission being given to those who live nearest to the school as measured by a straight line.

In cases of equal merit in each set of criteria, priority will go to children living nearest the school as measured by a straight line. Please refer to the Glossary of Terms on pages 18 - 19 for further information.

# **Leverington Primary Academy**

Telephone: 01945 584915

104 Church Road, Leverington, Wisbech, PE13 5DE

School code: 2072 Age range: 4 to 11 PAN for 2021: 30 School type: Academy

**Catchment Area:** Leverington village and the surrounding area bounded by a line following but excluding Little Dowgate from Dowgate Road to Sutton Road, north along but excluding Sutton Road to Parson Drove Lane, east to the River Nene, north to the south side of Ferry Lane, west along, but excluding Ferry Lane, west to exclude Little Ramper, south along and to include Roman Bank to its junction with Fitton End, west to exclude Fitton End Road, south to exclude Park Lane, south to include May's Lane, west to include Leverington Common as far as Barretts Bridge, south east to exclude Panswell Lane but to include Gadds Lane, north east to Dowgate Road at the junction with Little Dowgate.

#### **Oversubscription Criteria:**

Children who have a Statement of Special Educational Need (SEN) / Education Health and Care Plan (EHCP) that names the school will be admitted. NB. Those children with a statement of SEN / EHCP that does not name the school will be referred to the Statutory Assessment Team (SAT) to determine an appropriate place.

- 1. Children in Care (CIC) and Children who were previously in care (CIC) but ceased to be so by reason of adoption, a residence order (now known as a child arrangement order) or special guardianship order.
- 2. Children living in the catchment area with a sibling at the school at the time of admission.
- 3. Children living in the catchment area.
- 4. Children living outside the catchment area who have a sibling at the school at the time of admission.
- 5. Children living outside the catchment area who have applied and been unable to gain a place at their Cambridgeshire catchment area school because of oversubscription;
- 6. Children who live outside the catchment area, but nearest the school as measured by a straight line.

In cases of equal merit in each set of criteria, priority will go to children living nearest the school as measured by a straight line. Please refer to the Glossary of Terms on pages 18 - 19 for further information.

# **Lionel Walden Primary School**

Telephone: 01354 740405

High Street, Doddington, March, PE15 0TF

School code: 2066 Age range: 4 to 11 PAN for 2021: 30

School type: Community

**Catchment Area:** Doddington village and the surrounding area including Carters Bridge, Primrose Hill, Benwick Road, School Lane, Brickmakers Arms Lane and bounded on the south by the 40' Bank on the east by the 16' Bank.

Oversubscription Criteria: Please see page 57.

# **Manea Community Primary School**

Telephone: 01354 680293

Station Road, Manea, March, PE15 0HA

School code: 2075 Age range: 4 to 11 PAN for 2021: 30

School type: Community

**Catchment Area:** Manea village and the surrounding area east of the 16' Bank and north of the 40' Bank to the Manea Fifties in the north and the Fenland District boundary in the east

Oversubscription Criteria: Please see page 57.

# **Murrow Primary School**

Telephone: **01945 700357** 

Murrow Bank, Murrow, Wisbech, PE13 4HD

School code: 2053 Age range: 4 to 11 PAN for 2021: 15 School type: Academy **Catchment Area:** Murrow village and the surrounding area; bounded in the East by Seadyke Road but including Murrow Lane to the junction with Tholomas Drove; in the south by and including Cants Drove; in the west by but not including Bishops Land Drove and Long Drove (Parsons Drove Fen); in the north by the Parsons Drove village boundary excluding Silver Lane north of the Pigeons crossroads.

**Oversubscription Criteria:** Children who have a Statement of Special Educational Need (SEN) / Education Health and Care Plan (EHCP) that names the school will be admitted. NB. Those children with a statement of SEN / EHCP that does not name the school will be referred to the Statutory Assessment Team (SAT) to determine an appropriate place.

- 1. Children in Care (CIC) and Children who were previously in care (CIC) but ceased to be so by reason of adoption, a residence order (now known as a child arrangement order) or special guardianship order.
- 2. Children living in the catchment area with a sibling at the school at the time of admission.
- 3. Children living in the catchment area.
- 4. Children living outside the catchment area who have a sibling at the school at the time of admission.
- 5. Children living outside the catchment area who have applied and been unable to gain a place at their Cambridgeshire catchment area school because of oversubscription.
- 6. Children who live outside the catchment area, but nearest the school as measured by a straight line.

In cases of equal merit in each set of criteria, priority will go to children living nearest the school as measured by a straight line. Please refer to the Glossary of Terms on pages 18 - 19 for further information.

### **Nene Infant and Nursery School**

Telephone: 01945 583907

Norwich Road, Wisbech, PE13 2AP

School code: 2022 Age range: 4 to 7 PAN for 2021: 90 School type: Academy

**Catchment Area:** That area of Wisbech enclosed in the west by the east side of Churchill Road and Elm High Road; in the south and east by the Norfolk border, and in the north Lynn Road even numbers to 96, to the junction of Clarkson Avenue; Clarkson Avenue, Staithe Road and Stow Road numbers 81 and upwards.

### Oversubscription Criteria:

When the Academy is oversubscribed, after the admission of Children with Statements of Special Educational Needs (SEN) / Education, Health and Care plan (EHCP) where the Academy is named, priority for admission will be given to those children who meet the criteria set out below:

- a) A Child in Care (CIC) or child who was previously in care (CIC) but immediately after being in care became subject to an adoption, child arrangements, or special guardianship order. A looked after child is a child who is (a) in the care of a local authority, or (b) being provided with accommodation by a local authority in the exercise of its social services functions (see definition in section 22(1) of the Children Act 1989. Details of eligibility must be supplied by the allocated social worker or foster carer.
- b) Children for whom it is essential to be admitted to the Academy because of special circumstances to do with significant medical or social needs, which relate to the child or an immediate member of the child's family. Applications must be supported by medical evidence from a GP or hospital consultant, social worker or similar professional.
  - ii. The supporting evidence should set out the particular reason why the Academy is the most suitable and the difficulties that would be caused if the child had to attend another School. This evidence must be sent to the Academy by the application closing date, for the applicant to be considered under this criterion.

- c) Children who, on the date of application, have a sibling (i.e. a natural brother or sister, or a half brother or sister, or a legally adopted brother or sister or half-brother or sister, or step brother or sister) who will be living with them at the same address and on roll of the Academy or Ramnoth Junior School (RJS).
- d) Children of staff, where the member of staff has been employed by the Nene Infant & Nursery School and Ramnoth Junior School Federation for 2 or more years at the time of application, or the member of staff was recruited to fill a vacant post for which there is a demonstrable skill shortage.
- e) Children living nearest the Academy within the catchment area of Wisbech enclosed in the west by the east side of Churchill Road and Elm High Road; in the south and east by the Norfolk border; and in the north even numbers to 96 Lynn Road, to the junction of Clarkson Avenue, Clarkson Avenue, Staithe Road and Stow Road numbers 81 and upwards.
- f) Children living nearest to the Academy outside of the catchment area.

In cases of equal merit in each set of criteria, applicants will be considered under the tie-break process - see school admissions policy 20/21 on their website for further details. Please refer to the Glossary of Terms on pages 18 - 19 for further information.

### **New Road Primary and Nursery School**

Telephone: 01733 204422 New Road, Whittlesey, PE7 1SZ

School code: 2088 Age range: 4 to 11 PAN for 2021: 30 School type: Academy

**Catchment Area:** Flag Fen, Whittlesey town and the area of the parish as far east as and including 311 Eastrea Road and Lattersley Hill Farm.

### **Oversubscription Criteria:**

Children who have a statement of special educational needs that names the school will be admitted. NB. Those children with a statement of special educational needs that does not name the school will be referred to STAR Team to determine an appropriate place.

- 1. Children in Care (CIC) and children who were in care (CIC) but ceased to be so by reason of adoption, a Care Arrangements Order or special guardianship order;
- 2. Children who appear to the Trust to have been in state care outside of England and ceased to be in state care as a result of being adopted.
- 3. Children who have a sibling at the school at the time of admission;
- 4. Children living in the school's catchment area;
- 5. Children living outside of the catchment area of the school.

In cases of equal merit in each set of criteria, priority will go to children living nearest the school as measured by a straight line. Please refer to the Glossary of Terms on pages 18 - 19 for further information.

# **Orchards C of E Academy**

Telephone: 01945 583799

Cherry Road, Wisbech, PE13 3NP

School code: 2044 Age range: 2 to 11 PAN for 2021: 90 School type: Academy **Catchment Area:** The area of Wisbech enclosed by River Nene in the west; Lynn Road odd numbers to county boundary in the south and east; and the Norfolk boundary in the north.

#### **Oversubscription Criteria:**

Children who have a Statement of Special Educational Need (SEN) / Education Health and Care Plan (EHCP) that names the school will be admitted. NB. Those children with a statement of SEN / EHCP that does not name the school will be referred to the Statutory Assessment Team (SAT) to determine an appropriate place.

- 1. Children in Care (CIC) and children who were previously in care (CIC) but ceased to be so by reason of adoption, a residence order (now known as a child arrangement order) or special guardianship order.
- 2. Children living in the catchment area with a sibling at the school at the time of admission;
- 3. Children living in the catchment area;
- 4. Children living outside the catchment area who have a sibling at the school at the time of admission;
- 5. Children living outside the catchment area who have applied and been unable to gain a place at their Cambridgeshire catchment area school because of oversubscription;
- 6. Children who live outside the catchment area, but nearest the school as measured by a straight line.

In cases of equal merit in each set of criteria, priority will go to children living nearest the school as measured by a straight line. Please refer to the Glossary of Terms on pages 18 - 19 for further information.

# Park Lane Primary and Nursery School

Telephone: 01733 203433 Park Lane, Whittlesey, PE7 1JB

School code: 5201 Age range: 3 to 11 PAN for 2021: 60 School type: Academy

**Catchment Area:** Kings Dyke as far west as Horsey Toll, Pondersbridge as far south and including Oilmills Road, Whittlesey town and the area of the parish as far east and including 311 Eastrea Road and Lattersley Hill Farm..

#### **Oversubscription Criteria:**

All children whose statement of special educational needs (SEN) or Educational Health Care Plans (EHC) which names the school, must be admitted. Those children with a statement of special educational needs that does not name the school will be referred to Student Assessment to determine an appropriate place.

- 1. Children in Care (CIC) and children who were in care (CIC) but ceased to be so by reason of adoption, a Care Arrangement Order (resident order) or special guardianship order;
- 2. Children who have a sibling art the school at the time of admission
- 3. Children living in Kings Dyke and Pondersbridge.
- 4. Children living in the school's catchment area.
- 5. Children living outside the catchment area of the school

In cases of equal merit in each set of criteria, priority will go to children living nearest the school as measured by a straight line. Please refer to the Glossary of Terms on pages 18 - 19 for further information.

### **Peckover Primary School**

Telephone: 01945 584741

Leverington Road, Wisbech, PE13 1PJ

School code: 2094 Age range: 4 to 11 PAN for 2021: 60 School type: Academy

**Catchment Area:** The area of Wisbech enclosed by River Nene in the east; by Mile Tree Lane in the south; by Barton Road, Gadds Lane and Leverington Road in the west (but not including either Barton Road from Panswell Lane to Gadds Lane or Gadds Lane north of the old Borough boundary of Leverington Common west of the Rising Sun, or Dowgate Road from east of the Rising Sun to the junction of Little Dowgate), Dowgate Road up to and including Little Dowgate, and Sutton Road up to and south of a line drawn from the junction of Parson Drove Lane to River Nene in the north.

### **Oversubscription Criteria:**

Children who have a Statement of Special Educational Need (SEN) / Education Health and Care Plan (EHCP) that names the school will be admitted. NB. Those children with a statement of SEN / EHCP that does not name the school will be referred to the Statutory Assessment Team (SAT) to determine an appropriate place.

- a. Children in Care (CIC) and all children previously in care (CIC);
- b. Children living in the catchment area with a sibling link.
- c. Children of staff where that member of staff has been employed at the school for two or more years at the time at which the application for admission to the school is made, and/or the member of staff is recruited to fill a vacant post for which there is a demonstrable skill shortage in the area.
- d. Children living in the catchment area;
- e. Children living outside the catchment area who have a sibling link.
- f. Other children.

In cases of equal merit in each set of criteria, priority will go to children living nearest the school as measured by a straight line. Please refer to the Glossary of Terms on pages 18 - 19 for further information.

### Ramnoth Junior School

Telephone: 01945 583690

Ramnoth Road, Wisbech, PE13 2JB

School code: 2020 Age range: 7 to 11 PAN for 2021: 90 School type: Academy

**Catchment Area:** The area of Wisbech enclosed in the west by the east side of Churchill Road and Elm High Road; in the south and east by the Norfolk border; and in the north even numbers up to 96 Lynn Road to

the junction of Clarkson Avenue, Staithe Road and Stow Road numbers 81 upwards.

#### **Oversubscription Criteria:**

When the Academy is oversubscribed, after the admission of Children with Statements of Special Educational Needs (SEN) / Education, Health and Care plan (EHCP) where the Academy is named, priority for admission will be given to those children who meet the criteria set out below:

a) A Child in Care (CIC) or child who was previously in care (CIC) but immediately after being in care became subject to an adoption, child arrangements, or special guardianship order. A looked after child is a child who is (a) in the care of a local authority, or (b) being provided with accommodation by a local authority in the exercise of its social services functions (see definition in section 22(1) of the Children Act 1989. Details of eligibility must be supplied by the allocated social worker or foster carer.

- b) Children who attend Nene Infant and Nursery School.
- c) Children for whom it is essential to be admitted to the Academy because of special circumstances to do with significant medical or social needs, which relate to the child or an immediate member of the child's family. Applications must be supported by medical evidence from a GP or hospital consultant, social worker or similar professional.
  - i. The supporting evidence should set out the particular reason why the Academy is the most suitable and the difficulties that would be caused if the child had to attend another school. This evidence must be sent to the Academy by the application closing date, for the applicant to be considered under this criterion.
- d) Children who, on the date of application, have a sibling (i.e. a natural brother or sister, or a half brother or sister, or a legally adopted brother or sister or half-brother or sister, or step brother or sister) who will be living with them at the same address and on roll of the Academy or Nene Infant & Nursery School (NINS).
- e) Children of staff, where the member of staff has been employed by the Nene Infant & Nursery School and Ramnoth Junior School Federation for 2 or more years at the time of application, or the member of staff was recruited to fill a vacant post for which there is a demonstrable skill shortage.
- f) Children living nearest the Academy within the catchment area of Wisbech enclosed in the west by the east side of Churchill Road and Elm High Road; in the south and east by the Norfolk border; and in the north even numbers to 96 Lynn Road, to the junction of Clarkson Avenue, Clarkson Avenue, Staithe Road and Stow Road numbers 81 and upwards.
- g) Children living nearest to the Academy outside of the catchment area.

In cases of equal merit in each set of criteria, applicants will be considered under the tie-break process - see school admissions policy 20/21 on their website for further details. Please refer to the Glossary of Terms on pages 18 - 19 for further information.

### St Peter's C of E Junior School

Telephone **01945 583570 Trafford Road, Wisbech, PE13 2ES** 

School code: 2032 Age range: 7 to 11 PAN for 2021: 70 School type: Academy

**Catchment Area:** The area of Wisbech enclosed by but not including Clarkson Avenue in the south: Lynn Road, even numbers 100 and above to the Norfolk border in the west and north; and by the Norfolk border to and including Chapnall Road and roads leading off: Stow Road numbers 1–80; and the roads north of Staithe Road but not including Staithe Road and by agreement the school also serves the north side of East Walsoken.

### **Oversubscription Criteria:**

Children who have a Statement of Special Educational Need (SEN) / Education Health and Care Plan (EHCP) that names the school will be admitted. NB. Those children with a statement of SEN / EHCP that does not name the school will be referred to the Statutory Assessment Team (SAT) to determine an appropriate place.

1. Children in Care (CIC) and Children who were previously in care (CIC) but ceased to be so by reason of adoption, a residence order (now known as a child arrangement order) or special guardianship order.

- 2. Children of regular worshippers of the Church of England who live in the catchment area **The Governors would need a letter of confirmation from the incumbent that the applicant is a regular worshipper**.
- 3. Children living in the catchment area with a sibling at the school (or a partner infant school) at the time of admission;
- 4. Children living in the catchment area;
- 5. Children living outside the catchment area who have a sibling at the school (or a partner infant school) at the time of admission;
- 6. Children living outside the catchment area who have applied and been unable to gain a place at their Cambridgeshire catchment area school because of oversubscription.
- 7. Children living outside the catchment area, but nearest the school according to the shortest straight line distance.

In cases of equal merit priority will go to children living nearest the school by shortest straight line distance. Please refer to the Glossary of Terms on pages 18 - 19 for further information.

## **Thomas Eaton Primary Academy**

Telephone: 01354 740392

Church Street, Wimblington, March, PE15 0QS

School code: 2050 Age range: 4 to 11 PAN for 2021: 30 School type: Academy

**Catchment Area:** Wimblington village and the surrounding area including Stonea, Hook, Latches Fen, Common Drove, Block Fen Drove, March Road, Blue Lane and Doddington Road

#### **Oversubscription Criteria:**

Children who have a Statement of Special Educational Need (SEN) / Education Health and Care Plan (EHCP) that names the school will be admitted. NB. Those children with a statement of SEN / EHCP that does not name the school will be referred to the Statutory Assessment Team (SAT) to determine an appropriate place.

- 1. Children in Care (CIC) and Children who were previously in care (CIC) but ceased to be so by reason of adoption, a residence order (now known as a child arrangement order) or special guardianship order.
- 2. Children living in the catchment area with a sibling at the school at the time of admission;
- 3. Children living in the catchment area;
- 4. Children living outside the catchment area who have a sibling at the school at the time of admission;
- 5. Children living outside the catchment area who have applied and been unable to gain a place at their Cambridgeshire catchment area school because of oversubscription;
- 6. Children who live outside the catchment area, but nearest the school as measured by a straight line.

In cases of equal merit in each set of criteria, priority will go to children living nearest the school as measured by a straight line. Please refer to the Glossary of Terms on pages 18 - 19 for further information.

# **Townley Primary School**

Telephone: 01354 638229

Crown Road, Christchurch, Wisbech, PE14 9NA

School code: 2064 Age range: 2 to 11 PAN for 2021: 15

School type: Community

**Catchment Area:** Christchurch village and the surrounding area north to Euximoor Fen and Pophams Eau; south to Upwell Fen, including Well Fen Farm, Exmoor Grange and the 16 Foot Bank south to Bedlam Bridge and east to the Fenland District boundary.

Oversubscription Criteria: Please see page 57.

## **Westwood Community Primary School**

Telephone: 01354 653033 Maple Grove, March, PE15 8JT

School code: 2079 Age range: 4 to 11 PAN for 2021: 120 School type: Academy

**Catchment Area:** River Nene along the railway line to Creek Road, south of Creek Road to its junction with St John's Road, the south of side of St John's Road, west side of Station Road, the south side of County Road, the west side of Robin Goodfellow's Lane, the west side of Lime Grove, to the north side of Norwood Road from the rail crossing to the west side of Elm Road to the Twenty Food Road (not including Chain Bridge north from Gravel House); south along the Twenty Food Road to Hobbs Lot including Graysmoor Cottages and on the West Fen from Infields Farm, Australia Farm in Whitemoor to the west.

#### **Oversubscription Criteria:**

When the Academy is oversubscribed, after the admission of Children with Education, Health and Care Plan (EHCP) where the Academy is named, priority for admission will be given to those children who meet the criteria set out below:

- 1. Children in Care (CIC) or a child who was previously in care (CIC) but immediately after being looked after became subject to an adoption, child arrangements, or special guardianship order.
- 2. Children for whom it is essential to be admitted to the Academy because of special circumstances to do with significant medical or social needs, which relate to the child or an immediate member of the child's family.
- 3. Children who, on the date of application, have a sibling who is living with them at the same address and on roll of the Academy.
- 4. Children of staff, where the member of staff has been employed by the Academy for 2 or more years at the time of application.
- 5. Children living nearest the Academy within the catchment area (please see full Admissions policy).
- 6. Children living nearest the Academy outside the catchment area. Distance will be calculated using a straight line (as the crow flies) measurement from the reference point of the child's home address to the reference point of the Academy.

Distance will be calculated using a straight line (as the crow flies) measurement from the reference point of the child's home address to the reference point of the Academy. Please refer to the Glossary of Terms on pages 18 - 19 for further information.

# Wisbech St Mary C of E Academy

Telephone: 01945 410312

Church Road, Wisbech St Mary, Wisbech, PE13 4RJ

School code: 2040 Age range: 4 to 11 PAN for 2021: 30 School type: Academy **Catchment Area:** Wisbech St Mary village and the surrounding area bounded in the north by but not including Mile Tree Lane, Barton Road to the junction with Gadds Lane and Panswell Lane to Barrets Bridge, including Bartons Farm. From Barrets Bridge along White Engine Drain including Highside Road, Seadyke Bank to the junction with Murrow Lane. In the south, bounded by, but not including Mouse (Mouth) Lane, but including the northern end of Gaul Drove and Bunkers Hill. In the east by the River Nene from Cold Harbour Lane to Mile Tree Lane.

#### **Oversubscription Criteria:**

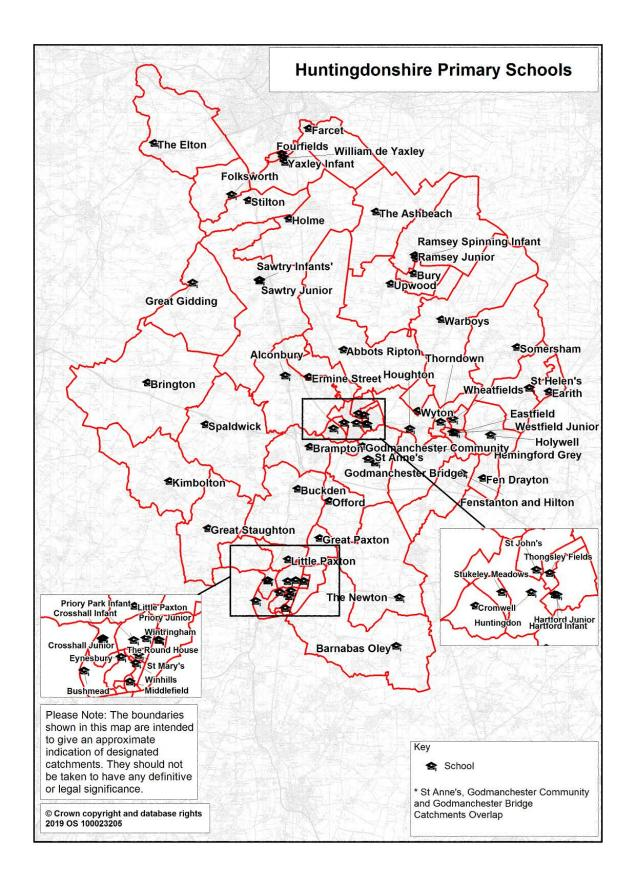
Following the allocation of places to pupils who have an Education Health and Care Plan (EHCP) that names the school as the appropriate provision, when there are more applications for places than there are places available, priority will be given in the following order:

- 1. Children in Care (CIC) and Children who were previously in care (CIC) but ceased to be so by reason of adoption, a residence order (now known as a child arrangement order) or special guardianship order.
- 2. Children living in the catchment area1 with a sibling at the school at the time of admission; for definitions of measurement please see the glossary of terms in the County Admissions booklet.
- 3. Children living in the catchment area;
- 4. Children living outside the catchment area who have a sibling at the school at the time of admission.
- 5. Children living outside the catchment area, but nearest the school according to the shortest straight line distance.

NB: those children with a statement of SEN / EHCP that does not name the school will be referred to the Statutory Assessment Team (SAT) to determine an appropriate place.

Where the Academy has more children applying than places remaining in any of the categories above, a distance tie break will be used to determine priority. Priority will be given to children living nearest the school by shortest straight line distance.

# **Huntingdonshire Primary Schools**



### **Oversubscription Criteria for Community and Voluntary Controlled schools**

Children who have a Statement of Special Educational Need (SEN) / Education Health and Care Plan (EHCP) that names the school will be admitted. NB. Those children with a statement of SEN / EHCP that does not name the school will be referred to the Statutory Assessment Team (SAT) to determine an appropriate place.

- 1. Children in Care (CIC) and Children who were previously in care (CIC) but ceased to be so by reason of adoption, a residence order (now known as a child arrangement order) or special guardianship order;
- 2. Children who appear to have been in state care outside of England and ceases to be in state care as a result of being adopted.
- 3. Children living in the catchment area with a sibling at the school (or partner infant/junior school) at the time of admission;
- 4. Children living in the catchment area;
- 5. Children living outside the catchment area who have a sibling at the school (or partner infant/junior school) at the time of admission;
- 6. Children of members of staff, providing that they have been employed for a minimum of two years and/or are recruited to fill a vacant post for which there is a demonstrable skills shortage.
- 7. Children who live outside the catchment area, but nearest the school as measured by a straight line.

In cases of equal merit in each set of criteria, priority will go to children living nearest the school as measured by a straight line. Please refer to the Glossary of Terms on pages 18 - 19 for further information.

### Abbots Ripton C of E Primary School

Telephone: **01487 773318** 

Wennington Road, Abbots Ripton, Huntingdon, PE28 2LT

School code: 3373 Age range: 4 to 11 PAN for 2021: 17

School type: Voluntary Aided

Catchment Area: Wennington, Kings Ripton, Broughton, Abbots Ripton, Wood Walton

### **Oversubscription Criteria:**

Children who have a Statement of Special Educational Need (SEN) / Education Health and Care Plan (EHCP) that names the school will be admitted. NB. Those children with a statement of SEN / EHCP that does not name the school will be referred to the Statutory Assessment Team (SAT) to determine an appropriate place.

- 1. Children in Care (CIC) and children who were in care (CIC) but ceased to be so by reason of adoption, a residence order (now known as a child arrangement order) or special guardianship order.
- 2. Children living in the school's catchment area with a sibling (children living in the same home) at the school at the time of admission.
- 3. Children living in the catchment area who are applying on religious grounds (and whose application is supported by a letter from the leader of the religious community attended by the family.). The parents/guardians must be members of the church who practice in accordance with its normal discipline and normally at least monthly.
- 4. Children living in the catchment area.
- 5. Children living outside the catchment area with a sibling (children living in the same home) at the school at the time of admission.
- 6. Children living outside the catchment area who are applying on religious grounds (and whose application is supported by a letter from the leader of the religious community attended by the family.) The parents/guardians must be members of the church who practice in accordance with its normal discipline and normally at least monthly.
- 7. Children living outside the catchment area.

We will use shortest distance from the school to the home address In the event of a tie-break. Please refer to the Glossary of Terms on page pages 18-19 for further information.

## **Alconbury C of E Primary School**

Telephone: 01480 890341

School Lane, Alconbury, Huntingdon, PE28 4EQ

School code: 3061 Age range: 4 to 11 PAN for 2021: 30

School type: Voluntary controlled

Catchment Area: Alconbury and Alconbury Weston. The villages of Great and Little Stukeley.

Oversubscription Criteria: Please see page 79.

### **Ashbeach Primary School**

Telephone: 01733 844262

Ashbeach Drove, Ramsey St Mary's, Huntingdon, PE26 2TG

School code: 2217 Age range: 4 to 11 PAN for 2021: 20

School type: Community

**Catchment Area:** Ramsey Heights, the area south of the bridge at the junction of the B1095 and B1040 in Pondersbridge, Ramsey Mereside, the parish of Ramsey St Mary's and the B660, Holme Road, east of the Holme parish boundary.

Oversubscription Criteria: Please see page 79.

# **Barnabas Oley C of E Primary School**

Telephone: 01767 677294

Little Lane, Middle Street, Great Gransden, Sandy, SG19 3AE

School code: 3067 Age range: 4 to 11 PAN for 2021: 21

School type: Voluntary controlled

Catchment Area: Abbotsley, Great Gransden, Little Gransden and Waresley

Oversubscription Criteria: Please see page 79.

# **Brampton Village Primary School**

Telephone: 01480 375063

The Green, Brampton, Huntingdon, PE28 4RF

School code: 3942 Age range: 4 to 11 PAN for 2021: 90

School type: Community

Catchment Area: Brampton

Oversubscription Criteria: Please see page 79.

### **Brington C of E Primary School**

Telephone: 01832 710383

Church Lane, Brington, Huntingdon, PE28 5AE

School code: 3081 Age range: 4 to 11 PAN for 2021: 17

School type: Voluntary controlled

Catchment Area: Catworth, Keyston, Bythorn, Molesworth, Old Weston, Leighton Bromswold and Brington

Oversubscription Criteria: Please see page 79.

# **Buckden C of E Primary School**

Telephone: 01480 810241

School Lane, Buckden, Huntingdon, PE19 5TT

School code: 3063 Age range: 4 to 11 PAN for 2021: 50 School type: Academy

Catchment Area: Buckden, Diddington, Stirtloe and Southoe.

### **Oversubscription Criteria:**

Children who have a Statement of Special Educational Need (SEN) / Education Health and Care Plan (EHCP) that names the school will be admitted. NB. Those children with a statement of SEN / EHCP that does not name the school will be referred to the Statutory Assessment Team (SAT) to determine an appropriate place.

- 1. Children in Care (CIC) and children who were previously in care (CIC) but ceased to be so by reason of adoption, a residence order (now known as a child arrangement order) or special guardianship order.
- 2. Children living in the catchment area with a sibling at the school at the time of admission.
- 3. Children living in the catchment area.
- 4. Children living outside the catchment area who have a sibling at the school at the time of admission.
- 5. Children living outside the catchment area who have applied and been unable to gain a place at their Cambridgeshire catchment area school because of oversubscription.
- 6. Children who live outside the catchment area, but nearest the school as measured by a straight line.

In cases of equal merit in each set of criteria, priority will go to children living nearest the school as measured by a straight line. Please refer to the Glossary of Terms on pages 18 - 19 for further information.

# **Bury C of E Primary School**

Telephone: 01487 813784

Owls End, Bury, Huntingdon, PE26 2NJ

School code: 3367 Age range: 4 to 11 PAN for 2021: 30 School type: Academy **Catchment Area:** The ecclesiastical/civil parish of Bury

NB: Parents applying on religious grounds must complete a supplementary information form available from the school. This form must be countersigned by the church leader.

**Oversubscription Criteria:** Children who have a Statement of Special Educational Need (SEN) / Education Health and Care Plan (EHCP) that names the school will be admitted. NB. Those children with a statement of SEN / EHCP that does not name the school will be referred to the Statutory Assessment Team (SAT) to determine an appropriate place.

- 1. Children in Care (CIC) and Children who were previously in care (CIC) but ceased to be so by reason of adoption, a residence order (now known as a child arrangement order) or special guardianship order.
- 2. Children living in catchment who have siblings attending the school at the time of admission;
- 3. Children living in catchment who normally attend a church in Churches Together in Britain and Ireland, and whose parents are practising members of that church and attend at least monthly;
- 4. Children living in catchment;
- 5. Children living outside catchment who normally attend Bury Church, and whose parents are practising members of that church and attend at least monthly;
- 6. Children living outside catchment who normally attend a church in Churches Together in Britain and Ireland, and whose parents are practising members of that church and attend at least monthly;
- 7. Children living outside catchment who have siblings attending the school at the time of admission;
- 8. Children living outside catchment, but nearest the school according to the shortest straight line distance.

In cases of equal merit priority will go to children living nearest the school by shortest straight line distance. Please refer to the Glossary of Terms on pages 18 - 19 for further information.

## **Bushmead Primary School**

Telephone: 01480 375375

Bushmead Road, Eaton Socon, St Neots, PE19 8BT

School code: 2452 Age range: 4 to 11 PAN for 2021: 52

School type: Community

**Catchment Area:** Eaton Socon area bordered by the river to the east and the line formed by St Neots Road, The Great North Road and Duloe Brook to the north.

Oversubscription Criteria: Please see page 79.

# **Cromwell Academy**

Telephone **01480 437830 Parkway, Huntingdon, PE29 6JA** 

School code: 2451 Age range: 4 to 11 PAN for 2021: 30 School type: Academy

**Catchment Area:** to include housing off Brampton Road to the west of the railway line and west of the A14, comprising Hinchingbrooke Park and Cromwell Park, Scholars Avenue, Headlands and Lodge Close.

#### **Oversubscription Criteria:**

Children who have a Statement of Special Educational Need (SEN) / Education Health and Care Plan (EHCP) that names the school will be admitted. NB. Those children with a statement of SEN / EHCP that does not name the school will be referred to the Statutory Assessment Team (SAT) to determine an appropriate place.

- 1. Children in Care (CIC) and Children who were previously in care (CIC) but ceased to be so by reason of adoption, a residence order (now known as a child arrangement order) or special guardianship order.
- 2. Children living in the catchment area with a sibling at the school at the time of admission.
- 3. Children living in the catchment area.
- 4. Children living outside the catchment area who have a sibling at the school at the time of admission.
- 5. Children living outside the catchment area who have applied and been unable to gain a place at their Cambridgeshire catchment area school because of oversubscription
- 6. Children who live outside the catchment area, but nearest the school as measured by a straight line.

In cases of equal merit in each set of criteria, priority will go to children living nearest the school as measured by a straight line. Please refer to the Glossary of Terms on pages 18 - 19 for further information.

# Crosshall Infant School Academy Trust

Telephone: 01480 475980

446 Great North Road, Eaton Ford, St Neots, PE19 7GG

School code: 5203 Age range: 3 to 7 PAN for 2021: 120 School type: Academy

**Catchment Area:** This school does not operate a catchment area.

#### **Oversubscription Criteria:**

Children who have a Statement of Special Educational Need (SEN) / Education Health and Care Plan (EHCP) that names the school will be admitted. NB. Those children with a statement of SEN / EHCP that does not name the school will be referred to the Statutory Assessment Team (SAT) to determine an appropriate place.

- 1. A Child in Care (CIC), or a child who was previously in care (CIC) but immediately after being in care became subject to an adoption, residence or special guardianship order;
- Children who have a sibling at Crosshall Infant School Academy Trust or Crosshall Junior School Academy Trust, at the date of admission;
- Children of staff where the member of staff has been employed by the Crosshall Infant School Academy
  Trust, or by Crosshall Junior School Academy Trust, for two or more years at the time at which the
  application for admission to the school is made.
- 4. Children who have attended Crosshall Nursery School and who were in receipt of at least 15 hours Early Years Funding.
- 5. All other children.

In the event that there are more children in <u>any category</u> than there are places available, places will be prioritised and awarded to children who live nearest the school. Please refer to the Glossary of Terms on pages 18 - 19 for further information.

### **Crosshall Junior School**

Telephone: **01480 475972** 

Great North Road, Eaton Ford, St Neots, PE19 7GG

School code: 5204 Age range: 7 to 11 PAN for 2021: 120 School type: Academy

**Catchment Area:** please contact the school for details.

#### **Oversubscription Criteria:**

Children who have a Statement of Special Educational Need (SEN) / Education Health and Care Plan (EHCP) that names the school will be admitted. NB. Those children with a statement of SEN / EHCP that does not name the school will be referred to the Statutory Assessment Team (SAT) to determine an appropriate place.

- 1. Children in Care (CIC) and Children who were previously in care (CIC) but ceased to be so by reason of adoption, a residence order (now known as a child arrangement order) or special guardianship order;
- 2. Children who were previously in state care outside of England and have ceased to be in state care as a result of adoption.
- 3. Children who live in the catchment area and will have a sibling at the school or Crosshall Infant School Academy Trust at the time of admission (a sibling is defined as another child of compulsory school age living permanently at the same address).
- 4. Children who live in the catchment area who attend Crosshall Infant School Academy Trust at the time of application.
- 5. Children who live in the catchment area.
- 6. Children who live outside catchment area who have a sibling at Crosshall Infant or Junior School Academy Trust at the time of admission.
- 7. Children of staff employed at Crosshall Junior School Academy Trust or Crosshall Infant School Academy Trust for two years.
- 8. Children outside the catchment area but who are attending Crosshall Infant School Academy Trust.
- 9. Children living outside the catchment area.

In cases of equal merit priority will go to children living nearest the school by shortest straight line distance. Please refer to the Glossary of Terms on pages 18 - 19 for further information.

# **Earith Primary School**

Telephone: 01487 841868

School Road, Earith, Huntingdon, PE28 3QB

School code: 2061 Age range: 4 to 11 PAN for 2021: 20 School type: Academy

Catchment Area: Earith

### **Oversubscription Criteria:**

Children who have a Statement of Special Educational Need (SEN) / Education Health and Care Plan (EHCP) that names the school will be admitted. NB. Those children with a statement of SEN / EHCP that does not name the school will be referred to the Statutory Assessment Team (SAT) to determine an appropriate place.

- 1. Children in Care (CIC) and children who were previously in care (CIC) but ceased to be so by reason of adoption, a residence order (now known as a child arrangement order) or special guardianship order;
- 2. Children living in the catchment area with a sibling at the school at the time of admission;

- 3. Children living in the catchment area;
- 4. Children living outside the catchment area who have a sibling at the school at the time of admission;
- 5. Children living outside the catchment area who have applied and been unable to gain a place at their Cambridgeshire catchment area school because of oversubscription;
- 6. Children who live outside the catchment area, but nearest the school as measured by a straight line.

In cases of equal merit in each set of criteria, priority will go to children living nearest the school as measured by a straight line. Please refer to the Glossary of Terms on pages 18 - 19 for further information.

# **Eastfield Infant and Nursery School**

Telephone: 01480 463958

Pig Lane, St Ives, Huntingdon, PE27 5QT

School code: 2246 Age range: 3 to 7

PAN for 2021: 60 (This is not the same as the PAN for 2019-20.)

School type: Community

**Catchment Area:** That part of St Ives, bounded by the south side of Houghton Road/St Audrey Lane from the golf course to the eastern bypass. The bypass to the east and river to the south.

Oversubscription Criteria: Please see page 79.

## Elton C of E Primary School

Telephone: 01832 280314 School Lane, Elton, PE8 6RS

School code: 3368 Age range: 4 to 11 PAN for 2021: 20

School type: Voluntary aided

**Catchment Area:** The school serves the parishes of Alwalton, Chesterton, Elton, Haddon, Stibbington, Water Newton as well as a wider area on religious grounds.

#### Oversubscription Criteria:

If there are more applications to attend Elton Church of England Primary School than there are places available, the following criteria will be applied in order to determine priority for places. All preferences are treated equally.

Children with an EHCP which names the school will automatically be allocated a place irrespective of the school's Published Admission Number. Those children with an EHCP that does not name the school will be referred to Statutory Assessment and Resources (STAR) Team to determine an appropriate place.

- i) A Child in Care (CIC) or child who was previously in care (CIC) but immediately after being in care became subject to an adoption, child arrangements, or special guardianship order. A Child in Care is a child who is (a) in the care of a local authority, or (b) being provided with accommodation by a local authority in the exercise of its social services functions (see definition in section 22(1) of the Children Act 1989.
- ii) Children living in the catchment area who are regular worshipping members of the Church of England \*
- iii) Children living in the catchment area and who are regular worshipping members of a non-Anglican Christian Church \*
- iv) Children living in the catchment area

- v) Children who have siblings already at the school at the time of admission (this includes children who are not blood relatives but live in the same family unit)
- vi) Children of a member of staff where the member of staff has been employed at the school for two or more years at the time at which the application for admission to the school is made
- vii) Children not living in the catchment area but who are regular worshipping members of the Church of England \*
- viii) Children not living in the catchment area but who are regular worshipping members of a non-Anglican Christian Church \*
- ix) Children whose parents wish their children to attend a Church of England Primary School because of its special religious emphasis
- x) Children living nearest the school according to the shortest distance.

For all the above criteria, the distance from the school to the home address will be used to rank applications. Please refer to the Glossary of Terms on pages 18 - 19 for further information.

All parents wishing to apply under the school's religious criteria (\*) must also request a Supplementary Information Form from the school office and have this completed by their Priest/Minister of Religion. "Regular worship" is defined as attending worship or junior church at least once a month over the period of at least a year. This form must be returned to the school by the LA application deadline.

## **Ermine Street Church Academy**

Telephone: 01480 276510

Swynford Road, Alconbury Weald, Huntingdon PE28 4XG

School code: 2037 Age range: 4 to 11

PAN for 2021: 30 (The PAN for 2018-19 was 20.)

School type: Academy

The school was built as a 3 form entry school with a final PAN of 90 in each year group. The PAN for 2017/18 was set at 20 in reception, 10 in Year 1 and six in each of the year groups between Year 2 and Year 6.

**Catchment Area:** This is a new school, which serves the new community of Alconbury Weald. Priority will be given to pupils living within the catchment area.

### **Oversubscription Criteria:**

If the school is oversubscribed, after the admission of pupils with an Education, Health & Care place or Statement of Special Educational Needs naming the school, priority for admission will be given to those children who meet the criteria set out below, in priority order:

- 1. Children in Care (CIC), and Children who were previously in care (CIC) but ceased to be so by reason of adoption, a child arrangement order (resident order) (now known as a child arrangement order) or special guardianship order.
- 2. Children living in the catchment area with a sibling at the school at the time of admission.
- 3. Children living in the catchment area.
- 4. Children living outside of the catchment area, who have a sibling at the school at the time of admission.
- 5. Children living outside the catchment area who have applied and been unable to gain a place at their Cambridgeshire catchment area school because of oversubscription.
- 6. Children living outside of the catchment area but nearest the school as measured by a straight line.

<sup>\*</sup>These criteria are not the same as for 2020-21.

In cases of equal merit in each set of criteria, priority will go to children living nearest the school as measured by a straight line from the reference point of the home to the reference point of the school, both as determined by OS AddressBase Premium  $^{\mathsf{TM}}$ .

Please refer to the Glossary of Terms on pages 18 - 19 for further information.

## **Eynesbury C of E Primary School**

Telephone: 01480 398028

Montagu Street, Eynesbury, St Neots, PE19 2TD

School code: 3074 Age range: 3 to 11 PAN for 2021: 30

School type: Voluntary controlled

**Catchment Area:** That part of St Neots and Eynesbury bounded by the south side of the Market Square/High Street, west side of Church Street, St Mary's Street, south side of Hen Brook to Cromwell Road, south to the Barford Road but including numbers 1 – 19 Barford Road and excluding all streets within Eynesbury Manor development.

Oversubscription Criteria: Please see page 79.

### Farcet C of E Primary School

Telephone: **01733 240337** 

St Mary's Street, Farcet, PE7 3AR

School code: 2055 Age range: 4 to 11 PAN for 2021: 20 School type: Academy

Catchment Area: Farcet and Farcet Fen.

#### **Oversubscription Criteria:**

Children who have a Statement of Special Educational Need (SEN) / Education Health and Care Plan (EHCP) that names the school will be admitted. NB. Those children with a statement of SEN / EHCP that does not name the school will be referred to the Statutory Assessment Team (SAT) to determine an appropriate place.

- Children in Care (CIC) and children who were previously in care (CIC) but ceased to be so by reason of adoption, a residence order (now known as a child arrangement order) or special guardianship order;
- 2. Children living in the catchment area with a sibling at the school at the time of admission;
- 3. Children living in the catchment area;
- 4. Children living outside the catchment area who have a sibling at the school at the time of admission;
- 5. Children living outside the catchment area who have applied and been unable to gain a place at their Cambridgeshire catchment area school because of oversubscription;
- 6. Children who live outside the catchment area, but nearest the school as measured by a straight line.

## Folksworth C of E Primary School

Telephone: 01733 240562

Apreece Road, Folksworth, PE7 3TY

School code: 3065 Age range: 4 to 11 PAN for 2021: 15

School type: Voluntary controlled

Catchment Area: Folksworth, Washingley and Morborne.

Oversubscription Criteria: Please see page 79.

### **Fourfields Community Primary School**

Telephone: 01733 703611

Bentley Avenue, Yaxley, Peterborough, PE7 3ZT

School code: 2321 Age range: 4 to 11 PAN for 2021: 60

School type: Community

Catchment Area: Yaxley – that part to the north of Broadway and even numbers on Broadway.

Oversubscription Criteria: Please see page 79.

## **Godmanchester Community Academy**

Telephone: 01480 375115

Park Lane, Godmanchester, Huntingdon, PE29 2AG

School code: 2209 Age range: 4 to 11 PAN for 2021: 60 School type: Academy

**Catchment Area:** The catchment area for Godmanchester Community Primary School is defined as the parish of Godmanchester, including the Roman's Edge development.

### **Oversubscription Criteria:**

Children who have a Statement of Special Educational Need (SEN) / Education Health and Care Plan (EHCP) that names the school will be admitted. NB. Those children with a statement of SEN / EHCP that does not name the school will be referred to the Statutory Assessment Team (SAT) to determine an appropriate place.

- 1. Children in Care (CIC) and Children who were previously in care (CIC) but ceased to be so by reason of adoption, a residence order (now known as a child arrangement order) or special guardianship order.
- 2. Children who have been in state care outside of England and ceased to be in state care as a result of being adopted.
- 3. Children living in the catchment area with a sibling at the school at the time of admission.
- 4. Children living in the catchment area.
- 5. Children living outside the catchment area who have a sibling at the school at the time of admission.
- 6. Other children.

### **Godmanchester Bridge Academy**

Telephone: 01480 276599

Park Lane, Godmanchester, Huntingdon PE29 2NL

School code: 2036 Age range: 4 to 11 PAN for 2021: 25 School type: Academy

**Catchment Area:** The catchment area for Godmanchester Bridge Academy is defined as the parish of Godmanchester, including the Roman's Edge development.

### **Oversubscription Criteria:**

Children who have a Statement of Special Educational Need (SEN) / Education Health and Care Plan (EHCP) that names the school will be admitted. NB. Those children with a statement of SEN / EHCP that does not name the school will be referred to the Statutory Assessment Team (SAT) to determine an appropriate place.

- 1. Children in Care (CIC) and Children who were previously in care (CIC) but ceased to be so by reason of adoption, a residence order (now known as a child arrangement order) or special guardianship order.
- 2. Children who have been in state care outside of England and ceased to be in state care as a result of being adopted.
- 3. Children living in the catchment area with a sibling at the school at the time of admission.
- 4. Other children living in the catchment area.
- 5. Children living outside the catchment area who have a sibling at the school at the time of admission.
- 6. Other children.

In cases of equal merit in each set of criteria, priority will go to children living nearest the school as measured by a straight line. Please refer to the Glossary of Terms on pages 18 - 19 for further information.

# **Great Gidding C of E Primary School**

Telephone: 01832 293466

Main Street, Great Gidding, Huntingdon, PE28 5NX

School code: 3066 Age range: 4 to 11 PAN for 2021: 14

School type: Voluntary controlled

Catchment Area: Great Gidding, Little Gidding, Steeple Gidding, Winwick and Hamerton.

Oversubscription Criteria: Please see page 79.

# **Great Paxton C of E Primary School**

Telephone: 01480 472132

Mount Pleasant, Great Paxton, Huntingdon, PE19 6YJ

School code: 3068 Age range: 4 to 11 PAN for 2021: 17

School type: Voluntary controlled

Catchment Area: Great Paxton

Oversubscription Criteria: Please see page 79.

### **Great Staughton Primary School**

Telephone: 01480 860324

The Causeway, Great Staughton, Huntingdon, PE19 5BP

School code: 2210 Age range: 4 to 11 PAN for 2021: 20 School type: Academy

Catchment Area: Great Staughton, Perry and Dillington

#### **Oversubscription Criteria:**

Children who have a Statement of Special Educational Need (SEN) / Education Health and Care Plan (EHCP) that names the school will be admitted. NB. Those children with a statement of SEN / EHCP that does not name the school will be referred to the Statutory Assessment Team (SAT) to determine an appropriate place.

- Children in Care (CIC) and Children who were previously in care (CIC) but ceased to be so by reason
  of adoption, a residence order (now known as a child arrangement order) or special guardianship
  order;
- 2. Children living in the catchment area with a sibling at the school at the time of admission.
- 3. Children living in the catchment area.
- 4. Children living outside the catchment area who have a sibling at the school at the time of admission.
- 5. Children living outside the catchment area who have applied and been unable to gain a place at their Cambridgeshire catchment area school because of oversubscription.
- 6. Children who live outside the catchment area, but nearest the school as measured by a straight line.

In cases of equal merit in each set of criteria, priority will go to children living nearest the school as measured by a straight line. Please refer to the Glossary of Terms on pages 18 - 19 for further information.

### **Hartford Infant School**

Telephone: 01480 398046

Mayfield Crescent, Huntingdon, PE29 1UL

School code: 2252 Age range: 4 to 7 PAN for 2021: 60 School type: Academy

**Catchment Area:** All those roads including and within the following area; Owl Way, Eagle Way, and all roads leading from them; Sapley Road and new Main Street to Coneygear Road; south side of Coneygear Road from Sapley Road to Buttsgrove Way; east side of Buttsgrove Way and south side of American Lane to Drivers Avenue; Drivers Avenue; East Street, Hartford Road from East Street to Main Street, Main Street, Church Lane; The Hollow; The Grove; A141 from roundabout to level with Coneygear Road.

#### **Oversubscription Criteria:**

Children who have a statement of special educational needs that names the school will be admitted. NB. Those children with a statement of special educational needs that does not name the school will be referred to SAT to determine an appropriate place.

- Children in Care (CIC) and children who were previously in care (CIC) but ceased to be so by reason of adoption, a residence order (now known as a child arrangement order) or special guardianship order;
- 2. Children living in the catchment area with a sibling at the school (or partner junior school) at the time of admission;
- 3. Children living in the catchment area;

- 4. Children living outside the catchment area who have a sibling at the school (or partner junior school) at the time of admission;
- 5. Children living outside the catchment area who have applied and been unable to gain a place at their Cambridgeshire catchment area school because of oversubscription;
- 6. Children who live outside the catchment area, but nearest the school as measured by a straight line.

In cases of equal merit in each set of criteria, priority will go to children living nearest the school as measured by a straight line. Please refer to the Glossary of Terms on pages 18 - 19 for further information.

# Hartford Junior School

Telephone: 01480 454695

Mayfield Crescent, Huntingdon, PE29 1UL

School code: 2045 Age range: 7 to 11 PAN for 2021: 60 School type: Academy

Catchment Area: See entry for Hartford Infant School

### **Oversubscription Criteria:**

Children who have a Statement of Special Educational Need (SEN) / Education Health and Care Plan (EHCP) that names the school will be admitted. NB. Those children with a statement of SEN / EHCP that does not name the school will be referred to the Statutory Assessment Team (SAT) to determine an appropriate place..

- Children in Care (CIC) and children who were previously in care (CIC) but ceased to be so by reason of adoption, a residence order (now known as a child arrangement order) or special guardianship order;
- 2. Children who live in the catchment area, attend the partner infant school and who have a sibling at the school (or partner infant school) at the time of admission.
- 3. Children who live in the catchment area who have a sibling at the school (or partner infant school) at the time of admission.
- 4. Children who live in the catchment area and who attend the partner infant school.
- 5. Children living in the catchment area.
- 6. Children who live outside the catchment area, but attend the partner infant school and have a sibling at the school (or partner infant school) at the time of admission.
- 7. Children who live outside the catchment area, but have a sibling at the school (or partner infant school) at the time of admission.
- 8. Children who live outside the catchment area, but who attend the partner infant school.
- 9. Children living outside the catchment area who have applied and been unable to gain a place at their Cambridgeshire catchment area school because of oversubscription.
- 10. Children who live outside the catchment area, but nearest the school as measured by a straight line.

In cases of equal merit in each set of criteria, priority will go to children living nearest the school as measured by a straight line.

# **Hemingford Grey Primary School**

Telephone: 01480 375040

St Ives Road, Hemingford Grey, Huntingdon, PE28 9DU

School code: 2211 Age range: 4 to 11 PAN for 2021: 45

School type: Community

**Catchment Area:** Hemingford Abbots, Hemingford Grey, Greenfields, London Road, St Ives and those houses in London Road south of the river. Also included are the new developments on London Road including Skylark Place, Goldcrest Road, Dunnock Way, Wren Close, and Tern Drive.

Oversubscription Criteria: Please see page 79.

### **Holme C of E Primary Academy**

Telephone: 01487 830342 Church Street, Holme, PE7 3PB

School code: 3070 Age range: 4 to 11 PAN for 2021: 17 School type: Academy

Catchment Area: Holme and Connington

#### **Oversubscription Criteria:**

Children who have a Statement of Special Educational Need (SEN) / Education Health and Care Plan (EHCP) that names the school will be admitted. NB. Those children with a statement of SEN / EHCP that does not name the school will be referred to the Statutory Assessment Team (SAT) to determine an appropriate place.

- 1. Children in Care (CIC) and Children who were previously in care (CIC) but ceased to be so by reason of adoption, a residence order (now known as a child arrangement order) or special guardianship order;
- 2. Children who appear to have been in state care outside of England and ceases to be in state care as a result of being adopted.
- 3. Children living in the catchment area with a sibling at the school (or partner infant/junior school) at the time of admission;
- 4. Children living in the catchment area;
- 5. Children living outside the catchment area who have a sibling at the school (or partner infant/junior school) at the time of admission;
- 6. Children of members of staff, providing that they have been employed for a minimum of two years and/or are recruited to fill a vacant post for which there is a demonstrable skills shortage.
- 7. Children who live outside the catchment area, but nearest the school as measured by a straight line.

In cases of equal merit in each set of criteria, priority will go to children living nearest the school as measured by a straight line. Please refer to the Glossary of Terms on pages 18 - 19 for further information.

# **Holywell C of E Primary School**

Telephone: 01480 462007

Mill Way, Needingworth, Huntingdon, PE27 4TF

School code: 3071 Age range: 4 to 11 PAN for 2021: 30

School type: Voluntary controlled

Catchment Area: Holywell and Needingworth

Oversubscription Criteria: Please see page 79.

## **Houghton Primary School**

Telephone: **01480 463398** 

Chapel Lane, Houghton, Huntingdon, PE28 2AY

School code: 2212 Age range: 4 to 11 PAN for 2021: 30

School type: Community

**Catchment Area:** Houghton and Wyton, excluding the houses which were formerly part of RAF Wyton and excluding the new housing development in St Ives West, south of Houghton Road.

Oversubscription Criteria: Please see page 79.

## **Huntingdon Primary School**

Telephone: 01480 375113

Ambury Road, Huntingdon, PE29 1AD

School code: 3945 Age range: 4 to 11 PAN for 2021: 75

School type: Community

**Catchment Area:** All those roads including and within the following area; St Peters Road from Redwings Way to Ermine Street; Ermine Street, Cromwell Walk; Walden Road; Castle Moat Road; Riverside Walk including all those roads west of Cromwell Walk and Walden Road up to the railway line; Hartford Road up to the level with Cross Street, South Street; Cross Street, North Street; north side of American Lane up to California Road; California Road to Silverbirch Close; from Silverbirch Close across to Elm Close; Elm Close to St Peters Road.

Oversubscription Criteria: Please see page 79.

# **Kimbolton Primary Academy**

Telephone: 01480 860743

Newtown, Kimbolton, Huntingdon, PE28 0HY

School code: 2023 Age range: 4 to 11 PAN for 2021: 20 School type: Academy

Catchment Area: Covington, Tilbrook, Kimbolton and Stonely

#### Oversubscription Criteria:

Children who have a Statement of Special Educational Need (SEN) / Education Health and Care Plan (EHCP) that names the school will be admitted. NB. Those children with a statement of SEN / EHCP that does not name the school will be referred to the Statutory Assessment Team (SAT) to determine an appropriate place.

- 1. Children in Care (CIC) and children who were previously in care (CIC) but ceased to be so by reason of adoption, a residence order (now known as a child arrangement order) or special guardianship order;
- 2. Children living in the catchment area with a sibling at the school at the time of admission.
- 3. Children living in the catchment area.
- 4. Children living outside the catchment area who have a sibling at the school at the time of admission.

- 5. Children living outside the catchment area who have applied and been unable to gain a place at their Cambridgeshire catchment area school because of oversubscription.
- 6. Children who live outside the catchment area, but nearest the school as measured by a straight line.

In cases of equal merit in each set of criteria, priority will go to children living nearest the school as measured by a straight line. Please refer to the Glossary of Terms on pages 18 - 19 for further information.

### **Little Paxton Primary School**

Telephone: 01480 375600

Gordon Road, Little Paxton, Huntingdon, PE19 6NG

School code: 2293 Age range: 4 to 11 PAN for 2021: 60

School type: Community

Catchment Area: Little Paxton

Oversubscription Criteria: Please see page 79.

## **Middlefield Primary Academy**

Telephone: 01480 375270

Andrew Road, Eynesbury, St Neots, PE19 2QE

School code: 2257 Age range: 4 to 11 PAN for 2021: 30 School type: Academy

**Catchment Area:** the following roads, and all cul de-sacs and closes leading from them; Andrew Road, Bishop Road, Bodiam Way, Caernavon Road and Ridgeway.

#### **Oversubscription Criteria:**

Children who have a Statement of Special Educational Need (SEN) / Education Health and Care Plan (EHCP) that names the school will be admitted. NB. Those children with a statement of SEN / EHCP that does not name the school will be referred to the Statutory Assessment Team (SAT) to determine an appropriate place.

- 1. Children in Care (CIC) and children who were previously in care (CIC) but ceased to be so by reason of adoption, a residence order (now known as a child arrangement order) or special guardianship order;
- 2. Children who live in the academy's designated catchment area with a sibling at the time of their admission.
- 3. Children who live closest to the academy who live in the catchment area.
- 4. Children living outside the catchment area who will have a sibling attending the academy at the time of their admission.
- 5. Children living outside the catchment area who have applied and been unable to gain a place at their Cambridgeshire catchment area school because of oversubscription.
- 6. Children who live outside the catchment area, but nearest the school as measured by a straight line

## **The Newton Primary School**

Telephone: 01480 880215

Caxton End, Eltisley, St Neots, PE19 6TL

School code: 2260 Age range: 4 to 11 PAN for 2021: 15

School type: Community

Catchment Area: Yelling, Toseland, Croxton, Papworth St Agnes, Graveley and Eltisley

Oversubscription Criteria: Please see page 79.

### **Offord Primary School**

Telephone: 01480 810308

Millers Close, Offord Darcy, St Neots, PE19 5SB

School code: 2098 Age range: 4 to 11 PAN for 2021: 17 School type: Academy

Catchment Area: Offord Darcy and Offord Cluny

#### **Oversubscription Criteria:**

Children who have a Statement of Special Educational Need (SEN) / Education Health and Care Plan (EHCP) that names the school will be admitted. NB. Those children with a statement of SEN / EHCP that does not name the school will be referred to the Statutory Assessment Team (SAT) to determine an appropriate place.

#### **Oversubscription Criteria:**

Children who have a Statement of Special Educational Need (SEN) / Education Health and Care Plan (EHCP) that names the school will be admitted. NB. Those children with a statement of SEN / EHCP that does not name the school will be referred to the Statutory Assessment Team (SAT) to determine an appropriate place.

- 1. Children in Care, (CIC) and children who were previously in care (CIC) but ceased to be so by reason of adoption, a residence order (now known as a child arrangement order) or special guardianship order
- 2. Children with a sibling at the school at the time of admission and who live in the catchment area;
- 3. Children living in the catchment area;
- 4. Children living outside the catchment area who have a sibling at the school at the time of admission;
- 5. Children living outside the catchment area who have applied and been unable to gain a place at their Cambridgeshire catchment area school because of oversubscription
- 6. Children who live out of catchment.

### **Priory Junior School**

Telephone: 01480 226730

Longsands Road, St Neots, PE19 1TF

School code: 2293 Age range: 7 to 11 PAN for 2021: 90

School type: Community

**Catchment Area:** Hail Weston and that part of St Neots north side of High Street/Cambridge Street between the railway and the river bridge.

#### **Oversubscription Criteria:**

Children who have a Statement of Special Educational Need (SEN) / Education Health and Care Plan (EHCP) that names the school will be admitted. NB. Those children with a statement of SEN / EHCP that does not name the school will be referred to the Statutory Assessment Team (SAT) to determine an appropriate place.

- 1. Children in Care (CIC) and Children who were previously in care (CIC) but ceased to be so by reason of adoption, a residence order (now known as a child arrangement order) or special guardianship order
- 2. Children who appear to have been in state care outside of England and ceases to be in state care as a result of being adopted.
- 3. Children who live in the catchment area, attend the partner infant school and who have a sibling at the school (or partner infant school) at the time of admission.
- 4. Children who live in the catchment area who have a sibling at the school (or partner infant school) at the time of admission.
- 5. Children who live in the catchment area and who attend the partner infant school.
- 6. Children living in the catchment area.
- 7. Children who live outside the catchment area, but attend the partner infant school and have a sibling at the school (or partner infant school) at the time of admission.
- 8. Children who live outside the catchment area, but have a sibling at the school (or partner infant school) at the time of admission.
- 9. Children who live outside the catchment area, but who attend the partner infant school.
- 10. Children of members of staff, providing that they have been employed for a minimum of two years and/or are recruited to fill a vacant post for which there is a demonstrable skills shortage.
- 11. Children who live outside the catchment area, but nearest the school as measured by a straight line.

In cases of equal merit in each set of criteria, priority will go to children living nearest the school as measured by a straight line.

# **Priory Park Infant School**

Telephone: 01480 398010

Almond Road, St Neots, PE19 1DZ

School code: 2219 Age range: 4 to 7 PAN for 2021: 90

School type: Community

**Catchment Area:** Hail Weston and that part of St Neots north side of High Street/Cambridge Street between the railway and the river bridge

Oversubscription Criteria: Please see page 79.

### **Ramsey Junior School**

Telephone: 01487 812500

Station Road, Ramsey, Huntingdon, PE26 1JA

School code: 2218 Age range: 7 to 11 PAN for 2021: 68 School type: Academy

**Catchment Area:** Ramsey Forty Foot, Ramsey Hollow and Ramsey town itself. Children who live in Ramsey Mereside who have a sibling at the school or at Spinning Infant School will be given priority over any other children living outside the school's designated area.

#### **Oversubscription Criteria:**

When the Academy is oversubscribed, after the admission of Children with Statements of Special Educational Needs (SEN) / Education, Health and Care plan (EHCP) where the Academy is named, priority for admission will be given to those children who meet the criteria set out below:.

- a) A Child in Care (CIC) or child who was previously in care (CIC) but immediately after being in care became subject to an adoption, child arrangements, or special guardianship order. A looked after child is a child who is (a) in the care of a local authority, or (b) being provided with accommodation by a local authority in the exercise of its social services functions (see definition in section 22(1) of the Children Act 1989. Details of eligibility must be supplied by the allocated social worker or foster carer.
- b) Children who attend Ramsey Spinning Infant School.
- c) Children for whom it is essential to be admitted to the Academy because of special circumstances to do with significant medical or social needs, which relate to the child or an immediate member of the child's family. Applications must be supported by medical evidence from a GP or hospital consultant, social worker or similar professional.
- i i The supporting evidence should set out the particular reason why the Academy is the most suitable and the difficulties that would be caused if the child had to attend another School. This evidence must be sent to the Academy by the application closing date, for the applicant to be considered under this criterion.
- d) Children who, on the date of admission, will have a sibling (i.e. a natural brother or sister, or a half brother or sister, or a legally adopted brother or sister or half-brother or sister, or step brother or sister) who will be living with them at the same address and on roll of the Academy or Ramsey Spinning Infants School. Children will be considered under this criterion if they have a sibling who attends the Academy or Ramsey Spinning Infants School and who will continue to be on roll when the child joins the Academy.
- e) Children of staff, where the member of staff has been employed by the Ramsey Spinning Infant School and Ramsey Junior School Federation for 2 or more years at the time of application, or the member of staff was recruited to fill a vacant post for which there is a demonstrable skill shortage.
- f) Children living nearest the Academy within the catchment area of Ramsey Forty Foot, Ramsey Hollow and Ramsey town itself.
- g) Children living nearest to the Academy outside of the catchment area.

In cases of equal merit in each set of criteria, priority will go to children living nearest the school as measured by a straight line.

## **Ramsey Spinning Infant School**

Telephone: 01487 813587

High Street, Ramsey, Huntingdon, PE26 1AD

School code: 2216 Age range: 4 to 7 PAN for 2021: 90 School type: Academy

**Catchment Area:** Ramsey Forty Foot, Ramsey Hollow and Ramsey town itself. Children who live in Ramsey Mereside who have a sibling at the school or at Ramsey Junior School will be given priority over any other children living outside the school's designated area.

### **Oversubscription Criteria:**

When the Academy is oversubscribed, after the admission of Children with Statements of Special Educational Needs (SEN) / Education, Health and Care plan (EHCP) where the Academy is named, priority for admission will be given to those children who meet the criteria set out below:.

- a) A Child in Care (CIC) or child who was previously in care (CIC) but immediately after being in care became subject to an adoption, child arrangements, or special guardianship order. A looked after child is a child who is (a) in the care of a local authority, or (b) being provided with accommodation by a local authority in the exercise of its social services functions (see definition in section 22(1) of the Children Act 1989. Details of eligibility must be supplied by the allocated social worker or foster carer.
- b) Children for whom it is essential to be admitted to the Academy because of special circumstances to do with significant medical or social needs, which relate to the child or an immediate member of the child's family. Applications must be supported by medical evidence from a GP or hospital consultant, social worker or similar professional.
- i i The supporting evidence should set out the particular reason why the Academy is the most suitable and the difficulties that would be caused if the child had to attend another school. This evidence must be sent to the Academy by the application closing date, for the applicant to be considered under this criterion.
- c) Children who, on the date of admission, will have a sibling (i.e. a natural brother or sister, or a half brother or sister, or a legally adopted brother or sister or half-brother or sister, or step brother or sister) who will be living with them at the same address and on roll of the Academy or Ramsey Junior School (RJS). Children will be considered under this criterion if they have a sibling who attends the Academy or RJS and who will continue to be on roll when the child joins the Academy.
- d) Children of staff, where the member of staff has been employed by the Ramsey Spinning Infant School and Ramsey Junior School Federation for 2 or more years at the time of application, or the member of staff was recruited to fill a vacant post for which there is a demonstrable skill shortage.
- e) Children living nearest the Academy within the catchment area of Ramsey Forty Foot, Ramsey Hollow and Ramsey town itself.
- f) Children living nearest to the Academy outside of the catchment area.

## The Round House Primary Academy

Telephone: 01480 479890

School Drive, St Neots, PE19 6AW

School code: 2019 Age range: 4 to 11 PAN for 2021: 60 School type: Academy

**Catchment Area:** That part of St Neots bounded to the south by Cambridge Road, the north by Priory Hill, the east by the eastern boundary of Love's Farm development and the west by the railway line.

#### **Oversubscription Criteria:**

Children who have a Statement of Special Educational Need (SEN) / Education Health and Care Plan (EHCP) that names the school will be admitted. NB. Those children with a statement of SEN / EHCP that does not name the school will be referred to the Statutory Assessment Team (SAT) to determine an appropriate place..

- 1. Children in Care (CIC) and Children who were previously in care (CIC) but ceased to be so by reason of adoption, a residence order (now known as a child arrangement order) or special guardianship order
- 2. Children living in the catchment area with a sibling at the school at the time of admission.
- 3. Children living in the catchment area.
- 4. Children living outside the catchment area who have a sibling at the school at the time of admission.
- 5. Children living outside the catchment area who have applied and been unable to gain a place at their Cambridgeshire catchment area school because of oversubscription.
- 6. Children who live outside the catchment area, but nearest the school as measured by a straight line.

In cases of equal merit in each set of criteria, priority will go to children living nearest the school as measured by a straight line. Please refer to the Glossary of Terms on pages 18 - 19 for further information.

# **Sawtry Infant School**

Telephone: 01487 830678

Middlefield Road, Sawtry, Huntingdon, PE28 5SH

School code: 2255 Age range: 4 to 7

PAN for 2021: 60 (Additional places were offered to meet catchment need.)

School type: Community

Catchment Area: Buckworth, Coppingford, Glatton, Upton and Sawtry.

Oversubscription Criteria: Please see page 79.

# **Sawtry Junior Academy**

Telephone: 01487 830204

Middlefield Road, Sawtry, Huntingdon, PE28 5SH

School code: 2220 Age range: 7 to 11 PAN for 2021: 65 School type: Academy

Catchment Area: Buckworth, Coppingford, Glatton, Upton and Sawtry.

#### **Oversubscription Criteria:**

Children who have a Statement of Special Educational Need (SEN) / Education Health and Care Plan (EHCP) that names the school will be admitted. NB. Those children with a statement of SEN / EHCP that does not name the school will be referred to the Statutory Assessment Team (SAT) to determine an appropriate place.

- 1. Children in Care (CIC) and children who were previously in care (CIC)but ceased to be so by reason of adoption, a residence order (now known as a child arrangement order) or special guardianship order;
- 2. Children who live in the catchment area, attend the partner infant school and who have a sibling at the school (or partner infant school) at the time of admission.
- 3. Children who live in the catchment area who have a sibling at the school (or partner infant school) at the time of admission.
- 4. Children who live in the catchment area and who attend the partner infant school.
- 5. Children living in the catchment area.
- 6. Children who live outside the catchment area, but attend the partner infant school and have a sibling at the school (or partner infant school) at the time of admission.
- 7. Children who live outside the catchment area, but have a sibling at the school (or partner infant school) at the time of admission.
- 8. Children who live outside the catchment area, but who attend the partner infant school.
- 9. Children living outside the catchment area who have applied and been unable to gain a place at their Cambridgeshire catchment area school because of oversubscription.
- 10. Children who live outside the catchment area, but nearest the school as measured by a straight line.

In cases of equal merit in each set of criteria, priority will go to children living nearest the school as measured by a straight line.

# **Somersham Primary School**

Telephone: 01487 840412

Parkhall Road, Somersham, Huntingdon, PE28 3EU

School code: 2089 Age range: 4 to 11 PAN for 2021: 50 School type: Academy

Catchment Area: Somersham and Pidley

#### **Oversubscription Criteria:**

Children who have a Statement of Special Educational Need (SEN) / Education Health and Care Plan (EHCP) that names the school will be admitted. NB. Those children with a statement of SEN / EHCP that does not name the school will be referred to the Statutory Assessment Team (SAT) to determine an appropriate place.

- 1. Children in Care (CIC) and children who were previously in care (CIC) but ceased to be so by reason of adoption, a residence order (now known as a child arrangement order) or special guardianship order;
- 2. Children living in the catchment area with a sibling at the school at the time of admission;
- 3. Children living in the catchment area;
- 4. Children living outside the catchment area who have a sibling at the school at the time of admission;
- 5. Children living outside the catchment area who have applied and been unable to gain a place at their Cambridgeshire catchment area school because of oversubscription;
- 6. Children who live outside the catchment area, but nearest the school as measured by a straight line.

## **Spaldwick Community Primary School**

Telephone: 01480 890371

Royston Avenue, Spaldwick, Huntingdon, PE28 0TH

School code: 2222 Age range: 4 to 11 PAN for 2021: 24

School type: Community

Catchment Area: Spaldwick, Easton, Ellington, Grafham, Stow Longa, Barham and Woolley.

Oversubscription Criteria: Please see page 79.

## St Anne's C of E Primary School

Telephone: 01480 375300

London Road, Godmanchester, Huntingdon, PE29 2WW

School code: 3384 Age range: 4 to 11 PAN for 2021: 30

School type: Voluntary aided

**Catchment Area:** St Anne's Church of England Primary School services children from the catchment area which is the parish of Godmanchester, including the Roman's Edge development.

#### **Oversubscription Criteria:**

Children who have a statement of special educational needs that names the school will be allocated places ahead of all other applicants in either the religious or non-religious categories, as appropriate to information provided in their application. NB. Children with a statement of SEN that does not name the school will be referred to SAT to determine an appropriate place.

The School has a Published Admission Number (PAN) of 30, which is the maximum number of children who will be offered a place in the Reception Class (initial year of entry at age 4+).

### **Applications on Religious Grounds:**

Up to a maximum of 10 places will be allocated to children whose parents make a successful application on Religious Grounds (R). See notes a, b, c below for definition of Religious Grounds. A completed Supplementary Information Form, giving details of the religious grounds, signed by a priest or minister of religion, will be required to confirm that the criteria are satisfied. Applications which are unsuccessful on Religious Grounds (either because they do not meet the criteria, or because there are more applicants than the maximum of 10) will be treated as Non-Religious applications (N).

- R1. Children in care (CIC) who make a successful application on Religious Grounds
- **N1**. Other Children in Care (CIC)
- **R2**. Children with a sibling (see note d) already at the school who make a successful application on Religious Grounds
- **N2**. Other children with a sibling (see note d) already at the school
- **R3.** Children without a sibling at the school, who make a successful application on Religious Grounds.
- N3. Other children without a sibling at the school who live in the published catchment area
- N4. All other children.

#### **Notes**

- (a) Religious applications within each criteria R1, R2 and R3 are assessed in the following order of priority:
  - 1. Children who live in Godmanchester and whose parent(s)/guardian(s) attend the Parish Church of St Mary the Virgin, Godmanchester;
  - 2. Children who live in Godmanchester, and whose parent(s)/guardian(s) attend a Church in Godmanchester
  - 3. Children who live in Godmanchester, and whose parent(s)/guardian(s) attend a Church outside Godmanchester if there is no church of that denomination in Godmanchester
  - 4. Children who do not live in Godmanchester and whose parent(s)/guardian(s) attend the Parish Church of St Mary the Virgin, Godmanchester
  - 5. Children who do not live in Godmanchester and whose parent(s)/guardian(s) attend a church in Godmanchester
- (b) 'Church' is defined as one which is in membership either of Churches Together in England or of the Evangelical Alliance.
- (c) "Parents/guardians who attend church" are defined as attending divine worship or a public act of worship at least twice a month during the twelve months preceding 1st December prior to the year of entry to the Reception class of the school in September. For casual entries at any other time, it is twelve months prior to the date of application
- (d) To make an application under R2 or N2 (children with a sibling already at the school), the sibling must be at the school at the time of the application and must still be at the school at the time the applicant enters.

If there are more applicants than places available in the lowest applicable category, priority will be given to applicants who live the shortest straight line distance, as calculated by the Local Authority. In the unlikely event of the distance being equal, places will be decided by lottery.

Please refer to the Glossary of Terms on pages 18 - 19 for further information.

# St Helen's Primary School

Telephone: 01487 841468

Colne Road, Bluntisham, Huntingdon, PE28 3NY

School code: 5200 Age range: 4 to 11 PAN for 2021: 30

School type: Foundation

Catchment Area: Bluntisham and Colne

#### **Oversubscription Criteria:**

Children who have a Statement of Special Educational Need (SEN) / Education Health and Care Plan (EHCP) that names the school will be admitted. NB. Those children with a statement of SEN / EHCP that does not name the school will be referred to the Statutory Assessment Team (SAT) to determine an appropriate place.

- 1. Children in care (CIC) a child who was previously in care (CIC) but immediately after being in care (CIC) became subject to an adoption, a child arrangement order (resident order) or special guardianship order. A looked after child is a child who is a) in the care of a local authority, or b) being provided with accommodation by a local authority in the exercise of their social services functions (see the definition in section 22 (1) of the Children Act 1989)
- 2. Children living in the catchment area who have a sibling at the School at the time of admission;
- Children living in the catchment area;
- 4. Children living outside the catchment area who have a sibling at the School at the time of admission;
- 5. Children living outside the catchment area.

In cases of equal merit priority will go to children living nearest the school by shortest straight line distance. Please refer to the Glossary of Terms on pages 18 - 19 for further information.

### St John's C of E Primary School

Telephone: 01480 375026

Sallowbush Road, Huntingdon, PE29 7LA

School code: 3072 Age range: 4 to 11 PAN for 2021: 60 School type: Academy

**Catchment Area:** All those roads including and enclosed within the following area: from A141, Abbots Ripton Rd to St Peters Rd (including Green Tiles Close, Tower Close, and Windover Rd) up to Redwongs Way; Redwongs Way to Poplar Close; California Rd from Poplar Close to Moorhouse Drive; west side of Moorhouse Drive; west side of Coneygear Rd to Norfolk Rd; north side of Norfolk Rd and in a direct line to A141; A141 back to Abbots Ripton Rd.

### **Oversubscription Criteria:**

Children who have a Statement of Special Educational Need (SEN) / Education Health and Care Plan (EHCP) that names the school will be admitted. NB. Those children with a statement of SEN / EHCP that does not name the school will be referred to the Statutory Assessment Team (SAT) to determine an appropriate place.

- 1. Children in Care (CIC) and children who were previously in care (CIC) but ceased to be so by reason of adoption, a residence order (now known as a child arrangement order) or special guardianship order;
- 2. Children living in the catchment area with a sibling at the school at the time of admission;
- 3. Children living in the catchment area;
- 4. Children living outside the catchment area who have a sibling at the school at the time of admission;
- 5. Children living outside the catchment area who have applied and been unable to gain a place at their Cambridgeshire catchment area school because of oversubscription;
- Children who live outside the catchment area, but nearest the school as measured by a straight line.

In cases of equal merit in each set of criteria, priority will go to children living nearest the school as measured by a straight line. Please refer to the Glossary of Terms on pages 18 - 19 for further information.

# St Mary's C of E Primary School

Telephone: 01480 398048

Wintringham Road, St Neots, PE19 1NX

School code: 2038 Age range: 3 to 11 PAN for 2021: 30 School type: Academy

Catchment Area: That part of St Neots south of the Cambridge Road and the school side of Henbrook Road.

#### **Oversubscription Criteria:**

Children who have a Statement of Special Educational Need (SEN) / Education Health and Care Plan (EHCP) that names the school will be admitted. NB. Those children with a statement of SEN / EHCP that does not name the school will be referred to the Statutory Assessment Team (SAT) to determine an appropriate place.

- 1. Children in Care (CIC) and Children who were previously in care (CIC) but ceased to be so by reason of adoption, a residence order (now known as a child arrangement order) or special guardianship order
- 2. Children who qualify on religious grounds (in accordance with the trust deed of the school) and live within the catchment area.
- i) Children of regular worshipping members of the Church of England and are commended by their priest.

- ii) Children of regular worshipping members of a non-Anglican Christian Church and are commended by their priest or minister.
- 3. Children who may not be blood relatives, but who live in the same family home as children who are already attending the school at time of entry and live within the catchment area.
- 4. Children who live within the catchment area of the school.
- 5. Children who qualify on religious grounds (in accordance with the trust deed of the school) and live outside the catchment area.
- i) Children of regular worshipping members of the Church of England and are commended by their priest.
- ii) Children of regular worshipping members of a non-Anglican Christian Church and are commended by their priest or minister.
- 6. Children who may not be blood relatives, but who live in the same family home as children who are already attending the school at time of entry and live outside the catchment area.
- 7. Children of parents, who, if not worshipping members of the Christian Church, nevertheless wish their child to attend a Church of England (aided) School because of its specifically religious emphasis.
- 8. Those living closest to the school measured according to the shortest straight line distance.

In cases of equal merit priority will go to children living nearest the school by shortest straight line distance. Please refer to the Glossary of Terms on pages 18 - 19 for further information.

Parents applying under the church criterion should have a reference from their religious leader. Priority will be given to members of St Mary's Parish Church.

### Stilton C of E Primary School

Telephone: 01733 240480 Church Street, Stilton, PE7 3RF

School code: 2071 Age range: 4 to 11 PAN for 2021: 30 School type: Academy

**Catchment Area:** Stilton, Denton and Caldecote (Huntingdonshire)

#### **Oversubscription Criteria:**

Where the school is named on a pupil's Statement of Special Educational Needs or Education and Health Care Plan, that child will be admitted by the school. If the number of applications for admission to the nursery or primary school is greater than the PAN, applications will be considered against the criteria and order set out below:

- 1) Children in Care (CIC) and Children who have been previously in care (CIC) (pursuant to the Admissions Code)
- 2) Children who at the time of the admission have a sibling who attends the school. For this purpose, "sibling" means a whole, half or step-brother or -sister or an adopted child resident at the same address. In respect of applications to the primary school, the fact that an applicant has a sibling attending the nursery school will not be a factor giving rise to priority.
- 3) Children of staff at the school where there is a demonstrable skill shortage Children of members of staff will have priority in the oversubscription criteria if the staff member is filling a post for which there is a demonstrable skill shortage. DEMAT is required to approve the headteachers' designation of such posts and confirm the assessment that a member of staff appointed meets the requirements of the shortage. Priority will be limited to one place for each form of entry in any year.
- 4) Distance measurement A child's home will be the address at which the child normally resides, and which has been notified to the school and other relevant agencies as being the child's normal place of residence.

- a) In those cases where the relevant LA measures distance on behalf of DEMAT, the method they adopt for measurement and also selection between equal applicants and those living in flats will apply.
- b) In those cases where DEMAT is required to carry out the measurement itself, priority will be given to those children who live closest to the school using a straight-line measurement taken from Ordnance Survey Data from the school building's main reception to the main entrance of the child's home. Where a child resides in a block of flats, the distance will be measured from the school building's main reception to the main entrance of the building in which the flats are located.

In cases of equal merit in each set of criteria, priority will go to children living nearest the school as measured by a straight line. Please refer to the Glossary of Terms on pages 18 - 19 for further information.

### **Stukeley Meadows Primary School**

Telephone: 01480 398060

Wertheim Way, Huntingdon, PE29 6UH

School code: 2443 Age range: 4 to 11 PAN for 2021: 60

School type: Community

**Catchment Area:** The Stukeley Meadows Housing Estate and Stukeley Road from the Spittals Roundabout to the Iron Railway Bridge.

Oversubscription Criteria: Please see page 79.

# **Thongsley Fields Primary and Nursery School**

Telephone: 01480 375321

Buttsgrove Way, Huntingdon, PE29 1PE

School code: 2078 Age range: 3 to 11 PAN for 2021: 60 School type: Academy

**Catchment Area:** all those roads including and enclosed within the following area: from A141, south side of Norfolk Road, east side of Coneygear Road from Norfolk Road to Moorhouse Drive; east side of Moorhouse Drive; California Road from Moorhouse Drive to Buttsgrove Way; west side of Buttsgrove Way; north side of Coneygear Road, and in a direct line to A141; A141 back to level with Norfolk Road.

#### **Oversubscription Criteria:**

Children who have a Statement of Special Educational Need (SEN) / Education Health and Care Plan (EHCP) that names the school will be admitted. NB. Those children with a statement of SEN / EHCP that does not name the school will be referred to the Statutory Assessment Team (SAT) to determine an appropriate place.

- 1. Children in Care (CIC) and children who were previously in care (CIC) but ceased to be so by reason of adoption, a residence order (now known as a child arrangement order) or special guardianship order;
- 2. Children living in the catchment area with a sibling at the school at the time of admission;
- 3. Children living in the catchment area;
- 4. Children living outside the catchment area who have a sibling at the school at the time of admission;
- 5. Children living outside the catchment area who have applied and been unable to gain a place at their Cambridgeshire catchment area school because of oversubscription;
- Children who live outside the catchment area, but nearest the school as measured by a straight line.

## **Thorndown Primary School**

Telephone: **01480 375103** 

Hill Rise, St Ives, Huntingdon, PE27 6SE

School code: 2001 Age range: 4 to 11 PAN for 2021: 90

School type: Community

Catchment Area: Pupils who live on the north side of the A1123 from its junction with Ramsey Road westward and the area to the east of Ramsey Road, bounded on the south by Albemarle Road and the footway leading to the Burleigh Centre and on the north by Marley Road. (This includes the northern part of Ramsey Road, both sides of Albemarle Rd, Blenheim Dr, Valiant Rd, Canberra Dr, Edinburgh Dr, Marlborough Cl, Kent Cl, Burleigh Rd, Bedford Cres, Salisbury Cl, Grafton Cl, Rutland Cl, Windsor Cl, Manchester Way, Sandwich Cl, Devon Cl, Suffolk Cl, Arran Way, York Way and Norfolk Rd). Also included is the new housing development in Houghton Grange, the development north of Houghton Road to include Goldie Close, Garner Drive, Preston Close and Clan Drive, also Adams Drive, Knights Way, Goodman Close, and the bungalow by the electricity substation. The catchment also includes the new housing development in St Ives West, south of Houghton Road.

Oversubscription Criteria: Please see page 79.

### **Upwood Primary Academy**

Telephone: 01487 813510

Ramsey Road, Upwood, Huntingdon, PE26 2QA

School code: 2226 Age range: 4 to 11 PAN for 2021: 30 School type: Academy

**Catchment Area:** The Raveleys, Upwood including the former RAF Upwood base and housing, Wistow and Wistow Fen, north to Common Fen, west by Chapel Road to beyond the Methodist Church.

### **Oversubscription Criteria:**

Children who have a Statement of Special Educational Need (SEN) / Education Health and Care Plan (EHCP) that names the school will be admitted. NB. Those children with a statement of SEN / EHCP that does not name the school will be referred to the Statutory Assessment Team (SAT) to determine an appropriate place.

- Children in Care (CIC) and children who were previously in care (CIC) but ceased to be so by reason
  of adoption, a residence order (now known as a child arrangement order) or special guardianship
  order;
- 2. Children living in the catchment area with a sibling at the school at the time of admission;
- Children living in the catchment area;
- 4. Children living outside the catchment area who have a sibling at the school at the time of admission;
- 5. Children living outside the catchment area who have applied and been unable to gain a place at their Cambridgeshire catchment area school because of oversubscription;
- 6. Children who live outside the catchment area, but nearest the school as measured by a straight line.

### **Warboys Primary Academy**

Telephone: 01487 822317

Humberdale Way, Warboys, Huntingdon, PE28 2RX

School code: 2256 Age range: 4 to 11 PAN for 2021: 60 School type: Academy

**Catchment Area:** Oldhurst, Woodhurst, Fenton, Warboys Fen and Warboys.

#### **Oversubscription Criteria:**

Children who have a Statement of Special Educational Need (SEN) / Education Health and Care Plan (EHCP) that names the school will be admitted. NB. Those children with a statement of SEN / EHCP that does not name the school will be referred to the Statutory Assessment Team (SAT) to determine an appropriate place.

- 1. Children in Care (CIC) and Children who were previously in care (CIC )but ceased to be so by reason of adoption, a residence order (now known as a child arrangement order) or special guardianship order;
- 2. Children who appear to have been in state care outside of England and ceases to be in state care as a result of being adopted.
- 3. Children living in the catchment area with a sibling at the school (or partner infant/junior school) at the time of admission;
- 4. Children living in the catchment area;
- 5. Children living outside the catchment area who have a sibling at the school (or partner infant/junior school) at the time of admission;
- 6. Children of members of staff, providing that they have been employed for a minimum of two years and/or are recruited to fill a vacant post for which there is a demonstrable skills shortage.
- 7. Children who live outside the catchment area, but nearest the school as measured by a straight line.

In cases of equal merit in each set of criteria, priority will go to children living nearest the school as measured by a straight line. Please refer to the Glossary of Terms on pages 18 - 19 for further information.

### **Westfield Junior School**

Telephone: 01480 375005

Ramsey Road, St Ives, Huntingdon, PE27 5RG

School code: 2232 Age range: 7 to 11 PAN for 2021: 80

School type: Community

Catchment Area: see entry for Eastfield Infants School

#### **Oversubscription Criteria:**

Children who have a Statement of Special Educational Need (SEN) / Education Health and Care Plan (EHCP) that names the school will be admitted. NB. Those children with a statement of SEN / EHCP that does not name the school will be referred to the Statutory Assessment Team (SAT) to determine an appropriate place.

- 1. Children in Care (CIC) and Children who were previously in care (CIC) but ceased to be so by reason of adoption, a residence order (now known as a child arrangement order) or special guardianship order
- 2. Children who appear to have been in state care outside of England and ceases to be in state care as a result of being adopted.
- 3. Children who live in the catchment area, attend the partner infant school and who have a sibling at the school (or partner infant school) at the time of admission.
- 4. Children who live in the catchment area who have a sibling at the school (or partner infant school) at the time of admission.
- 5. Children who live in the catchment area and who attend the partner infant school.
- 6. Children living in the catchment area.

- Children who live outside the catchment area, but attend the partner infant school and have a sibling at the school (or partner infant school) at the time of admission.
- Children who live outside the catchment area, but have a sibling at the school (or partner infant school) at the time of admission.
- 9. Children who live outside the catchment area, but who attend the partner infant school.
- Children of members of staff, providing that they have been employed for a minimum of two years 10. and/or are recruited to fill a vacant post for which there is a demonstrable skills shortage.
- Children who live outside the catchment area, but nearest the school as measured by a straight line.

In cases of equal merit in each set of criteria, priority will go to children living nearest the school as measured by a straight line.

## **Wheatfields Primary School**

Telephone: 01480 466919

Nene Way, St Ives, Huntingdon, PE27 3WF

School code: 3392 Age range: 4 to 11 PAN for 2021: 60

School type: Foundation

Catchment Area: that part of St. Ives to the north of St. Audrey's Lane and east of Ramsey Road from its junction with the A1123, except the area to the north bounded by Ramsey Road, Albemarle Road, the footpath leading to Burleigh Centre and Marley Road.

#### **Oversubscription Criteria:**

Children who have a Statement of Special Educational Need (SEN) / Education Health and Care Plan (EHCP) that names the school will be admitted. NB. Those children with a statement of SEN / EHCP that does not name the school will be referred to the Statutory Assessment Team (SAT) to determine an appropriate place.

- Children in Care (CIC) and children who were previously in care (CIC) but ceased to be so by reason of 1. adoption, a residence order (now known as a child arrangement order) or special guardianship order
- 2. Children living in the catchment area with a sibling at the school at the time of admission;
- 3. Children living in the catchment area;
- Children living outside the catchment area who have a sibling at the school at the time of admission; 4.
- Children living outside the catchment area, but nearest the school according to the shortest straight 5 line distance.

In cases of equal merit in each set of criteria, priority will go to children living nearest the school as measured by a straight line. Please refer to the Glossary of Terms on pages 18 - 19 for further information.

# William de Yaxley C of E Academy

Telephone: 01733 240323

Landsdowne Road, Yaxley, PE7 3JL

School code: 2027 Age range: 7 to 11 PAN for 2021: 64 School type: Academy

Catchment Area: Yaxley, south of Broadway, and odd numbers in Broadway

#### **Oversubscription Criteria:**

Children who have a Statement of Special Educational Need (SEN) / Education Health and Care Plan (EHCP) that names the school will be admitted. NB. Those children with a statement of SEN / EHCP that does not name the school will be referred to the Statutory Assessment Team (SAT) to determine an appropriate place.

- 1. Children in Care (CIC) and children who were previously in care (CIC) but ceased to be so by reason of adoption, a residence order (now known as a child arrangement order) or special guardianship order;
- 2. Children living in the catchment area with a sibling at the school at the time of admission;
- 3. Children of regular worshipping members of St Peter's Church, Yaxley who live within the catchment area:
- 4. Children of families within the catchment area who are regular worshipping members of a Christian Church;
- 5. Children living in the catchment area;
- 6. Children living outside the catchment area who have a sibling at the school at the time of admission;
- 7. Children of regular worshipping members of St Peter's Church, Yaxley who live outside the catchment area:
- 8. Children of families outside the catchment area who are regular worshipping members of a Christian church:
- 9. Children living outside the catchment area.

Criteria 3, 4, 7 or 8 will only be applied if the school is oversubscribed.

In cases of equal merit priority will go to children who have attended Yaxley Infant School and then living nearest the school by shortest straight line distance. Please refer to the Glossary of Terms on pages 18 - 19 for further information.

### **Winhills Primary School**

Telephone: 01480 211626

Duck Lane, Eynesbury, St Neots, PE19 2DX

School code: 2005 Age range: 3 to 11 PAN for 2021: 45 School type: Academy

**Catchment Area:** The area bounded by the railway to the east, Potton Road (both sides) east side of Cromwell Road to its junction of Hen Brook, Hen Brook to Duck Lane, Duck Lane to Mallard Lane and a line to Cromwell Road and to include the whole of the Eynesbury Manor housing development.

### Oversubscription Criteria:

Children who have a Statement of Special Educational Need (SEN) / Education Health and Care Plan (EHCP) that names the school will be admitted. NB. Those children with a statement of SEN / EHCP that does not name the school will be referred to the Statutory Assessment Team (SAT) to determine an appropriate place.

- 1. Children in Care (CIC) and children who were previously in care (CIC) but ceased to be so by reason of adoption, a residence order (now known as a child arrangement order) or special guardianship order;
- 2. Children living in the catchment area with a sibling at the school at the time of admission.
- 3. Children living in the catchment area.
- 4. Children living outside the catchment area who have a sibling at the school at the time of admission.
- 5. Children living outside the catchment area who have applied and been unable to gain a place at their Cambridgeshire catchment area school because of oversubscription.
- 6. Children who live outside the catchment area, but nearest the school as measured by a straight line.

In cases of equal merit in each set of criteria, priority will go to children living nearest the school as measured by a straight line. Please refer to the Glossary of Terms on pages 18 - 19 for further information.

### **Wintringham Primary Academy**

Telephone: **01480 479890 Wintringham Park, St Neots** 

School code: 2073 Age range: 4 to 11

PAN for 2021: 30 (The PAN for 2020-21 was 10.)

School type: Academy

**Catchment Area:** That part of St Neots bounded to the south by Cambridge Road, the north by Priory Hill, the east by the eastern boundary of Love's Farm development and the west by the railway line.

A new St Neots primary school opened in September 2018 as part of the St Neots Eastern Expansion. It is a 4-11 primary school and will eventually have early years provision on site. The school is in temporary accommodation and will move into permanent accommodation for September 2021.

It will initially only offer places to Reception, Year 1 and Year 2 children to join the school. The school will be expected to admit in other year groups as the first phases of the Eastern Expansion grows.

#### **Oversubscription Criteria:**

Children who have a Statement of Special Educational Need (SEN) / Education Health and Care Plan (EHCP) that names the school will be admitted. NB. Those children with a statement of SEN / EHCP that does not name the school will be referred to the Statutory Assessment Team (SAT) to determine an appropriate place.

- 1. Children in Care (CIC) and Children who were previously in care (CIC) but immediately after being in care (CIC) became subject to adoption, a child arrangements order, or special guardianship order;
- 2. Priority will next be given to children living within the catchment area. Children living on the boundary line will be considered to be living within the catchment area.
- 3. Priority will next be given to 3 children eligible to be registered/registered as eligible for free school meals. Evidence of eligibility will need to be submitted with the application.
- 4. Priority will next be given to the siblings of pupils attending the school at the time the application is received. Where an older sibling is in Year 6 siblings will not be prioritised under this criterion.
- 5. Other children.

In cases of equal merit in each set of criteria, priority will go to children living nearest the school as measured by a straight line. Please refer to the Glossary of Terms on pages 18 - 19 for further information.

Further information about the new school can be seen on the school website www.wintringhamprimary.co.uk and at:

https://www.cambridgeshire.gov.uk/residents/children-and-families/schools-&-learning/school-changes-&-consultations/new-primary-school-for-st-neots-eastern-expansion/

# Wyton on the Hill Primary School

Telephone: 01480 572995

Cambridge Square, Wyton on the Hill, Huntingdon, PE28 2JB

School code: 2240 Age range: 4 to 11

PAN for 2021: 45 (The PAN for 2018-19 was 30.)

School type: Community

Catchment Area: Wyton on the Hill

# **Yaxley Infant School**

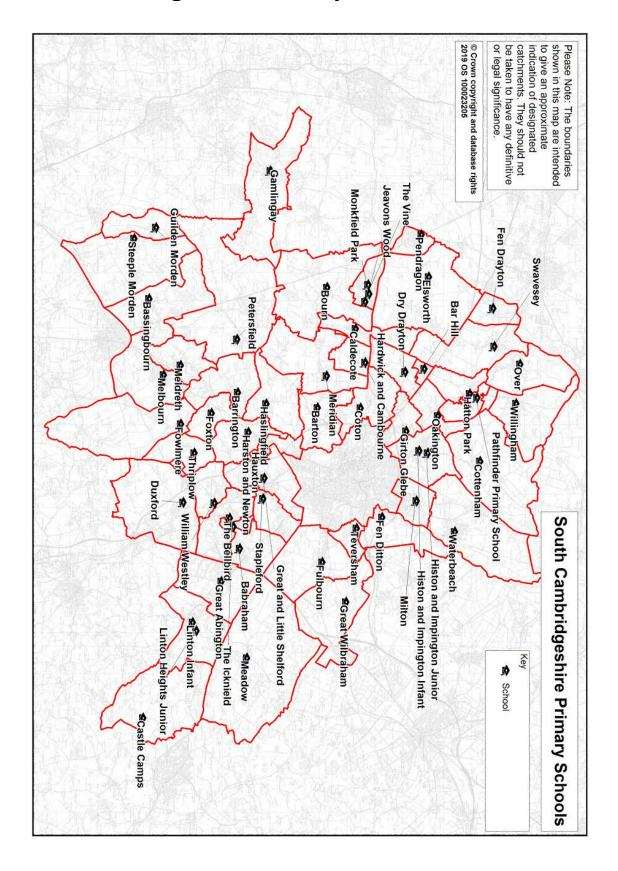
Telephone: 01733 240918 Main Street, Yaxley, PE7 3LU

School code: 2254 Age range: 4 to 7 PAN for 2021: 60

School type: Community

Catchment Area: Yaxley, south of Broadway and odd numbers in Broadway

# **South Cambridgeshire Primary Schools**



### **Oversubscription Criteria for Community and Voluntary Controlled schools**

#### **Oversubscription Criteria:**

Children who have a Statement of Special Educational Need (SEN) / Education Health and Care Plan (EHCP) that names the school will be admitted. NB. Those children with a statement of SEN / EHCP that does not name the school will be referred to the Statutory Assessment Team (SAT) to determine an appropriate place.

- 1. Children in Care (CIC) and Children who were previously in care (CIC) but ceased to be so by reason of adoption, a residence order (now known as a child arrangement order) or special guardianship order;
- 2. Children who appear to have been in state care outside of England and ceases to be in state care as a result of being adopted.
- 3. Children living in the catchment area with a sibling at the school (or partner infant/junior school) at the time of admission;
- 4. Children living in the catchment area;
- 5. Children living outside the catchment area who have a sibling at the school (or partner infant/junior school) at the time of admission;
- 6. Children of members of staff, providing that they have been employed for a minimum of two years and/or are recruited to fill a vacant post for which there is a demonstrable skills shortage.
- 7. Children who live outside the catchment area, but nearest the school as measured by a straight line.

In cases of equal merit in each set of criteria, priority will go to children living nearest the school as measured by a straight line. Please refer to the Glossary of Terms on pages 18 - 19 for further information.

# **Babraham C of E Primary School**

Telephone **01223 832322** 

High Street, Babraham, Cambridgeshire, CB22 3AG

School code: 3000 Age range: 4 to 11

PAN for 2021: 13 (The PAN for 2018-19 was 12.)

School type: Academy

Catchment Area: Babraham

#### **Oversubscription Criteria:**

Children who have a Statement of Special Educational Need (SEN) / Education Health and Care Plan (EHCP) that names the school will be admitted. NB. Those children with a statement of SEN / EHCP that does not name the school will be referred to the Statutory Assessment Team (SAT) to determine an appropriate place.

- 1. Children in Care (CIC) and children who were previously in care (CIC) but ceased to be so by reason of adoption, a residence order (now known as a child arrangement order) or special guardianship order;
- 2. Children living in the catchment area with a sibling at the school at the time of admission;
- 3. Children living in the catchment area;
- 4. Children living outside the catchment area who have a sibling at the school at the time of admission;
- 5. Children living outside the catchment area who have applied and been unable to gain a place at their Cambridgeshire catchment area school because of oversubscription;
- 6. Children who live outside the catchment area, but nearest the school as measured by a straight line.

In cases of equal merit in each set of criteria, priority will go to children living nearest the school as measured by a straight line. Please refer to the Glossary of Terms on pages 18 - 19 for further information.

### **Bar Hill Primary School**

Telephone: 01954 273305

Gladeside, Bar Hill, Cambridgeshire, CB23 8DY

School code: 2058 Age range: 4 to 11 PAN for 2021: 60 School type: Academy

Catchment Area: Bar Hill

### **Oversubscription Criteria:**

Children who have a Statement of Special Educational Need (SEN) / Education Health and Care Plan (EHCP) that names the school will be admitted. NB. Those children with a statement of SEN / EHCP that does not name the school will be referred to the Statutory Assessment Team (SAT) to determine an appropriate place.

- 1. Children in Care (CIC) and children who were previously in care (CIC) but ceased to be so by reason of adoption, a residence order (now known as a child arrangement order) or special guardianship order;
- 2. Children living in the catchment area with a sibling at the school at the time of admission;
- 3. Children living in the catchment area;
- 4. Children living outside the catchment area who have a sibling at the school at the time of admission;
- 5. Children living outside the catchment area who have applied and been unable to gain a place at their Cambridgeshire catchment area school because of oversubscription;
- 6. Children who live outside the catchment area, but nearest the school as measured by a straight line.

In cases of equal merit in each set of criteria, priority will go to children living nearest the school as measured by a straight line. Please refer to the Glossary of Terms on pages 18 - 19 for further information.

# Barrington C of E Primary School

Telephone: 01223 712273

Haslingfield Road, Barrington, Cambridgeshire, CB22 7RG

School code: 3001 Age range: 4 to 11

PAN for 2021: 30 (The PAN for 2018-19 was 20.)

School type: Voluntary controlled

Catchment Area: Barrington and Shepreth

Oversubscription Criteria: Please see page 113.

# **Barton C of E Primary School**

Telephone: 01223 262474

School Lane, Barton, Cambridgeshire, CB23 7BD

School code: 3301 Age range: 4 to 11 PAN for 2021: 20

School type: Voluntary aided

Catchment Area: Barton and Granchester

#### **Oversubscription Criteria:**

Children who have a Statement of Special Educational Need (SEN) / Education Health and Care Plan (EHCP) that names the school will be admitted. NB. Those children with a statement of SEN / EHCP that does not name the school will be referred to the Statutory Assessment Team (SAT) to determine an appropriate place..

- 1. Children in Care (CIC) and children who were in care (CIC) but ceased to be so by reason of adoption, a child arrangement order (resident order) or special guardianship order;
- 2. Children who appear to have been in state care outside of England and ceased to be in state care as a result of being adopted.
- 3. Children living within the county parishes of Barton and Grantchester (the school catchment area);
- 4. Children who have a sibling at the school at the date of admission;
- 5. Children whose families are involved in the life and work of St Peter's Church Barton or the Church of St Andrew & St Mary, Grantchester but who live outside the school catchment area;
- 6. Children whose families are involved in the life and work of any other Christian church, who live outside the catchment area, and who choose Barton because of its Church Aided status;
- 7. Children of staff where the member of staff has been employed at the school for two or more years at the time at which the application for admission to the school is made;
- 8. Children whose parents have expressed a wish for their child to attend Barton School.

A completed Reference Form (Supplementary Information Form) will be required to confirm a family's involvement in the life and work of St Peter's Church, Barton, the Church of St Andrew and St Mary, Grantchester or any other Christian church and any positive responses under this criterion will be treated equally.

In cases of equal merit in each set of criteria, priority will go to children living nearest the school as measured by a straight line. Please refer to the Glossary of Terms on pages 18 - 19 for further information.

# **Bassingbourn Primary School**

Telephone: 01763 242460

Brook Road, Bassingbourn Cum Kneesworth, SG8 5NP

School code: 2002 Age range: 4 to 11 PAN for 2021: 50

School type: Community

Catchment Area: Bassingbourn, Shingay-cum-Wendy, Kneesworth

Oversubscription Criteria: Please see page 113.

# The Bellbird Primary School

Telephone: 01223 833216

Link Road, Sawston, Cambridgeshire, CB22 3GB

School code: 3943 Age range: 4 to 11 PAN for 2021: 60

School type: Community

**Catchment Area:** Sawston – west of a line extending to the northern boundary and passing through the water tower (Babraham Road) to Church Lane, and also to the south to include High Street London Road developments and Pampisford.

### **Bourn C of E Primary Academy**

Telephone: 01954 719282

Riddy Lane, Bourn, Cambridgeshire, CB23 2SP

School code: 3002 Age range: 4 to 11 PAN for 2021: 28 School type: Academy

Catchment Area: Bourn, Caxton, Kingston and Longstowe

#### **Oversubscription Criteria:**

Children who have a Statement of Special Educational Need (SEN) / Education Health and Care Plan (EHCP) that names the school will be admitted. NB. Those children with a statement of SEN / EHCP that does not name the school will be referred to the Statutory Assessment Team (SAT) to determine an appropriate place.

- 1. Children in Care (CIC) and children who were previously in care (CIC) but ceased to be so by reason of adoption, a residence order (now known as a child arrangement order) or special guardianship order;
- 2. Children living in the School's catchment area with a sibling (child living in the same home) at the School at the time of admission.
- 3. Children living outside the catchment area with a sibling (child living in the same home) at the school at the time of admission.
- 4. Children living in the catchment area.
- 5. Children of staff where the member of staff has been employed at the school for two or more years at the time at which the application for admission to the school is made
- 6. Other children whose parents have expressed a wish for their child to attend Bourn Primary.

In cases of equal merit in each set of criteria, priority will go to children living nearest the school as measured by a straight line. Please refer to the Glossary of Terms on pages 18 - 19 for further information.

# **Caldecote Primary School**

Telephone: 01954 210263

Highfields Road, Highfields, Caldecote, Cambridgeshire, CB23 7NX

School code: 2004 Age range: 4 to 11 PAN for 2021: 30

School type: Community

Catchment Area: Caldecote (South Cambridgeshire) and Childerley

Oversubscription Criteria: Please see page 113.

# **Castle Camps C of E Primary School**

Telephone: **01799 584270** 

Church Lane, Castle Camps, Cambridgeshire, CB21 4TH

School code: 3008 Age range: 3 to 11 PAN for 2021: 20

School type: Voluntary controlled

**Catchment Area:** Castle Camps, Shudy Camps, Camps End, Horseheath, Cardinals Green bounded to the south and east by county boundaries.

Oversubscription Criteria: Please see page 113.

### **Coton C of E Primary School**

Telephone: 01954 210339

Whitwell Way, Coton, Cambridgeshire, CB23 7PW

School code: 3011 Age range: 4 to 11 PAN for 2021: 20

School type: Voluntary controlled

**Catchment Area:** Coton and Madingley

Oversubscription Criteria: Please see page 113.

# **Cottenham Primary School**

Telephone: **01954 250227** 

Lamb's Lane, Cottenham, Cambridgeshire, CB24 8TA

School code: 2006 Age range: 4 to 11 PAN for 2021: 90

School type: Community

Catchment Area: Cottenham and Rampton

Oversubscription Criteria: Please see page 113.

# **Dry Drayton C of E Primary School**

Telephone: 01954 780618

Park Street, Dry Drayton, Cambridgeshire, CB23 8DA

School code: 3012 Age range: 4 to 11 PAN for 2021: 10

School type: Voluntary controlled

Catchment Area: Dry Drayton

Oversubscription Criteria: Please see page 113.

# **Duxford C of E Primary School**

Telephone: 01223 712108

St John's Street, Duxford, Cambridgeshire, CB22 4RA

School code: 3041 Age range: 4 to 11 PAN for 2021: 35

School type: Voluntary controlled

\* An additional place was offered to meet catchment need.

Catchment Area: Duxford, Heathfields, Ickleton and Hinxton

# **Elsworth C of E Primary School**

Telephone: **01954 267272** 

Broad End, Elsworth, Cambridgeshire, CB23 4JD

School code: 3308 Age range: 4 to 11 PAN for 2021: 20

School type: Voluntary aided

**Catchment Area:** Elsworth School serves a catchment area comprising the villages of Boxworth, Conington, Elsworth and Knapwell. We also acknowledge that we attract applicants from a wider area due to our Church status.

### **Oversubscription Criteria:**

Children who have a Statement of Special Educational Need (SEN) / Education Health and Care Plan (EHCP) that names the school will be admitted. NB. Those children with a statement of SEN / EHCP that does not name the school will be referred to the Statutory Assessment Team (SAT) to determine an appropriate place.

- 1. Children in Care (CIC) and Children who were previously in care (CIC) but ceased to be so by reason of adoption, a residence order (now known as a child arrangement order) or special guardianship order
- 2. Children living in the catchment area with a sibling at the school at time of admission.
- 3. Children living in the catchment area.
- 4. Children living outside the catchment area who have a sibling at the school at the time of admission.
- 5. Children living outside the catchment area but are children of regular worshipping members of the Church of England.
- 6. Children living outside of catchment whose parents have chosen for their children to attend a Church of England school because of the school ethos.
- 7. Children living outside of catchment who have been unable to gain a place at their catchment area school because of oversubscription.
- 8. Then, priority will be given to children living outside the catchment area, but nearest to the school according to the shortest straight line distance.

Applicants from outside of the catchment area must also write a letter giving their reasons for choosing Elsworth. This letter must be submitted to the school.

In cases of equal merit priority will go to children living nearest the school by shortest straight line distance. Please refer to the Glossary of Terms on pages 18 - 19 for further information.

# Fen Ditton Community Primary School

Telephone: 01223 292342

Horningsea Road, Fen Ditton, Cambridge, CB5 8SZ

School code: 2009 Age range: 4 to 11 PAN for 2021: 25 School type: Academy

Catchment Area: Fen Ditton, Horningsea and Clayhithe

### **Oversubscription Criteria:**

Children who have a Statement of Special Educational Need (SEN) / Education Health and Care Plan (EHCP) that names the school will be admitted. NB. Those children with a statement of SEN / EHCP that does not name the school will be referred to the Statutory Assessment Team (SAT) to determine an appropriate place.

- 1. Children in Care (CIC) and children who were previously in care (CIC) but ceased to be so by reason of adoption, a residence order (now known as a child arrangement order) or special guardianship order;
  - 2. Children living in the catchment area with a sibling at the school at the time of admission;
  - 3. Children living in the catchment area;
  - 4. Children living outside the catchment area who have a sibling at the school at the time of admission;
  - 5. Children living outside the catchment area who have applied and been unable to gain a place at their Cambridgeshire catchment area school because of oversubscription;
  - 6. Children who live outside the catchment area, but nearest the school as measured by a straight line.

In cases of equal merit in each set of criteria, priority will go to children living nearest the school as measured by a straight line. Please refer to the Glossary of Terms on pages 18 - 19 for further information.

### **Fen Drayton Primary School**

Telephone: 01954 273346

Cootes Lane, Fen Drayton, Cambridgeshire, CB24 4SL

School code: 2010 Age range: 4 to 11 PAN for 2021: 15

School type: Community

Catchment Area: Fen Drayton

Oversubscription Criteria: Please see page 113.

### **Fenstanton and Hilton Primary School**

Telephone: 01480 375055

School Lane, Fenstanton, Huntingdon, PE28 9JR

School code: 2208 Age range: 4 to 11 PAN for 2021: 40

School type: Community

Catchment Area: Hilton and Fenstanton (excluding London Road, St Ives)

Oversubscription Criteria: Please see page 113.

# **Fowlmere Primary School**

Telephone: 01763 208203

The Butts, Fowlmere, Royston, SG8 7SL

School code: 2011 Age range: 4 to 11 PAN for 2021: 17

School type: Community

Catchment Area: Fowlmere, Great and Little Chishill, Chrishall Grange and Heydon

### **Foxton Primary School**

Telephone: 01223 712447

11 Hardman Road, Foxton, Cambridgeshire, CB22 6RN

School code: 2012 Age range: 4 to 11 PAN for 2021: 17

School type: Community

Catchment Area: Foxton

Oversubscription Criteria: Please see page 113.

### **Fulbourn Primary School**

Telephone: 01223 712525

School Lane, Fulbourn, Cambridgeshire, CB21 5BH

School code: 2328 Age range: 4 to 11 PAN for 2021: 45

School type: Community

Catchment Area: Fulbourn

Oversubscription Criteria: Please see page 113.

# **Gamlingay Village Primary School**

Telephone: 01767 650208

Station Road, Gamlingay, SG19 3HD

School code: 2014 Age range: 4 to 11 PAN for 2021: 48 School type: Academy

Catchment Area: Everton Heath, East Hatley, Hatley St George, Gamlingay and Tetworth

#### **Oversubscription Criteria:**

Children who have a Statement of Special Educational Need (SEN) / Education Health and Care Plan (EHCP) that names the school will be admitted. NB. Those children with a statement of SEN / EHCP that does not name the school will be referred to the Statutory Assessment Team (SAT) to determine an appropriate place.

- 1. Children in Care (CIC) and children who were previously in care (CIC) but ceased to be so by reason of adoption, a residence order (now known as a child arrangement order) or special guardianship order;
- 2. Children living in the catchment area with a sibling at the school at the time of admission;
- 3. Children living in the catchment area;
- 4. Children living outside the catchment area who have a sibling at the school at the time of admission;
- 5. Children living outside the catchment area who have applied and been unable to gain a place at their Cambridgeshire catchment area school because of oversubscription;
- 6. Children who live outside the catchment area, but nearest the school as measured by a straight line.

In cases of equal merit in each set of criteria, priority will go to children living nearest the school as measured by a straight line. Please refer to the Glossary of Terms on pages 18 - 19 for further information.

### **Girton Glebe Primary School**

Telephone: 01223 276484

Cambridge Road, Girton, Cambridgeshire, CB3 OPN

School code: 2015 Age range: 4 to 11 PAN for 2021: 30 School type: Academy

Catchment Area: Girton

### **Oversubscription Criteria:**

Children who have a Statement of Special Educational Need (SEN) / Education Health and Care Plan (EHCP) that names the school will be admitted. NB. Those children with a statement of SEN / EHCP that does not name the school will be referred to the Statutory Assessment Team (SAT) to determine an appropriate place.

- 1. Children in Care (CIC) and Children who were previously in care (CIC) but ceased to be so by reason of adoption, a residence order (now known as a child arrangement order) or special guardianship order;
- 2. Children who appear to have been in state care outside of England and ceases to be in state care as a result of being adopted.
- 3. Children living in the catchment area with a sibling at the school (or partner infant/junior school) at the time of admission;
- 4. Children living in the catchment area;
- 5. Children living outside the catchment area who have a sibling at the school (or partner infant/junior school) at the time of admission;
- 6. Children of members of staff, providing that they have been employed for a minimum of two years and/or are recruited to fill a vacant post for which there is a demonstrable skills shortage.
- 7. Children who live outside the catchment area, but nearest the school as measured by a straight line.

In cases of equal merit in each set of criteria, priority will go to children living nearest the school as measured by a straight line. Please refer to the Glossary of Terms on page pages 18-19 for further information.

# **Great and Little Shelford C of E Primary School**

Telephone: 01223 843107

Church Street, Great Shelford, Cambridgeshire, CB22 5EL

School code: 3310 Age range: 4 to 11 PAN for 2021: 30

School type: Voluntary aided

Catchment Area: Great Shelford, Little Shelford as well as wider on religious grounds

#### **Oversubscription Criteria:**

Children who have a Statement of Special Educational Need (SEN) / Education Health and Care Plan (EHCP) that names the school will be admitted. NB. Those children with a statement of SEN / EHCP that does not name the school will be referred to the Statutory Assessment Team (SAT) to determine an appropriate place.

- Children in Care (CIC) and children who were in care (CIC) but ceased to be so by reason of adoption, a child arrangement order (resident order) or special guardianship order (supportive evidence will be required);
- Children living in the parishes of Great and Little Shelford using the following criteria in order:
  - a) The attendance of a brother or sister at the time of admission;

- b) Children whose families are involved in the life and work of St Mary's Church, Great Shelford or All Saint's Church, Little Shelford in the following order of priority: i) families at the heart of their church ii) families attached to their church iii) families known to their church
- c) Children whose families are involved in the life and work of any other Christian church in the following order of priority: i) families at the heart of their church ii) families attached to their church iii) families known to their church
- d) Children living closest to the school according to the shortest straight line distance
- 3. Children applying from outside Great and Little Shelford using the same criteria and in order as in 2) above.

Under criteria 2 and 3 above, applications made under sub-sections b) and c) must be supported by the completion of the school's Supplementary Information Form. This SIF should be submitted to the school by the application deadline. In case of equal merit, priority will go to children living nearest to the school according to the shortest straight line distance. Please refer to the Glossary of Terms on pages 18 - 19 for further information.

### **Great Abington Primary School**

Telephone: 01223 891362

High Street, Great Abington, Cambridgeshire, CB21 6AE

School code: 2016 Age range: 4 to 11 PAN for 2021: 20

School type: Community

Catchment Area: Great Abington, Little Abington and Hildersham

Oversubscription Criteria: Please see page 113.

# **Great Wilbraham C of E Primary School**

Telephone: 01223 880408

Church Street, Wilbraham, Cambridgeshire, CB21 5JQ

School code: 3017 Age range: 3 to 11 PAN for 2021: 15

School type: Voluntary controlled

Catchment Area: Great Wilbraham, Little Wilbraham and Six Mile Bottom

Oversubscription Criteria: Please see page 113.

# **Guilden Morden C of E Primary Academy**

Telephone: 01763 852318

Pound Green, Guilden Morden, SG8 0JZ

School code: 2042 Age range: 4 to 11 PAN for 2021: 12 School type: Academy

Catchment Area: Guilden Morden

#### **Oversubscription Criteria:**

Children who have a Statement of Special Educational Need (SEN) / Education Health and Care Plan (EHCP) that names the school will be admitted. NB. Those children with a statement of SEN / EHCP that does not name the school will be referred to the Statutory Assessment Team (SAT) to determine an appropriate place.

- 1. Children in Care (CIC) and children who were previously in care (CIC) but ceased to be so by reason of adoption, a residence order (now known as a child arrangement order) or special guardianship order;
- 2. Children living in the catchment area with a sibling at the school at the time of admission;
- 3. Children living in the catchment area;
- 4. Children living outside the catchment area who have a sibling at the school at the time of admission;
- 5. Children living outside the catchment area who have applied and been unable to gain a place at their Cambridgeshire catchment area school because of oversubscription;
- Children who live outside the catchment area, but nearest the school as measured by a straight line.

In cases of equal merit in each set of criteria, priority will go to children living nearest the school as measured by a straight line. Please refer to the Glossary of Terms on pages 18 - 19 for further information.

## Hardwick and Cambourne Community Primary School -Hardwick

Limes Road, Hardwick, Cambridgeshire, CB23 7RE

Sheepfold Lane, Cambourne, CB23 6FR. Telephone: 01954 210070

School code: 2315 Age range: 2 to 11 PAN for 2021: 105 School type: Community

The catchment area will now serve the village of Hardwick, and the whole of Cambourne.

Oversubscription Criteria: Please see page 113.

# Harston and Newton Primary School

Telephone: 01223 870345

High Street, Harston, Cambridgeshire, CB22 7PX

School code: 2018 Age range: 4 to 11 PAN for 2021: 25

School type: Community

Catchment Area: Harston and Newton

Oversubscription Criteria: Please see page 113.

# **Haslingfield Primary School**

Telephone: 01223 870457

High Street, Haslingfield, Cambridgeshire, CB23 1JW

School code: 3035 Age range: 4 to 11 PAN for 2021: 20

School type: Voluntary controlled

Catchment Area: Haslingfield and Harlton

# **Hatton Park Primary School**

Telephone: 01954 273315

Hatton's Park, Longstanton, Cambridgeshire, CB24 3DL

School code: 2007 Age range: 4 to 11 PAN for 2021: 30 School type: Academy

Catchment Area: Longstanton

#### **Oversubscription Criteria:**

Children who have a Statement of Special Educational Need (SEN) / Education Health and Care Plan (EHCP) that names the school will be admitted. NB. Those children with a statement of SEN / EHCP that does not name the school will be referred to the Statutory Assessment Team (SAT) to determine an appropriate place.

- 1. Children in Care (CIC) and children who were previously in care (CIC) but ceased to be so by reason of adoption, a residence order (now known as a child arrangement order) or special guardianship order;
- 2. Children living in the catchment area with a sibling at the school at the time of admission.
- 3. Children living in the catchment area.
- 4. Children living outside the catchment area who have a sibling at the school at the time of admission.
- 5. Children living outside the catchment area who have applied and been unable to gain a place at their Cambridgeshire catchment area school because of oversubscription.
- 6. Children who live outside the catchment area, but nearest the school as measured by a straight line.

In cases of equal merit in each set of criteria, priority will go to children living nearest the school as measured by a straight line. Please refer to the Glossary of Terms on pages 18 - 19 for further information.

### **Hauxton Primary School**

Telephone: 01223 870364

Jopling Way, Hauxton, Cambridgeshire, CB22 5HY

School code: 2205 Age range: 4 to 11 PAN for 2021: 15

School type: Community

Catchment Area: Hauxton

Oversubscription Criteria: Please see page 113.

# **Histon and Impington Park Primary**

Telephone: 01223 568826

New School Road, Histon, Cambridgeshire, CB24 9LL

The school will be relocating to a new building on Glebe Way, Histon, CB24 9AQ from September 2021 and will be re-named to become an all-through primary school.

School code: 2319 Age range: 4 to 11

PAN for 2021: 60 (The PAN for 2020-21 was 90).

School type: Academy

Catchment Area: Histon and Impington

#### **Oversubscription Criteria:**

Children who have a Statement of Special Educational Need (SEN) / Education Health and Care Plan (EHCP) that names the school will be admitted. NB. Those children with a statement of SEN / EHCP that does not name the school will be referred to the Statutory Assessment Team (SAT) to determine an appropriate place.

- 1. Children in Care (CIC) and children who were previously in care (CIC) but ceased to be so by reason of adoption, a residence order (now known as a child arrangement order) or special guardianship order;
- 2. Children living in the catchment area with a sibling at the school at the time of admission.
- 3. Children living in the catchment area.
- 4. Children living outside the catchment area who have a sibling at the school at the time of admission.
- 5. Children living outside the catchment area who have applied and been unable to gain a place at their Cambridgeshire catchment area school because of oversubscription.
- 6. Children who live outside the catchment area, but nearest the school as measured by a straight line.

In cases of equal merit in each set of criteria, priority will go to children living nearest the school as measured by a straight line. Please refer to the Glossary of Terms on pages 18 - 19 for further information.

# **Histon and Impington Brook Primary**

Telephone: 01223 712192

The Green, Histon, Cambridgeshire, CB24 9JA

From September 2021, the school will become an all-through primary school and re-named.

School code: 2318 Age range: 4 to 11

PAN for 2021: 60 (The PAN for 2020-21 was 90.)

School type: Academy

Catchment Area: Histon and Impington

#### **Oversubscription Criteria:**

Children who have a Statement of Special Educational Need (SEN) / Education Health and Care Plan (EHCP) that names the school will be admitted. NB. Those children with a statement of SEN / EHCP that does not name the school will be referred to the Statutory Assessment Team (SAT) to determine an appropriate place.

- 1. Children in Care (CIC) and children who were previously in care (CIC) but ceased to be so by reason of adoption, a residence order (now known as a child arrangement order) or special guardianship order;
- 2. Children living in the catchment area with a sibling at the school at the time of admission.
- 3. Children living in the catchment area.
- 4. Children living outside the catchment area who have a sibling at the school at the time of admission.
- 5. Children living outside the catchment area who have applied and been unable to gain a place at their Cambridgeshire catchment area school because of oversubscription.
- Children who live outside the catchment area, but nearest the school as measured by a straight line.

In cases of equal merit in each set of criteria, priority will go to children living nearest the school as measured by a straight line. Please refer to the Glossary of Terms on pages 18 - 19 for further information.

# The Icknield Primary School

Telephone: 01223 508750

Lynton Way, Sawston, Cambridgeshire, CB22 3EA

School code: 2202 Age range: 4 to 11 PAN for 2021: 30

School type: Foundation with a Trust

**Catchment Area:** Sawston – east of a line extending to the northern boundary and passing through the water tower (Babraham Road) to Church Lane and also to the south not including High Street London Road developments.

#### **Oversubscription Criteria:**

Children who have a Statement of Special Educational Need (SEN) / Education Health and Care Plan (EHCP) that names the school will be admitted. NB. Those children with a statement of SEN / EHCP that does not name the school will be referred to the Statutory Assessment Team (SAT) to determine an appropriate place.

- 1. Children in Care (CIC) and children who were previously in care (CIC) but ceased to be so by reason of adoption, a residence order (now known as a child arrangement order) or special guardianship order;
- 2. The child resides in the school's catchment area with a sibling attending the school at the time of admission.
- 3. The child resides in the school's catchment area.
- 4. The child does not reside in the catchment area for the school but has a sibling attending the school at the time of admission.
- 5. The child does not reside in the catchment area

In cases of equal merit in each set of criteria, priority will go to children living nearest the school as measured by a straight line. Please refer to the Glossary of Terms on pages 18 - 19 for further information.

# **Jeavons Wood Primary School**

Telephone: 01954 717180

Eastgate, Great Cambourne, CB23 6DZ

School code: 5205 Age range: 4 to 11 PAN for 2021: 60 School type: Academy

**Catchment Area:** The school will serve the whole of Cambourne. Please also see entry for Hardwick Primary School.

#### **Oversubscription Criteria:**

Children who have a Statement of Special Educational Need (SEN) / Education Health and Care Plan (EHCP) that names the school will be admitted. NB. Those children with a statement of SEN / EHCP that does not name the school will be referred to the Statutory Assessment Team (SAT) to determine an appropriate place.

- 1. Children in Care (CIC) and children who were previously in care (CIC) but ceased to be so by reason of adoption, a residence order (now known as a child arrangement order) or special guardianship order;
- 2. Children with a sibling at the school at the time of admission and who live in the catchment area;
- 3. Children living in the catchment area;
- 4. Children living outside the catchment area who have a sibling at the school at the time of admission;
- 5. Children living outside the catchment area who have applied and been unable to gain a place at their Cambridgeshire catchment area school because of oversubscription
- 6. Children who live out of catchment.

In cases of equal merit in each set of criteria, priority will go to children living nearest the school as measured by a straight line. Please refer to the Glossary of Terms on pages 18 - 19 for further information.

### **Linton C of E Infant School**

Telephone: 01223 891421 Church Lane, Linton, CB21 4JX

School code: 3317 Age range: 4 to 7 PAN for 2021: 60

School type: Voluntary aided

Catchment Area: Linton, Bartlow as well as a wider area on religious grounds.

### **Oversubscription Criteria:**

Children who have a Statement of Special Educational Need (SEN) / Education Health and Care Plan (EHCP) that names the school will be admitted. NB. Those children with a statement of SEN / EHCP that does not name the school will be referred to the Statutory Assessment Team (SAT) to determine an appropriate place.

- 1. Children in Care (CIC) and children who were previously in care (CIC) but ceased to be so by reason of adoption, a residence order (now known as a child arrangement order) or special guardianship order;
- 2. Children living within the catchment area with a sibling (i.e. a child living in the same home) attending the school (or Linton Heights Junior School) at the time of admission;
- Children living within the catchment area;
- 4. Children whose families are involved in the life and work of St Mary's Church Linton or St Mary's Church Bartlow, but who live outside the catchment area. (A letter from the Team Rector will be required to confirm a family's involvement in the life and work of St Mary's Churches Linton or Bartlow and any positive responses under this criterion will be treated equally);
- 5. Children living outside the catchment area with a sibling (i.e. a child living in the same home) attending the school (or Linton Heights Junior School) at the time of admission.
- Children living nearest to the school measured by the shortest straight line distance.

In cases of equal merit in each set of criteria, priority will go to children living nearest the school as measured by a straight line. Please refer to the Glossary of Terms on pages 18 - 19 for further information.

# **Linton Heights Junior School**

Telephone: 01223 892210

Wheatsheaf Way, Linton, CB21 4XB

School code: 2204 Age range: 7 to 11 PAN for 2021: 60 School type: Academy

Catchment Area: Linton, Bartlow.

#### **Oversubscription Criteria:**

Children who have a Statement of Special Educational Need (SEN) / Education Health and Care Plan (EHCP) that names the school will be admitted. NB. Those children with a statement of SEN / EHCP that does not name the school will be referred to the Statutory Assessment Team (SAT) to determine an appropriate place.

- 1. Children in Care (CIC) and children who were previously in care (CIC) but ceased to be so by reason of adoption, a residence order (now known as a child arrangement order) or special guardianship order;
- 2. Children who live in the catchment area, attend the partner infant school and who have a sibling at the school (or partner infant school) at the time of admission.
- 3. Children who live in the catchment area who have a sibling at the school (or partner infant school) at the time of admission.
- 4. Children who live in the catchment area and who attend the partner infant school.

- 5. Children living in the catchment area.
- 6. Children who live outside the catchment area, but attend the partner infant school and have a sibling at the school (or partner infant school) at the time of admission.
- 7. Children who live outside the catchment area, but have a sibling at the school (or partner infant school) at the time of admission.
- 8. Children who live outside the catchment area, but who attend the partner infant school.
- 9. Children living outside the catchment area who have applied and been unable to gain a place at their Cambridgeshire catchment area school because of oversubscription.
- 10. Children who live outside the catchment area, but nearest the school as measured by a straight line.

In cases of equal merit in each set of criteria, priority will go to children living nearest the school as measured by a straight line.

### **The Meadow Primary School**

Telephone: 01223 894400

High Street, Balsham, Cambridgeshire, CB21 4DJ

School code: 2025 Age range: 4 to 11 PAN for 2021: 40 School type: Academy

Catchment Area: Balsham, Streetly End, West Wickham, Weston Colville and West Wratting

### **Oversubscription Criteria:**

Children who have a Statement of Special Educational Need (SEN) / Education Health and Care Plan (EHCP) that names the school will be admitted. NB. Those children with a statement of SEN / EHCP that does not name the school will be referred to the Statutory Assessment Team (SAT) to determine an appropriate place.

- 1. Children in Care (CIC) and children who were previously in care (CIC) but ceased to be so by reason of adoption, a residence order (now known as a child arrangement order) or special guardianship order;
- 2. Children living in the catchment area with a sibling at the school at the time of admission.
- 3. Children living in the catchment area.
- 4. Children living outside the catchment area who have a sibling at the school at the time of admission.
- 5. Children living outside the catchment area who have applied and been unable to gain a place at their Cambridgeshire catchment area school because of oversubscription.
- 6. Children who live outside the catchment area, but nearest the school as measured by a straight line.

In cases of equal merit in each set of criteria, priority will go to children living nearest the school as measured by a straight line. Please refer to the Glossary of Terms on pages 18 - 19 for further information.

# **Melbourn Primary School**

Telephone: 01763 223457

Mortlock Street, Melbourn, SG8 6DB

School code: 2028 Age range: 4 to 11 PAN for 2021: 60

School type: Community

Catchment Area: Melbourn

### **Meldreth Primary School**

Telephone: 01763 260432 High Street, Meldreth, SG8 6LA

School code: 2029 Age range: 4 to 11

PAN for 2021: 30 (The PAN for 2020-21 was 25.)

School type: Community

Catchment Area: Meldreth

Oversubscription Criteria: Please see page 113.

### The Meridian Primary School

Telephone: 01223 262423

Harbour Avenue, Comberton, Cambridgeshire, CB23 7DD

School code: 2059 Age range: 4 to 11 PAN for 2021: 45

School type: Community

Catchment Area: Comberton, Great Eversden, Little Eversden and Toft

Oversubscription Criteria: Please see page 113.

# Milton C of E Primary School (Academy)

Telephone: 01223 508783

Humphries Way, Milton, Cambridgeshire, CB24 6DL

School code: 3026 Age range: 4 to 11 PAN for 2021: 60 School type: Academy

Catchment Area: Milton

#### **Oversubscription Criteria:**

Children who have a Statement of Special Educational Need (SEN) / Education Health and Care Plan (EHCP) that names the school will be admitted. NB. Those children with a statement of SEN / EHCP that does not name the school will be referred to the Statutory Assessment Team (SAT) to determine an appropriate place.

- 1. Children in Care (CIC) and children who were previously in care (CIC) but ceased to be so by reason of adoption, a residence order (now known as a child arrangement order) or special guardianship order
- 2. Children living in the catchment area with a sibling at the school at the time of admission;
- 3. Children living in the catchment area;
- 4. Children living outside the catchment area who have a sibling at the school at the time of admission;
- 5. Children living outside the catchment area who have applied and been unable to gain a place at their Cambridgeshire catchment area school because of oversubscription;
- 6. Children who live outside the catchment area, but nearest the school as measured by a straight line.

In cases of equal merit in each set of criteria, priority will go to children living nearest the school as measured by a straight line. Please refer to the Glossary of Terms on pages 18 - 19 for further information.

### **Monkfield Park Primary School**

Telephone: 01954 273377

School Lane, Great Cambourne, CB23 5AX

School code: 2449 Age range: 4 to 11 PAN for 2021: 60 School type: Community

Catchment Area: The school will serve the whole of Cambourne. Please also see entry for Hardwick Primary

School.

Oversubscription Criteria: Please see page 113.

## Oakington C of E Primary School

Telephone: 01223 232328

Water Lane, Oakington and Westwick, CB24 3AL

School code: 2096 Age range: 4 to 11 PAN for 2021: 25 School type: Academy

Catchment Area: Oakington and Westwick (and a wider area on religious grounds)

### **Oversubscription Criteria:**

Children who have a Statement of Special Educational Need (SEN) / Education Health and Care Plan (EHCP) that names the school will be admitted. NB. Those children with a statement of SEN / EHCP that does not name the school will be referred to the Statutory Assessment Team (SAT) to determine an appropriate place.

The oversubscription criteria are as follows:

- 1. Children in Care (CIC) and children who were previously in care (CIC) but ceased to be so by reason of adoption, a residence order (now known as a child arrangement order) or special guardianship order;
- 2. Children living in the parishes of Oakington and Westwick at the time of admission.
- 3. Children living outside Oakington and Westwick with a sibling at the school at the time of admission.
- 4. Children living outside Oakington and Westwick, with priority being given to those who live closest.

If it becomes necessary to consider children who satisfy the same admission criteria, priority will be given to children who live nearest the school. The distance, for admission purposes, is measured using the straight line distance from the reference point of the home to the reference point of the school, both as determined by the National Land and Property Gazetteer (NPLG). Please refer to the Glossary of Terms on pages 18 - 19 for further information.

Sibling means having at least one parent in common or living in the same household as brother and sisters.

# **Over Primary School**

Telephone: **01954 273332** 

Long Furlong, Over, Cambridgeshire, CB24 5PG

School code: 2031 Age range: 4 to 11 PAN for 2021: 30

School type: Community

The PAN for 2018-19 was 40.

Catchment Area: Over

Oversubscription Criteria: Please see page 113.

### The Pathfinder C of E Primary School

Telephone: 01954 584801

Pathfinder Way, Northstowe CB24 1AA

School code: 3302 Age range: 4 to 11

PAN for 2021: 45 (The PAN for 2020-21 was 30.)

School type: Voluntary aided

The school is being built as 3 Forms of Entry with a final PAN of 90.

**Catchment Area:** This school serves the new community of Northstowe, South Cambridgeshire, and welcomes pupils from a wider area on religious grounds.

### **Oversubscription Criteria:**

Children who have a Statement of Special Educational Need (SEN) / Education Health and Care Plan (EHCP) that names the school will be admitted. NB. Those children with a statement of SEN / EHCP that does not name the school will be referred to the Statutory Assessment Team (SAT) to determine an appropriate place.

Parents who wish to have their children educated in a Church of England School will have their requests for admission considered, but in the event of the school being oversubscribed, applications will be considered in the following order of priority:

- 1. Children in Care (CIC) and children who were in care (CIC) but ceased to be so by reason of adoption, a child arrangement order (resident order) or special guardianship order;
- 2. Children living in the catchment area with a sibling at the school at the time of admission;
- 3. Children living in the catchment area;
- 4. Children living outside the catchment area who have a sibling at the school at the time of admission;
- 5. Children of regular worshippers of a Christian church who have expressed a preference for a church school education;
- 6. Children living outside the catchment area.

NB. All parents wishing to apply under the school's religious criteria must also provide a letter from their parish priest, minister or religious leader confirming the family is known and involved in the life of the church or worshipping community

In cases of equal merit in each set of criteria, priority will go to children living nearest the school as measured by a straight line from the reference point of the home to the reference point of the school, both as determined by the OS AddressBase Premium™.

# **Pendragon Primary School**

Telephone: 01480 830267

Varrier Jones Drive, Papworth Everard, Cambridgeshire, CB23 3XQ

School code: 2033 Age range: 4 to 11 PAN for 2021: 60

School type: Community

Catchment Area: Papworth Everard

Oversubscription Criteria: Please see page 113.

## Petersfield C of E Primary School

Telephone: 01223 207382

Hurdleditch Road, Orwell, SG8 5QG

School code: 3331 Age range: 4 to 11 PAN for 2021: 30

School type: Voluntary aided

**Catchment Area:** The catchment area is defined as the ecclesiastical parishes of Arrington, Croydon, Orwell, Tadlow, Whaddon, Wimpole. Applications are welcome to this Church of England (Aided) School from all children, regardless of religious affiliation.

#### **Oversubscription Criteria:**

Children who have an education and health care plan (EHCP) or statement of special educational needs that names the school will be admitted. NB: Those children with an education and health care plan (EHCP) or statement of special educational needs that does not name the school will be referred to Student Assessment to determine an appropriate

place.

- 1. Children in care (CIC) and children who were in care (CIC) but ceased to be so by reason of adoption, a child arrangement order or special guardianship order;
- Children who appear to the admission authority of the school and the local authority in which the school is situated, to have been in state care, outside of England, and ceased to be in state care as a result of being adopted
- Children living in the catchment area with a sibling at the school at the time of admission.
- 4. Children living in the catchment area.
- 5. Children living outside the catchment area with a sibling at the school at the time of admission.
- 6. Children living outside the catchment area whose parents attend Christian Churches which are members of Churches Together in England.

https://www.cte.org.uk/Groups/234690/Home/About/Membership of CTE/Member Churches\_of/Member \_Churches\_of.aspx. This needs to be substantiated in the form of a letter from their priest or minister who will determine what regular attendance is in their opinion given the context of the parish.

7. Children living outside the catchment area who live nearest the school as measured by straight line.

In cases of equal merit priority will go to children living nearest the school by shortest straight line distance. Please refer to the Glossary of Terms on pages 18 - 19 for further information.

# Stapleford Community Primary School

Telephone: 01223 508720

Bar Lane, Stapleford, Cambridgeshire, CB22 5BJ

School code: 2041 Age range: 2 to 11 PAN for 2021: 30 School type: Academy

Catchment Area: Stapleford

#### **Oversubscription Criteria:**

Children who have a Statement of Special Educational Need (SEN) / Education Health and Care Plan (EHCP) that names the school will be admitted. NB. Those children with a statement of SEN / EHCP that does not name the school will be referred to the Statutory Assessment Team (SAT) to determine an appropriate place.

- 1 Children in Care (CIC) and Children who were previously in care (CIC) but ceased to be so by reason of adoption, a residence order (now known as a child arrangement order) or special guardianship order
- The child resides in the school's catchment area with a sibling attending the school at time of admission.
- The child resides in the school's Catchment Area;
- 4 The child does not reside in the catchment area for the school but has a sibling attending the school at the time of admission.
- 5. The child does not reside in the Catchment Area.

In cases of equal merit, priority will go to the child closest to the school by the shortest straight line distance. Please refer to the Glossary of Terms on pages 18 - 19 for further information.

# Steeple Morden C of E Primary School

Telephone: 01763 852474

7 Hay Street, Steeple Morden, SG8 0PD

School code: 3029 Age range: 4 to 11 PAN for 2021: 30

School type: Voluntary controlled

Catchment Area: Steeple Morden, Litlington, Abington Pigotts, Odsey

Oversubscription Criteria: Please see page 113.

# **Swavesey Primary School**

Telephone: 01954 273312

Middle Watch, Swavesey, Cambridgeshire, CB24 4RN

School code: 2046 Age range: 4 to 11 PAN for 2021: 40

School type: Community

Catchment Area: Swavesey and Lolworth

Oversubscription Criteria: Please see page 113.

# Teversham C of E Primary School

Telephone: **01223 293357** 

Church Road, Teversham, Cambridge, CB1 9AZ

School code: 3325 Age range: 4 to 11 PAN for 2021: 30

School type: Voluntary aided

**Catchment area:** The school has a catchment area, defined by the Local Authority, but welcome applications from all children, regardless of religious affiliation or residential location. Information about the catchment area is available from the Local Authority or the school.

### **Oversubscription Criteria:**

Children who have a Statement of Special Educational Need (SEN) / Education Health and Care Plan (EHCP) that names the school will be admitted. NB. Those children with a statement of SEN / EHCP that does not name the school will be referred to the Statutory Assessment Team (SAT) to determine an appropriate place.

- 1. Children in Care (CIC) and children who were previously in care (CIC) but ceased to be so by reason of adoption, a residence order (now known as a child arrangement order) or special guardianship order
- 2. Children who live in the catchment area with a sibling at the school at the time of admission;
- 3. Children who live in the catchment area whose parents worship regularly at a Christian Church
- 4. Children who live in the catchment area;
- 5. Children outside the catchment area with a sibling at the school at the time of admission;
- 6. Children living outside the catchment area whose parents worship regularly at a Christian Church.
- 7. Children who live nearest the school according to the shortest straight line distance.

In cases of equal merit priority will go to children living nearest the school by shortest straight line distance. Please refer to the Glossary of Terms on pages 18 - 19 for further information. Regular worshipping members' means at least once a month average attendance. The Governing Body requires a letter from the parent's incumbent or other religious leader for applications under the church criteria. These letters should indicate which of the criteria is met.

# Thriplow C of E Primary School

Telephone: 01763 208213 School Lane, Thriplow, SG8 7RH

School code: 3326 Age range: 4 to 11 PAN for 2021: 20 School type: Academy

Catchment Area: Thriplow School serves the County Parish of Thriplow (which includes Thriplow village, Thriplow Heath, Pepperslade, Hurdles Way, Heathfield, and Ringstone). For transport purposes the Local Authority excludes from the catchment area those houses in Thriplow Parish which are located to the west in Pepperslade and Heathfield. Provided there are places and the school is working within its planned admission number PAN, (currently 20 children) the school is pleased to take any children whose parents choose to send them to Thriplow, irrespective of where they live.

#### **Oversubscription Criteria:**

Children with a Statement of Special Educational Needs in which Thriplow School is named will be admitted. Those children with a Special Statement of Educational Need that does not name the school will be referred to Student Assessment to determine an appropriate place.

All preferences are treated equally, however in the event that there are more applications to attend Thriplow School than there are places available the following criteria will be applied in order of priority:

- 1. Children in Care (CIC) and children who were in care (CIC) but ceased to be so by reason of adoption, a residence order or care arrangement order or special guardianship order;
- 2. Children residing in the catchment area at the time of admission;
- 3. Children living outside the catchment area with a sibling at the time of admission.
- Children living outside the catchment area, with priority being given to those who live closest.

<sup>\*</sup> The criteria are not the same as those for 2019-20.

If it becomes necessary to consider children who satisfy the same admission criteria, priority will be given to children who live nearest the school. The distance, for admission purposes, is measured using the straight line distance from the reference point of the home to the reference point of the school, both as determined by the National Land and Property Gazetteer (NPLG).

In cases of equal merit in each set of criteria, priority will go to children living nearest the school as measured by a straight line. Please refer to the Glossary of Terms on pages 18 - 19 for further information.

### The Vine Inter Church Primary School

Telephone: 01954 719630

The Vines, Upper Cambourne, CB23 6DY

School code: 3389 Age range: 4 to 11 PAN for 2021: 60

School type: Voluntary aided

**Catchment Area:** The school will serve the whole of Cambourne. Please also see entry for Hardwick Primary School.

### **Oversubscription Criteria:**

Children who have a Statement of Special Educational Need (SEN) / Education Health and Care Plan (EHCP) that names the school will be admitted. NB. Those children with a statement of SEN / EHCP that does not name the school will be referred to the Statutory Assessment Team (SAT) to determine an appropriate place.

- 1. Children in Care (CIC) and children who were in care (CIC) but ceased to be so by reason of adoption, a child arrangement order (resident order) or special guardianship order;
- 2. Children living in the catchment area with a sibling at the school at the school at the time of admission;
- 3. Children living in the catchment area;
- 4. Children living outside of the catchment area who have a sibling at the school at the time of admission
- 5. Children living outside the catchment area who have applied and been unable to gain a place at their Cambridgeshire catchment area school because of oversubscription;
- 6. Children who live out of catchment.

In cases of equal merit, priority will go to children living nearest the school according to the shortest straight line distance. Please refer to the Glossary of Terms on pages 18 - 19 for further information.

# **Waterbeach Community Primary School**

Telephone: 01223 718988

High Street, Waterbeach, Cambridgeshire, CB25 9JU

School code: 2048 Age range: 4 to 11

PAN for 2021: 90 (The PAN for 2020-21 was 60.)

School type: Community

Catchment Area: Waterbeach, Landbeach and Chittering

# William Westley C of E Primary School

Telephone: 01223 832176

Mill Lane, Whittlesford, Cambridgeshire, CB22 4NE

School code: 3032 Age range: 4 to 11 PAN for 2021: 30

School type: Voluntary controlled

Catchment Area: Whittlesford

Oversubscription Criteria: Please see page 113.

### **Willingham Primary School**

Telephone: 01954 283030

Thoday's Close, Willingham, Cambridgeshire, CB24 5LE

School code: 2054 Age range: 4 to 11 PAN for 2021: 60 School type: Community

School type. Community

Catchment Area: Willingham

Oversubscription Criteria: Please see page 113.

# **Alternative formats**

This booklet is available in a variety of languages, large-print and Braille. If you require an alternative version please contact the Admissions Team

Telephone: 0345 045 1370

Email: admissions@cambridgeshire.gov.uk